

PUBLIC HEARING April 28, 2020

To: Honorable Mayor and Members of the City Council

From: Dee Williams-Ridley, City Manager

Submitted by: Lisa Warhuus, Director, Health, Housing & Community Services

Subject: Submission of the 2020-2025 Consolidated Plan, Including the PY20 Annual Action Plan as informed by the Regional Analysis of Impediments to Fair Housing Choice

RECOMMENDATION

Conduct a public hearing on the 2020-2025 Consolidated Plan, including the Program Year (PY) 2020¹ Annual Action Plan (AAP), and upon conclusion, adopt a Resolution:

- 1. Approving proposed funding allocations under the PY20 Community Development Block Grant (CDBG), Emergency Solutions Grant (ESG), and Home Investment Partnerships Program (HOME); and
- 2. Authorizing the execution of resultant agreements and amendments with community agencies for the above-mentioned funds; and
- 3. Allocating approximately 85% of the PY20 HOME funds to the Housing Trust Fund, up to 5% for Community Housing Development Organization (CHDO) operating funds, and 10% for program administration; and
- 4. Authorizing the City Manager to submit the 2020-2025 Consolidated Plan, including the PY20 Annual Action Plan as informed by the Regional Analysis of Impediments to Fair Housing Choice (AI), to the federal Department of Housing and Urban Development (HUD), and addressing any public comments.

SUMMARY

City Council action is needed now to enable timely submission of HUD's required planning documents, the Consolidated Plan and the Annual Action Plan. The City is required to submit a five-year Consolidated Plan, including the first year AAP, to HUD by May 15, 2020 in order to receive its annual allocation of CDBG, ESG and HOME funds. The Consolidated Plan is a planning document that sets Strategic Plan Priority Projects, advancing the City's goals to create affordable housing and housing support services for the City's most vulnerable community members. The AAP contains the first

¹ PY 2020 is the federal program year coinciding with the City's Fiscal Year 2021.

year funding allocations, and the City's plan to implement its housing and community development programs.

This report includes funding recommendations for the PY20 AAP in the amount of \$2,738,258 in CDBG funds, \$234,354 in ESG funds, and \$778,383 in HOME funds, as detailed in Attachment 1, Exhibit A. These are the final allocation amounts provided to the City of Berkeley by the federal Department of Housing and Urban Development (HUD) in February 2020.

The recommendations include \$1,476,057 in CDBG funding for housing services activities and \$453,921 in CDBG funding for public services². They continue the funding levels awarded in last year's community agency funding process. In addition, they include recommendations for \$535,998 in CDBG funding for the community facility program which will be released through a notice of funding availability (NOFA) in FY2021, \$210,101 in ESG funding for homeless outreach and rapid rehousing, and \$690,430 in HOME funding for the Housing Trust Fund.

This report includes authorization for the required submission of the AAP (Attachment 2), which details the City's plans for implementing the CDBG, HOME and ESG programs in FY2021.

FISCAL IMPACTS OF RECOMMENDATION

The recommended actions allocate HUD formula funding for the next fiscal year. Federal funding allocations for FY2021 have been finalized by HUD. The City also receives CDBG program income from activities such as loan repayments. Program income is estimated; the number represented is the number at the time of writing this report. CDBG program income available to use in FY2021 is estimated to be \$255,925.

Staff anticipate having \$222,352 in unexpended CDBG funds from prior years available for allocation, which will give the City a total of \$3,216,536 in CDBG funds to allocate for FY2021. Unexpended prior year funds cannot be used for public services or administration, which are both capped funding categories. These additional funds can be used, however, on housing services, community facility projects and the Housing Trust Fund. If the City receives a revised allocation of CDBG funds from HUD other than \$2,738,258, the adjusted amount will be allocated to the Community Facility Program accordingly.

The City's HOME and ESG entitlement amounts have both been increased modestly from the FY2020 allocation. The City will receive \$778,383 in HOME funds, plus \$20,000 in HOME program income, for a total of \$798,383 in HOME funds available for

 ² CDBG funded public services were adopted for a four-year period (FY20 – FY23) under the Community Agency funding that was adopted by Council on April 23, 2019: <u>https://www.cityofberkeley.info/Clerk/City_Council/2019/04_Apr/Documents/04-</u>
 <u>23 Special Annotated Agenda.aspx</u>

Submission of Consolidated Plan, 2020-2025, Annual Action Plan PY20 and the Regional Analysis of Impediments to Fair Housing

allocation for FY 2020. The City's ESG entitlement for next year is \$234,354. If actual ESG funding differs from the estimate, staff recommend that the City utilize the maximum possible for administration (7.5% of the grant), and allocate \$6,676 to Homeless Management Information System (HMIS) support. Should the ESG allocation from HUD be adjusted from the original allocation, the rapid rehousing project and outreach activities (not to exceed 60% of the allocation) will adjust proportionately with the remaining funds available. Staff recommend that the City utilize up to the maximum possible for administration (10%) and Community Housing Development Organization (CHDO) operations (up to 5%) and place the remainder into the Housing Trust Fund, and applying these same proportions in the event HUD adjusts the allocation.

Proposed expenditures of CDBG, ESG and HOME Funds are detailed in Attachment 1, Exhibit A.

CURRENT SITUATION AND ITS EFFECTS

The recommended actions will ensure City compliance with HUD regulations related to federal funding received by the City. The City is required to submit a five-year Consolidated Plan, including the first year AAP, to HUD by May 15, 2020 in order to receive its annual allocation of CDBG, ESG and HOME funds. The Consolidated Plan is a planning document that sets Strategic Plan Priority Projects, advancing the City's goals to create affordable housing and housing support services for the City's most vulnerable community members. The AAP contains the anticipated first-year funding allocations and the plan to implement housing and community development programs.

Federally-funded programs as described in the Consolidated Plan and AAP are also informed by a required accompanying document, the Regional AI Analysis of Impediments to Fair Housing Choice (AI). Berkeley partnered with Alameda County and other jurisdictions to develop a Regional AI that is available on the City's website.³

Additionally, last year, Housing and Community Services issued a four-year Request for Proposal (RFP) for public services using both federal and non-federal funds. Federal funds allocated by Council to community agencies in response to the RFP are reflected in both the Consolidated Plan and the AAP.

Failure to approve the Consolidated Plan and PY20 AAP, as informed by the Regional AI, for submission to the federal Department of Housing and Urban Development (HUD) by May 15, 2020 could result in delays or loss of this funding.

BACKGROUND

The City of Berkeley is an entitlement jurisdiction which receives HUD funds according to a formula. HUD regulations governing CDBG, ESG and HOME funds require that the City of Berkeley submit a five-year Consolidated Plan including an AAP for each of the

³ The Final Regional Analysis of Impediments to Fair Housing Choice can be found at: <u>https://www.cityofberkeley.info/ContentDisplay.aspx?id=36278</u>

Submission of Consolidated Plan, 2020-2025, Annual Action Plan PY20 and the Regional Analysis of Impediments to Fair Housing

five-years, as well as an AI. The Consolidated Plan examines housing needs and establishes funding priorities in the areas of affordable housing and services for a wide range of low-income populations over the next five-year period. The Annual Action Plans are submitted on an annual basis and detail specific activities the City will take to address the goals outlined in the Consolidated Plan.

The PY20 AAP, covering the period July 1, 2020 through June 30, 2021, describes the City's strategy for developing and maintaining a viable urban community through the provision of decent housing and a suitable living environment, while expanding economic, health and educational opportunities principally for households with incomes at or below 80% of Area Median Income. The PY20 AAP is based on goals contained in the City's Five Year (2020 – 2025) Consolidated Plan⁴ (Attachment 2). HUD requires the involvement of the public in the creation of the Consolidated Plan and each of the five AAP under the Consolidated Plan period. Berkeley's public participation process began on November 7, 2019 with a public hearing convened by the Housing Advisory Commission (HAC), and culminates in the April 28, 2020 public hearing.

At its February 6, 2020 meeting, the Housing Advisory Commission voted unanimously to recommend that City Council adopt the Draft 2020-2025 Consolidated Plan, including the first year Annual Action Plan (as outlined below and in Attachment 1, Exhibit A) and Final Regional AI (M/S/C: Sharenko/Wright. Ayes: Johnson, Lord, Mendonca, Sargent, Sharenko, Simon-Weisberg, Wolfe, and Wright. Noes: None. Abstain: None. Absent: Owens (unapproved)).

The proposed PY20 (FY2021) AAP includes the following estimated funding sources and proposed activities:

PY20 AAP - Community Development Block Grant (CDBG)

The City's CDBG entitlement for FY2021 is expected to be \$2,738,258. CDBG funds are proposed to be used for Public Services, Housing Services and Community Facilities Improvements. Of the funds available, the City will allocate an estimated \$597,652, a capped amount at 20%, to Planning and Administration, \$453,921, also a capped amount at no more than17% to public services, \$1,476,057 to Housing Services and \$688,906 to Community Facility Improvements.

Detailed CDBG proposed allocations are summarized in Attachment 1, Exhibit A.

PY20 AAP - Emergency Solutions Grant (ESG)

ESG funds can be used for homeless emergency shelter renovations, operations and services, homeless street outreach, the operation and development of a Homeless Management Information System, rapid re-housing, homeless prevention, and administration. The City's ESG entitlement allocation for FY2021 is \$234,354 and should Council approve this recommendation the majority of the ESG funds will be used

⁴ The Consolidated Plan can be found at: <u>http://www.ci.berkeley.ca.us/ContentDisplay.aspx?id=12160</u>

to continue to fund rapid re-housing and outreach activities (outreach is capped at 60% of entitlement award). The City of Berkeley's Coordinated Entry System (CES) provider will administer the rapid rehousing program to households who are prioritized by the CES' screening and intake process.

ESG funds in the amount of \$6,676 will continue to support the County-wide Homeless Management Information System, known as InHouse, and 7.5% of the overall allocation will be allocated to the Health, Housing & Community Services Department to administer the funds (see Attachment 1, Exhibit A).

PY20 AAP - Home Investment Partnership Program (HOME)

HUD will allocate \$778,383 in HOME funds to the City of Berkeley for PY20. Projected program income of \$20,000 is estimated for PY20. Of the funds available, approximately 85% is recommended for the Housing Trust Fund, up to 5% for CHDO operating and 10% for program administration (Attachment 1, Exhibit A).

Regional Analysis of Impediments to Fair Housing Choice (AI)

Under the National Affordable Housing Act, localities which are eligible to receive federal funding from housing and community development programs administered by HUD are required to prepare an AI concurrently with the Consolidated Plan for the period covered under the Consolidated Plan.

The AI is a planning document regarding fair housing and is crafted with public participation. The purpose of the AI is to gather data and community feedback, identify specific impediments or barriers to fair housing within the jurisdiction, and then devise viable solutions, or actions to take against identified impediments.

For the AI that inform Berkeley's 2020 – 2025 Consolidated Plan, Berkeley partnered with the County of Alameda and the cities of Alameda, Albany, Dublin, Emeryville, Fremont, Hayward, Livermore, Newark, Oakland, Piedmont, Pleasanton, San Leandro, and Union City along with the Housing Authorities for the Cities of Alameda, Berkeley, Livermore, Oakland and Alameda County to form a working group to develop a Regional AI. The working group hired Michael Baker International (MBI) to support the completion of the Regional AI.

Public participation for the Regional AI started in July of 2019 and included local stakeholder focus groups, three community engagement public meetings, a press release, an online survey, and a public hearing at the November 7th, 2019 HAC meeting. Public input on the Regional AI also culminates at the April 28, 2020 public hearing and will be reflected in the Consolidated Plan documentation.

ENVIRONMENTAL SUSTAINABILITY

Projects funded with CDBG, ESG and HOME are required to follow state and local regulations, including those related to green building and energy. CDBG funding for

community facility projects place a priority on projects that promote energy efficiency and improve accessibility.

RATIONALE FOR RECOMMENDATION

Submission of the 2020-2025 Consolidated Plan and PY20 AAP, as informed by the Regional AI, is required to continue to receive CDBG, ESG and HOME funds.

Community Development Block Grant (CDBG) Allocations

Staff recommends that Council approve the HUD allocations for PY20. Last year, Council made recommendations for four-year (FY20-FY23) funding for community agencies funded by CDBG funds, under the Housing and Community Services RFP. PY20 will be the second year of the four year period so barring any unforeseen reductions in the City's CDBG allocation, funding to community agencies will continue at FY20 (PY19) levels.

Emergency Solutions Grant (ESG) Allocations

Staff continue to propose allocating the vast majority of the PY20 ESG funds to the City's Coordinated Entry System (CES) operated by Bay Area Community Services (BACS) to support the rapid rehousing placement of, and outreach to, literally homeless people in Berkeley.

HOME Allocations

Staff proposes to use the maximum amount of HOME funds for program administration, maintain Community Housing Development Organization (CHDO) operating support at the FY20 (PY19) funded amount, and place the remainder in the City's Housing Trust Fund.

ALTERNATIVE ACTIONS CONSIDERED

The 2020-2025 Consolidated Plan, PY20 AAP and Regional AI all include public and Housing Advisory Commission input and comments. Comments are considered throughout the processes and are reflected in the respective reports. No other alternative actions are currently being considered.

Failure to approve the 2020-2025 Consolidated Plan, PY20 AAP, and Regional AI for submission to HUD by May 15, 2020 could result in delays or loss of this funding.

CONTACT PERSON

Rhianna Babka, Community Service Specialist III, Health, Housing and Community Services, (510) 981-5410.

Attachments:

1: Resolution

Exhibit A: CDBG/HOME/ESG PY20 (FY2021) Allocations Spreadsheet

Page 7 of 227

Submission of Consolidated Plan, 2020-2025, Annual Action Plan PY20 and the Regional Analysis of Impediments to Fair Housing

2: City of Berkeley 2020-2025 Consolidated Plan including the PY20 Annual Action Plan

- 3: Final Regional Analysis of Impediments to Fair Housing⁵
 - Parts attached include:
 - Table of Contents;
 - Executive Summary; and
 - Appendix 1: Summary of Goals and Activities by Jurisdiction
- 4: Public Hearing Notice

⁵ Due to the length and large size of the document, only the parts listed are included in this Council report. The complete and Final Regional Analysis of Impediments to Fair Housing Choice can be found at: <u>https://www.cityofberkeley.info/ContentDisplay.aspx?id=36278</u>

RESOLUTION NO. ##,###-N.S.

SUBMISSION OF THE 2020-2025 CONSOLIDATED PLAN AND THE PY20 ANNUAL ACTION PLAN, INCLUDING ALLOCATIONS OF FEDERAL COMMUNITY DEVELOPMENT BLOCK GRANT (CDBG), EMERGENCY SOLUTIONS GRANT (ESG), AND HOME INVESTMENT PARTNERSHIP GRANT (HOME) FUNDS AS INFORMED BY THE REGIONAL ANALYSIS OF IMPEDIMENTS TO FAIR HOUSING

WHEREAS, the submission of the 2020-2025 Consolidated Plan, including the PY20 Annual Action Plan and as informed by the Regional AI, is a requirement the City must meet in order to receive its allocation of CDBG, ESG and HOME funds, available for the period July 1, 2020 through June 30, 2021; and

WHEREAS, on April 28, 2020, the Housing Advisory Commission (HAC) and City Manager made funding recommendations to City Council on the Community Development Block Grant (CDBG), Emergency Solutions Grant (ESG), and HOME Programs as contained in Exhibit A attached to this resolution; and

WHEREAS, the City will continue to 1) utilize the full allowable (10%) portion of the HOME funds for program administration; 2) up to 5% for CHDO operating support and 3) allocate the remainder of the HOME entitlement allocation and any program income into the Housing Trust Fund; and

WHEREAS, the City has established the following ERMA budget codes CDBG: 128 - various, ESG: 311 - various, HOME: 310 - various.

NOW THEREFORE, BE IT RESOLVED by the Council of the City of Berkeley that the City Manager is authorized to:

- Execute any resultant agreements and amendments for agencies receiving funding under the CDBG, ESG, or HOME Program in accordance with the proposal approved hereunder. If the federal government does not allocate sufficient funds to cover the allocations attached to this resolution in this year or subsequent years, the City may either terminate the resultant agreements with agencies without any liability occurring to the City. A record copy of said contracts and any amendments are on file in the Office of the City Clerk; and
- Carry over any ESG unspent funds from PY18 (FY19) and PY19 (FY20) into PY20 (FY2021) and allocate those funds to the CES for ESG eligible activities. These funds will be included in the First Amendment to the FY2021 Annual Appropriations Ordinance; and
- 3. Allocate 20% of the PY20 (FY2021) CDBG funds to the Planning and Administration, up to 17.83% for public services, and the remaining to be distributed to Housing Services and Community Facility Improvements as outlined in Exhibit A with the Public Facility Improvements being a flexible line item should the HUD allocation differ than the amount currently allocated; and

- 4. Allocate the allowable 10% of PY20 (FY2021) HOME funds for program administration, up to the allowable 5% for CHDO operating support, and allocate the remainder to the Housing Trust Fund; and
- 5. Allocate the allowable 7.5% of the PY19 ESG to Administration, \$6,676 to the HMIS system and the remaining amount to Rapid Rehousing, and outreach (not to exceed 60% of PY20 ESG entitlement).
- 6. Finalize the 2020-2025 Consolidated Plan, including the PY20 Annual Action Plan, and the Regional Analysis of Impediments, including responses to public comments received until May 1, 2020, adding required HUD application forms and certifications, and including other HUD required information, submit it to the federal Department of Housing and Urban Development (HUD), and execute all documents necessary to receive the City's entitlement grants under the CDBG, ESG and HOME Programs.

BE IT FURTHER RESOLVED that the City manager is authorized to execute or amend contracts with agencies receiving funding under the CDBG, ESG or HOME Program in accordance with the proposals approved hereunder. A record copy of said contracts and any amendments are on file in the Office of the City Clerk.

BE IT FURTHER RESOLVED that the City Manager is authorized to use the following invoicing/reporting system in contract administration, but maintains the discretion of requiring more frequent invoices and reports from new grantees or in contracts deemed to require closer scrutiny, and also maintains the discretion to terminate contracts based on a factors outlined in the contract boilerplate, including, but not limited to, the contractor's failure to fulfill obligations:

Fiscal Reports:

All agencies, regardless of funding level, are required to submit quarterly statements of expense and quarterly requests for advance payment. The final statement of expense for each fiscal year must be accompanied by a copy of the agency's General Ledger and a Statement of Revenues and Expenditures for each program.

Program Reports:

- <u>Agencies funded with non-federal funding</u>: End-of-year narrative summary of accomplishments for the following types of programs, due by July 31: 1) Drop-In Services only with no intensive case management attached, 2) Meal Programs, and 3) Recreation Services.
- All other agencies with non-federal funding: Two program reports, due by January 31 and July 31;
- Agencies with federal funding (any amount): Four program reports due by October 31, January 31, April 30, and July 31.

BE IT FURTHER RESOLVED that the City Manager is authorized to refuse to execute a contract with any agency that has not provided required contract exhibits and documentation within 90 days of award of funding.

BE IT FURTHER RESOLVED that the City Manager is authorized to recapture any unspent CDBG funds awarded to an agency for a community facility improvement contract, if the funds are not spent by June 30, 2021.

Exhibits

A: PY20 (FY2021) CDBG/ESG/HOME Allocation Recommendations

Community Development Block Grant (CDBG) PY2020 (FY2021) Allocations

REVENUES		Awarded FY20		Aw	Awarded FY21	
	CDBG Award	\$	2,667,120	\$	2,738,258	
	Program Income	\$	250,531	\$	255,925	
	Earlier Unused Funds	\$	788,029	\$	222,352	
	SUBTOTAL CDBG	\$	3,705,680	\$	3,216,536	
	GF Funding Available	\$	232,229	\$	232,229	
EXPENDITURES - By Category		All	ocated FY20	All	ocated FY21	
	L Housing Sorvices	¢	1 476 057	¢	1 476 057	

I. Housing Services	\$ 1,476,057	\$ 1,476,057
II. Public Services (17.83%)	\$ 453,921	\$ 453,921
III. Public Facility Improvements	\$ 1,202,278	\$ 688,906
IV. Planning & Administration (20%)	\$ 573,424	\$ 597,652
Total CDBG Funds Allocated/Requested	\$ 3,705,680	\$ 3,216,536

CDBG Project Details

I. C	DBG - HOUSING SERVICES PROJECTS CDBG	All	ocated FY20	AI	located FY21
1	Center for Independent Living: Residential Access Project for Disabled	\$	159,660	\$	159,660
2	Habitat for Humanity East Bay - Housing Rehabilitation Grant Program	\$	250,000	\$	250,000
3	COB HHCSD: Loan Services	\$	70,008	\$	70,008
4	COB HHCSD: Senior and Disabled Rehab Program	\$	358,048	\$	358,048
	Rehab Loans	\$	150,000	\$	150,000
5	COB HHCSD: Affordable Housing Development and Rehab	\$	488,341	\$	488,341
	SUBTOTAL Housing Projects CDBG	\$	1,476,057	\$	1,476,057
	General Fund				
6	Bay Area Community Land Trust (GF)	\$	5,200	\$	5,200

II. PI	II. PUBLIC SERVICES PROJECTS Allocated FY20		cated FY20	Allocated FY21	
	CDBG				
7	Homeless Services (Berkeley Food & Housing Project)*	\$	170,502	\$	170,502
8	Homeless Services (Bay Area Community Services)*	\$	248,419	\$	248,419
9	EDEN Housing: Fair Housing Services	\$	35,000	\$	35,000
	Total CDBG Public Services	\$	453,921	\$	453,921
	CDBG Public Services Cap	\$	520,217	\$	533,863
	* These projects are for CDBG budgeting, but are reviewed by other Commissions whose funding recommendation is reflected here.				
	General Fund				
10	The Bread Project: Culinary Job Readiness Training	\$	57,850	\$	57,850
11	Inter-City Services: Employment, Education and Training	\$	101,351	\$	101,351
12	Rising Sun Energy Center: Green Energy Training Services	\$	67,828	\$	67,828
	Subtotal GF Public Services:	\$	227,029	\$	227,029

III. CDBG - PUBLIC/COMMUNITY FACILITIES IMPROVEMENTS: Allocations or recommended funding is one-time only.

		Alle	ocated FY20	Allo	cated FY21
13	Public Facilities FY2020	\$	1,049,370	\$	535,998
14	COB HHCSD: Public Facilities Improvements	\$	152,908	\$	152,908
	Subtotal Public Facilities Improvements:	\$	1,202,278	\$	688,906

IV. CDBG - PLANNING AND ADMINISTRATION**	Allocat	ted FY20	Allocat	ted FY21
15 COB HHCSD: CDBG Planning & Administration	\$	573,424	\$	597,652
CDBG Planning & Administration TOTAL **Set-aside. Planning and Administration is a capped category of CDBG funding. The City of Berkeley City Manager and Housing & Community Services Departments will utilize the maximum amount of funding available under this category.	\$	573,424	\$	597,652

HOME Investment Partnership Program (HOME) Allocations

REVENUES		A	warded FY20	F	Awarded FY21
HOME Aw	vard	\$	737,273	\$	778,383
Program Income (projec	ted)	\$	20,000	\$	20,000
SUBTOTAL HOME Funds Availa	ble	\$	757,273	\$	798,383

EXPENDITURES	Allocated FY20		Allocated FY21	
Administration (10%)	\$	75,727	\$	79,838
CHDO Operating Funds (5%)	\$	28,115	\$	28,115
Available for HTF Projects	\$	653,431	\$	690,430
Total	\$	757,273	\$	798,383

Emergency Solutions Grant (ESG) Allocation SUMMARY

REVENUES		Awarde	ed FY20	Aw	arded FY21
	ESG Award	\$	227,398	\$	234,354

EXPENDITURES		AI	Amended location FY20	Alle	ocated FY21
	Rapid Rehousing*	\$	67,228	\$	69,489
	Emergency Shelter and Street Outreach*	\$	136,439	\$	140,612
	Homeless Management Information System	\$	6,676	\$	6,676
	Administration (7.5%)	\$	17,055	\$	17,577
	Total	\$	227,398	\$	234,354

* Funding will be allocated to the Coordinated Entry System to carry out the program.

CITY OF BERKELEY

CONSOLIDATED PLAN FOR HOUSING AND COMMUNITY DEVELOPMENT 2020-2025

and Annual Action Plan for Program Year 2020

for the U.S. Department of Housing and Urban Development San Francisco Field Office of Community Planning and Development

MAY 2020

BERKELEY

OMB Control No: 2506-0117 (exp. 06/30/2018)

Table of Contents

Executive Summary	5
ES-05 Executive Summary - 24 CFR 91.200(c), 91.220(b)	5
The Process	9
PR-05 Lead & Responsible Agencies 24 CFR 91.200(b)	9
PR-10 Consultation - 91.100, 91.200(b), 91.215(l)	
PR-15 Citizen Participation	
Needs Assessment	
NA-05 Overview	22
NA-10 Housing Needs Assessment - 24 CFR 91.205 (a,b,c)	23
NA-15 Disproportionately Greater Need: Housing Problems – 91.205 (b)(2)	
NA-20 Disproportionately Greater Need: Severe Housing Problems – 91.205 (b)(2)	
NA-25 Disproportionately Greater Need: Housing Cost Burdens – 91.205 (b)(2)	
NA-30 Disproportionately Greater Need: Discussion – 91.205(b)(2)	
NA-35 Public Housing – 91.205(b)	
NA-40 Homeless Needs Assessment – 91.205(c)	53
NA-45 Non-Homeless Special Needs Assessment - 91.205 (b,d)	
NA-50 Non-Housing Community Development Needs – 91.215 (f)	61
Housing Market Analysis	63
MA-05 Overview	63
MA-10 Number of Housing Units – 91.210(a)&(b)(2)	64
MA-15 Housing Market Analysis: Cost of Housing - 91.210(a)	
MA-20 Housing Market Analysis: Condition of Housing – 91.210(a)	
MA-25 Public and Assisted Housing – 91.210(b)	
MA-30 Homeless Facilities and Services – 91.210(c)	
MA-35 Special Needs Facilities and Services – 91.210(d)	

Page 15 of 227

MA-40 Barriers to Affordable Housing – 91.210(e)	
MA-45 Non-Housing Community Development Assets – 91.215 (f)	
MA-50 Needs and Market Analysis Discussion	
Strategic Plan	
SP-05 Overview	
SP-10 Geographic Priorities – 91.215 (a)(1)	
SP-25 Priority Needs - 91.215(a)(2)	
SP-30 Influence of Market Conditions – 91.215 (b)	
SP-50 Public Housing Accessibility and Involvement – 91.215(c)	
SP-55 Barriers to affordable housing – 91.215(h)	
SP-60 Homelessness Strategy – 91.215(d)	
SP-65 Lead based paint Hazards – 91.215(i)	
SP-70 Anti-Poverty Strategy – 91.215(j)	
SP-80 Monitoring – 91.230	
Expected Resources	
AP-15 Expected Resources – 91.220(c)(1,2)	
Annual Goals and Objectives	
Projects	
AP-35 Projects – 91.220(d)	
AP-38 Project Summary	
AP-50 Geographic Distribution – 91.220(f)	
Affordable Housing	
AP-55 Affordable Housing – 91.220(g)	
AP-60 Public Housing – 91.220(h)	
AP-65 Homeless and Other Special Needs Activities – 91.220(i)	
AP-75 Barriers to affordable housing – 91.220(j)	

AP-85 Other Actions – 91.220(k)	
Program Specific Requirements	161

Executive Summary

ES-05 Executive Summary - 24 CFR 91.200(c), 91.220(b)

1. Introduction

Eligible state and local governments receive annual block grants for community development and affordable housing from the U.S. Department of Housing and Urban Development (HUD). These grants include the Community Development Block Grant (CDBG), the HOME Investment Partnerships Program (HOME), and the Emergency Solutions Grant (ESG). For each program, HUD regulations allow for a broad range of eligible activities. The state or local governments determine which of the eligible activities will best serve the needs of their community. In order to determine the most pressing needs and develop effective, place-based market-driven strategies to meet those needs, HUD requires grantees to develop a Consolidated Plan (Plan).

This Plan by the City of Berkeley lays out the City's overall investment strategies for the City's use of federal entitlement grant funds for affordable housing, homelessness, addressing poverty, and community development from July 1, 2020, through June 30, 2025. For each year of the Consolidated Plan, the City must also produce an Annual Action Plan. The First- Year Annual Action Plan for the period July 1, 2020 through June 30, 2021 is attached to this Consolidated Plan. Please note that throughout the Consolidated Plan and Annual Action Plan, the terms "fiscal year" and "program year" are both used. The period from July 1, 2020 through June 30, 2021 is the City's fiscal year (FY) 2021 and HUD's program year (PY) 2020.

The Plan was prepared in accordance with HUD's Office of Community and Planning Development (CPD) eCon Planning Suite which was introduced in 2012. Since that time, HUD requires grantees submit their Consolidated Plan and First-Year Annual Action Plan using the Consolidated Plan template through the Integrated Disbursement and Information System (IDIS), their nationwide database. Most of the data tables in the Plan are populated with default data from the U.S. Census Bureau, specifically 2011-2015 American Community Survey (ACS) and Comprehensive Housing Affordability Strategy (CHAS) data. Other sources of data are noted throughout the Plan.

The Plan is divided into six sections:

- Executive Summary
- The Process
- Needs Assessment
- Market Analysis
- Strategic Plan
- First-Year Action Plan

2. Summary of the objectives and outcomes identified in the Plan Needs Assessment Overview

The City of Berkeley has set an ambitious array of goals for the use of its federal entitlement grant resources. The priority needs of the City are affordable housing, non-housing community development, and homelessness. The City has three goals to address those priority needs:

- Increase affordable housing supply and quality;
- Improve public facilities and public services; and
- Provide homeless services including prevention, emergency shelter, outreach and rapid rehousing.

The City of Berkeley has long placed a high priority on affordable housing and community services because they reflect important community values. The City is committed to maintaining high-quality programs for those in need but faces challenges due to insufficient resources to meet those needs. The City of Berkeley has been able to backfill some of the ongoing reductions in federal funding for affordable housing and critical community services. Local investments, however, do not begin to meet the dire need for more affordable housing and a more robust social safety need to prevent and end homelessness. At the same time, the ESG, HOME, and CDBG programs come with considerable administrative requirements, all of which impact the City's ability to address all the many needs identified.

3. Evaluation of past performance

The City tracks single family and multi-family housing rehabilitation and development efforts. Outcomes for all federally funded community agency programs are also tracked and prior outcomes are used to inform funding decisions. The City also uses countywide Homeless Count and program outcome data to inform its goals on homelessness.

4. Summary of citizen participation process and consultation process

A public hearing in front of the Housing Advisory Commission was held on November 7, 2019 on the Draft *Regional Analysis of Impediments*. This public hearing was noticed in the *Berkeley Voice* on October 25, 2019.

Specific outreach regarding the Draft *Regional Analysis of Impediments* public hearing was accomplished via mailings to interested parties, which include individuals, the Alameda County Homeless Continuum of Care, community agencies serving low income people, and postings at public buildings such as recreation centers, senior centers, libraries and other government buildings. The draft report was also posted on the City's website and made available at the Department office and the Main Library.

An additional public hearing on community needs was held on November 7, 2019 in front of the Housing Advisory Commission specifically to inform the Consolidated Plan. The November 7, 2019 public hearing on community needs was noticed in the *Berkeley Voice* on November 1, 2019.

Draft copies of the Plan were presented to the Housing Advisory Commission on January 9, and February 6, 2020. A public comment period was opened on March 27, 2020 and concluded on May 1st, 2020 after the public hearing at the April 28, 2020 City Council meeting. An announcement regarding the public hearing and public comment period were published in the Berkeley Voice on March 27, 2020. The announcement stated where to locate the publically available Plan, the dates of the public comment period, and a summary of key elements of the Plan. The announcement also included information in Spanish and Chinese languages regarding how to obtain information about the Plan.

Additional outreach was accomplished via mailings to interested parties, which include individuals, the Alameda County Homeless Continuum of Care, community agencies serving low income people, and postings at public buildings such as recreation centers, senior centers, libraries and other government buildings. The draft Plan was also posted on the City's website and made available at the Department office and the Main Library.

In addition, a public hearing on the Plan was held on April 28, 2020 before the Berkeley City Council. A notice regarding the public hearing was published in the Berkeley Voice on March 27, 2020.

5. Summary of public comments

Two public hearings were held on November 7, 2019 before the Housing Advisory Commission. One to review the Draft *Regional Analysis of Impediments*, and the second on the PY18 CAPER and hear from the community on community needs. An additional public hearing on the Plan was held on April 28, 2020 before the Berkeley City Council. Additional outreach for the three public hearings was sent via the distribution lists and noticing methods mentioned above.

Three members of the public were present, and one spoke, at the November 7, 2019 public hearing on the Draft Analysis of Impediments. Comments from the public and commissioners included dedicating additional City staff resources to monitor and enforce Berkeley's ordinance regarding source of income discrimination and to administer the City's fair housing efforts, consider supporting countywide or state efforts to develop and implement just cause eviction regulations, vacancy rates for new housing developments, and community input on development plans in Berkeley's R/ECAPs. During the Draft *Regional Analysis of Impediments* public comment period of October 28, 2019 through December 12, 2019 no written comments were received by the City of Berkeley.

Four members of the public were present, and none spoke, at the November 7, 2019 public hearing on community needs. Comments from the commissioners included dedicating additional City staff resources to monitor and enforce Berkeley's ordinance regarding source of income discrimination and to administer the City's fair housing efforts.

Consolidated Plan

Page 20 of 227

During the Housing Advisory Commission meetings on January 9, and February 6, 2020 no members of the public commented on the Plan. Comments from commissioners during these two meetings included the chosen paper of publication for the public hearings, possible Council considerations for ordinances that may impact affordable housing units, protections should be put into place, homeless being expensive and additional non-HUD funded strategies may have more success locally, current affordable housing fees and requirements do not support the demand for affordable housing, ensure outreach to the South West Berkeley community.

TBD members of the public spoke at the April 28, 2020 public hearing on TBD. During the Plan's public comment period of March 27, 2020 through May 1, 2020, TBD written comments were received and included ideas on TBD.

6. Summary of comments or views not accepted and the reasons for not accepting them

All comments were accepted. Additional resources could enhance City-administered programs as noted in the summary of public comments above. It would take additional federal or location funding, however, which are currently not available.

7. Summary

TBD

The Process

PR-05 Lead & Responsible Agencies 24 CFR 91.200(b)

1. Describe agency/entity responsible for preparing the Consolidated Plan and those responsible for administration of each grant program and funding source

The following are the agencies/entities responsible for preparing the Consolidated Plan and those responsible for administration of each grant program and funding source.

Agency Role	Name	Department/Agency
CDBG Administrator	BERKELEY	Health, Housing and Community Services Department
HOME Administrator	BERKELEY	Health, Housing and Community Services Department
ESG Administrator	BERKELEY	Health, Housing and Community Services Department

Table 1 – Responsible Agencies

Narrative

The Health, Housing and Community Services (HHCS) Department is the lead agency for overseeing the development of the plan. The Housing and Community Services Division coordinates the City's funding allocation process and monitoring for community based organizations, administration of the Housing Trust Fund, and operation of other housing and community services programs such as the Shelter Plus Care Program, and Senior and Disabled Home Rehabilitation Loan Program. The Department also includes the Environmental Health, Mental Health, Public Health, and Aging Services divisions, all of which provide direct services to the community.

Consolidated Plan Public Contact Information

Kristen Lee, Manager, Housing and Community Services Division City of Berkeley Health, Housing and Community Services Department 2180 Milvia Street, 2nd Floor Berkeley, CA 94704 Phone: (510) 981-5427 Email: <u>KSLee@cityofberkeley.info</u>

Rhianna Babka, Community Service Specialist III, Housing and Community Services Division City of Berkeley Health, Housing and Community Services Department 2180 Milvia Street, 2nd Floor Berkeley, CA 94704 Phone: (510) 981-5410 Email: <u>RBabka@cityofberkeley.info</u>

PR-10 Consultation - 91.100, 91.200(b), 91.215(l)

1. Introduction

The consolidated planning process requires jurisdictions to reach out to and consult with other public and private agencies when developing the plan. The Plan includes a summary of the consultation process and information on agencies that participated in the process.

Provide a concise summary of the jurisdiction's activities to enhance coordination between public and assisted housing providers and private and governmental health, mental health and service agencies (91.215(I)).

The City of Berkeley coordinates housing and community services activities provided by the HHCS department through regular senior staff meetings and other specific coordination meetings. City staff also participates in the implementation of EveryOne Home, the countywide plan to end homelessness. EveryOne Home, which is also the name of the agency – a private non-profit entity, coordinates Alameda County's Continuum of Care. City of Berkeley staff will continue to participate in the EveryOne Home's Leadership Board, which includes most public funders of housing and homeless services in the county, as well as leadership from key community based organizations. Leadership Board membership helps to coordinate efforts across the county. Staff also participates in other committees composed of other funders (such as Alameda County Behavioral Health Care Services and the Social Services Agency) as well as many community based organizations. Recent countywide collaboration efforts include the implementation of Alameda County's Coordinated Entry System and Whole Person Care Project, the adoption of countywide homeless program outcomes that align with HUD's System Performance Measures, the 2019 homeless survey and count, and the ongoing implementation of Home Stretch, the centralized process that matches prioritized chronically homeless individuals to permanent supportive housing opportunities.

Describe coordination with the Continuum of Care and efforts to address the needs of homeless persons (particularly chronically homeless individuals and families, families with children, veterans, and unaccompanied youth) and persons at risk of homelessness

The City of Berkeley, in coordination with the City of Oakland, Alameda County Housing and Community Services Department, and EveryOne Home, participates in Alameda Countywide Continuum of Care OC) efforts. City of Berkeley staff participate in many COC subcommittees, including the Continuum of Care Committee and Systems Coordination Committee. These Committees meet monthly and are responsible for the ongoing design and implementation of Alameda County's Coordinated Entry System, including the establishment of regional Housing Resource Centers (HRCs), a standardized assessment tool, the Alameda County Housing Crisis Response System Manual, and the permanent supportive housing (PSH) matching process called HomeStretch. The HRCs utilize the standardized assessment tool to determine which resources to offer unhoused residents including housing navigation services, rapid

Consolidated Plan

rehousing financial assistance, shelter and transitional housing, and, for the chronically homeless, permanent supportive housing.

Describe consultation with the Continuum(s) of Care that serves the jurisdiction's area in determining how to allocate ESG funds, develop performance standards and evaluate outcomes, and develop funding, policies and procedures for the administration of HMIS

City staff will continue to participate in the implementation of EveryOne Home, the countywide plan to end homelessness. EveryOne Home, the agency, spearheads Alameda County's Continuum of Care. Staff will continue to participate in the initiative's Leadership Board, which includes most public funders of housing and homeless services in the county, as well as leadership from key community based organizations. Leadership Board membership helps coordinate efforts across the county. Specific activities will include:

- Membership in the Leadership Board, which guides the organization's activities;
- Continued participation in reviewing county-wide outcomes; and
- Involvement in the committee charged with oversight of research, evaluation, and compliance with HUD requirements for the Continuum of Care.

City of Berkeley staff also participate in the HMIS Oversight and Result Based Accounting Committees. These committees established new system performance measures (SPM) based on HUD priorities. These SPMs have been incorporated in City of Berkeley contracts that govern Berkeley funding homeless services.

2. Describe Agencies, groups, organizations and others who participated in the process and describe the jurisdictions consultations with housing, social service agencies and other entities

1	Agency/Group/Organization	City of Berkeley Housing Advisory Commission
	Agency/Group/Organization Type	Other government - Local
	What section of the Plan was addressed by Consultation?	Housing Need Assessment Homelessness Strategy Homeless Needs - Chronically homeless Homeless Needs - Families with children Homelessness Needs - Veterans Homelessness Needs - Unaccompanied youth Non-Homeless Special Needs Market Analysis Anti-poverty Strategy
	How was the Agency/Group/Organization consulted and what are the anticipated outcomes of the consultation or areas for improved coordination?	Draft copies of the plan were presented to the Housing Advisory Commission (HAC) at their January and February 2020 meetings for comments.
3	Agency/Group/Organization	Homeless Commission
	Agency/Group/Organization Type	Other government - Local
	What section of the Plan was addressed by Consultation?	Homelessness Strategy Homeless Needs - Chronically homeless Homeless Needs - Families with children Homelessness Needs - Veterans Homelessness Needs - Unaccompanied youth
	How was the Agency/Group/Organization consulted and what are the anticipated outcomes of the consultation or areas for improved coordination?	The Homeless Commission provides their expertise and recommendations for funding for community agencies including the portion of CDBG public services funding that supports the homeless population.

Table 2 – Agencies, groups, organizations who participated

Identify any Agency Types not consulted and provide rationale for not consulting

No Agency Types were knowingly excluded.

Page 25 of 227

Name of Plan	Lead Organization	How do the goals of your Strategic Plan overlap with the goals of each plan?
EveryOne	EveryOne Home	The EveryOne Home Strategic Update Report, the countywide
Home Plan	(Alameda County's	plan to end homelessness, was adopted by the City in 2019.
	Continuum of Care)	Berkeley's activities to end homelessness, including those
		supported by federal monies as articulated in this plan, align
		with the EveryOne Home Plan.
Housing	City of Berkeley	The Housing Element addresses housing production and
Element		preservation in the City of Berkeley and includes issues related
2015-2023		to affordable housing that overlap with this report's goal to
		increase affordable housing supply and quality.
Health	Health, Housing,	The goal of the <u>Health Status Report</u> is to provide a picture of
Status	and Community	the health status of people living in Berkeley. The report helps
Report of	Services; Public	define goals and objectives for improving Berkeley's healthy by
2018	Health Division	reducing and eliminating health inequities in Berkeley, which
		includes assessing and addressing the social determinants of
		health. The Health Status Report highlights overlapping health
		and housing needs for low-income individuals that are
		addressed in the Consolidated Plan.
2020 Vision	Collaboration	Berkeley's 2020 Vision: Equity in Education is a collective impact
	between various	initiative that strives to eliminate racial disparities in academic
	local agencies	achievement in Berkeley's public schools. This citywide
		partnerships seeks to close Berkeley's educational "opportunity
		gap" through a shared community commitment to this goal:
		that all young people in Berkeley grow up with equitable
		opportunities to achieve high outcomes and realize their full
		potential. Four core institutional partners oversee Berkeley's
		2020 Vision: the <u>City of Berkeley</u> , <u>BUSD</u> , <u>Berkeley City College</u>
		(BCC), and the University of California at Berkeley (UC Berkeley).
		Public agency, education, nonprofit, and other partners lend
		content expertise, shape the direction of this initiative, and
		represent the students and families they serve. This is consistent
		with goals of reducing inequities and increasing economic
		opportunities for Berkeley residents. The Consolidated Plan
		works toward these shared goals by supporting housing and
		public services for low-income residents.

Other local/regional/state/federal planning efforts considered when preparing the Plan

Name of Plan	Lead Organization	How do the goals of your Strategic Plan overlap with the goals of each plan?
Age-	Health, Housing,	This report focuses on the aging population in Berkeley and the
Friendly	and Community	fact that the vast majority of older adults want to age in their
Berkeley	Services; Aging	homes and local Berkeley community. The Age-Friendly Berkeley
Action Plan	Division	initiative helps prepare Berkeley for its rapidly aging population
		by gathering input from the community and pulling together
		public and private leaders, resources, ideas, and strategies to
		address the issues raised. Age-Friendly Berkeley is a collective
		effort whose goal is to ensure that all Berkeley residents are
		connected, healthy, and engaged in their environments. The
		Consolidated Plan speaks directly to affordable housing goals
		that support low-income persons, specifically including seniors
		and persons with disabilities.

Table 3 – Other local / regional / federal planning efforts

Describe cooperation and coordination with other public entities, including the State and any adjacent units of general local government, in the implementation of the Consolidated Plan (91.215(I))

EveryOne Home, described above under the Continuum of Care question, is an important venue for coordination with other units of local government in Alameda County on the issue of homelessness. Most affordable housing developments in Berkeley receive other public funding, most typically Low Income Housing Tax Credits, but also other County and State programs, such as No Place Like Home funding for affordable housing for mentally disabled residents. The Housing & Community Services Division works with both the City's Mental Health Division and the Alameda County Health Care Services Agency to take advantage of No Place Like Home funding to support the creation of additional permanently affordable units for unhoused residents on the Home Stretch list.

Narrative (optional):

N/A.

PR-15 Citizen Participation

1. Summary of citizen participation process/Efforts made to broaden citizen participation Summarize citizen participation process and how it impacted goal-setting

This plan was developed with citizen participation consistent with the City's adopted <u>Citizen Participation Plan</u> (available at: <u>https://www.cityofberkeley.info/uploadedFiles/Housing/Level 3 - General/CitizenParticipationPlan 5 12 2012_FINAL.pdf</u>).

Two public hearings were held on November 7, 2019 before the Housing Advisory Commission to receive input from Berkeley residents on 1) the Draft *Regional Analysis of Impediments* to Fair Housing Choice, and 2) Berkeley's housing and community development needs.

The public hearing on the *Regional Analysis of Impediments* to Fair Housing Choice began with a presentation summarizing the draft report. Three members of the public were present, and one spoke, at the November 7, 2019 public hearing on the Draft Analysis of Impediments. Comments from the public and commissioners included dedicating additional City staff resources to monitor and enforce Berkeley's ordinance regarding source of income discrimination and to administer the City's fair housing efforts, consider supporting countywide or state efforts to develop and implement just cause eviction regulations, vacancy rates for new housing developments, and community input on development plans in Berkeley's R/ECAPs. During the Draft *Regional Analysis of Impediments* public comment period of October 28, 2019 through December 12, 2019 no written comments were received by the City of Berkeley.

The community needs hearing began with a presentation summarizing the use of federal funds in PY18. Four members of the public were present, and none spoke, at the November 7, 2019 public hearing on community needs. There were no comments from the public but a commission comment addressed additional in-house City-supported enforcement of both Fair Housing and source of income discrimination.

The draft Consolidated Plan was shared with the Housing Advisory Commission on January 9, and February 6, 2020. Comments during these two meetings included the chosen paper of publication for the public hearings, possible Council considerations for ordinances that may impact affordable housing units, protections should be put into place, homeless being expensive and additional non-HUD funded strategies may have more success locally, current affordable housing fees and requirements do not support the demand for affordable housing, ensure outreach to the South West Berkeley community.

A public comment period was opened on March 27, 2020 and concluded on May 1st, 2020 after the public hearing at the April 28, 2020 City Council meeting. An announcement regarding the public hearing and public comment period were published in the Berkeley Voice on March 27,

2020. The announcement stated where to locate the publically available Plan, the dates of the public comment period, and a summary of key elements of the Plan. The announcement also included information in Spanish and Chinese languages regarding how to obtain information about the Plan.

Additional outreach for the draft Plan comment period and public hearing was accomplished via mailings to interested parties on the Health, Housing and Community Services Department outreach lists, which include interested individuals, a mailing to Berkeley Housing Authority consumers, community agencies serving low-income people, public buildings such as recreation centers, senior centers, libraries and other government buildings. The draft Plan was available on the City's website, in the Department office and at the Main Library. The final plan, once adopted and accepted by HUD, will be posted on the City's website.

TBD members of the public spoke at the April 28, 2020 public hearing on TBD. During the Plan's public comment period of March 27, 2020 through May 1, 2020, TBD written comments were received and included ideas on TBD.

Citizen Participation Outreach

Sort O	Mode of O	Target of O	Summary of	Summary of	Summary of comm	URL (If applicable)
rder	utreach	utreach	response/att	comments received	ents not accepted	
			endance		and reasons	
1	Public	Non-	One member	City-supported	All comments were	https://www.cityofberkeley.info/Housing
	Meeting	targeted/br	of the public	enforcement of	accepted.	_Advisory_Commission/
		oad	spoke at the	source of income is	Additional	
		community	November 7,	needed.	resources could	
			2019 public		enhance City-	
			hearing on		administered	
			community		programs as noted	
			needs in		in the summary of	
			front of the		public comments	
			Housing		above. It would	
			Advisory		take additional	
			Commission.		federal or location	
					funding, however,	
					which are currently	
					not available.	

Sort O	Mode of O	Target of O	Summary of	Summary of	Summary of comm	URL (If applicable)
rder	utreach	utreach	response/att	comments received	ents not accepted	
			endance		and reasons	
2	Public	Non-	No members	Comments and	All comments were	https://www.cityofberkeley.info/Housing
	Meeting	targeted/br	of the public	discussion from the	accepted.	_Advisory_Commission/
		oad	spoke at the	commissioners	Additional	
		community	November 7,	focused on	resources could	
			2019 public	additional	enhance City-	
			hearing on	enforcement needs	administered	
			the Draft	for Fair Housing and	programs as noted	
			Regional	source of income	in the summary of	
			Analysis of	discrimination,	public comments	
			Impediments	concerns about	above. It would	
			in front of	vacancy rate of new	take additional	
			the Housing	developments in	federal or location	
			Advisory	Berkeley, and	funding, however,	
			Commission.	alignment with	which are currently	
				development plans	not available.	
				and community		
				input within the		
				R/ECAP areas.		

Sort O rder	Mode of O utreach	Target of O utreach	Summary of response/att	Summary of comments received	Summary of comm ents not accepted	URL (If applicable)
			endance		and reasons	
3	Public	Non-	No members	One question was	Berkeley Voice, the	https://www.cityofberkeley.info/Housing
	Meeting	targeted/br	of the public	raised regarding the	paper of	_Advisory_Commission/
		oad	spoke on the	paper of publication.	publication for	
		community	Consolidated		notices is the	
			Plan at the		newspaper of	
			January 9,		general circulation	
			2020 in front		for the jurisdiction.	
			of the			
			Housing			
			Advisory			
			Commission.			

Sort O rder	Mode of O utreach	Target of O utreach	Summary of response/att endance	Summary of comments received	Summary of comm ents not accepted and reasons	URL (If applicable)
4	Public	Non-	No members	Discussion from the	All comments were	https://www.cityofberkeley.info/Housing
	Meeting	targeted/br	of the public	commissioners	accepted.	<u>Advisory Commission/</u>
		oad	spoke on the	included possible		
		community	Consolidated	Council		
			Plan at the	considerations for		
			February 6,	ordinances that may		
			2020 in front	impact affordable		
			of the	housing units,		
			Housing	protections should		
			Advisory	be put into place,		
			Commission.	homeless is		
				expensive and other		
				non-HUD funded		
				strategies may have		
				more success locally,		
				current affordable		
				housing fees and		
				requirements do not		
				support the demand		
				for affordable		
				housing, ensure		
				outreach to the		
				South West Berkeley		
				community.		

Sort O rder	Mode of O utreach	Target of O utreach	Summary of response/att endance	Summary of comments received	Summary of comm ents not accepted and reasons	URL (If applicable)
5	Public	Non-	TBD	TBD	TBD	https://www.cityofberkeley.info/Clerk/Ci
	Meeting	targeted/br	members of			ty_Council/City_Council_Agenda_Index.
		oad	the public			<u>aspx</u>
		community	spoke at the			
			Aril 28, 2020			
			public			
			hearing in			
			front of the			
			Berkeley City			
			Council.			

Table 4 – Citizen Participation Outreach

Needs Assessment

NA-05 Overview

Needs Assessment Overview

The Needs Assessment of the Consolidated Plan, in conjunction with information gathered through consultations and the citizen participation process, provides a clear picture of the jurisdiction's needs related to affordable housing, special needs housing, community development, and homelessness. The Needs Assessment includes the following sections:

- Housing Needs Assessment
- Disproportionately Greater Need
- Public Housing
- Homeless Needs Assessment
- Non-Homeless Special Needs Assessment
- Non-Housing Community Development Needs

The Needs Assessment identifies those needs with the highest priorities which form the basis for the Strategic Plan section and the programs and projects to be administered throughout the Plan period. Most of the data tables in this section are populated with default data from the Comprehensive Housing Affordability Strategy (CHAS) developed by the Census Bureau for HUD based on 2011-2015 American Community Survey (ACS) Census. Other sources are noted throughout the Plan.

NA-10 Housing Needs Assessment - 24 CFR 91.205 (a,b,c)

Summary of Housing Needs

As defined by HUD, housing problems include:

- Units lacking a complete kitchen or plumbing facilities;
- Housing cost burden of more than 30 percent of the household income (for renters, housing costs include rent paid by the tenant plus utilities and for owners, housing costs include mortgage payments, taxes, insurance, and utilities);
- Severe housing cost burden of more than 50 percent of gross income; and
- Overcrowding which is defined as more than one person per room, not including bathrooms, porches, foyers, halls, or half-rooms.

The following income categories are used throughout the Plan:

- Extremely low: households with income less than 30 percent of area median income (AMI)
- Very low: households with income between 30 and 50 percent of AMI
- Low: households with income between 51 and 80 percent of AMI
- Moderate: households with income between 81 and 120 percent of AMI
- Above moderate: households with income above 120 percent of AMI

Based on the data presented in tables below from CHAS, there are 117,385 people residing in the City of Berkeley comprising 45,915 households. Of these households, 20,175 households (or 43.9 percent) are considered "low income" per HUD definitions (under 80 percent of Area Median Income). According to the 2013-2017 American Community Survey (ACS) 5-year Estimates, which counts 45,515 households and a population of 120,179, 42.9 percent of occupied housing units are owner-occupied and 57.1 percent are renter-occupied. The CHAS data below shows that approximately 13,984 renter-households and 3,520 owner-households have some type of housing problem. That is equivalent to 38.1 percent of the households in the City of Berkeley. The vast majority of households in Berkeley with a housing problem have a housing affordability problem. According to the ACS, of the occupied units paying rent, 56.1 percent are paying 30 percent or more of their income in gross rent. Overcrowding and substandard units are far less common, according to Census data.

Demographics	Base Year: 2009	Most Recent Year: 2015	% Change
Population	112,580	117,385	4%
Households	40,079	45,915	15%
Median Income	\$59,097.00	\$66,237.00	12%

Table 5 - Housing Needs Assessment Demographics

Data Source: 2005-2009 ACS (Base Year), 2011-2015 ACS (Most Recent Year)

Page 36 of 227

Number of Households Table – HUD Area Median Family Income (HAMFI)

	0-30%	>30-50%	>50-80%	>80-100%	>100%
	HAMFI	HAMFI	HAMFI	HAMFI	HAMFI
Total Households	10,865	4,575	4,735	4,015	21,730
Small Family Households*	1,490	980	1,165	980	9,500
Large Family Households**	95	140	65	145	720
Household contains at least one					
person 62-74 years of age	1,790	905	785	550	5,605
Household contains at least one					
person age 75 or older	1,134	565	520	400	2,025
Households with one or more					
children 6 years old or younger	430	205	184	329	2,440

Table 6 - Total Households Table

Data Source:

2011-2015 CHAS *4 persons or less

**5 persons or more

Source: "Chas Table Summary" Page 2

https://www.huduser.gov/portal/datasets/cp/CHAS/2007Data/CHAS%20table%20summary.doc

Housing Needs Summary Tables

			Renter					Owner		
	0-30%	>30-	>50-	>80-	Total	0-30%	>30-	>50-	>80-	Total
	AMI	50% AMI	80% AMI	100% AMI		AMI	50% AMI	80% AMI	100% AMI	
NUMBER OF HOU	JSEHOLD			Am						
Substandard										
Housing -										
Lacking										
complete										
plumbing or										
kitchen										
facilities	185	75	75	15	350	20	0	0	0	20
Severely										
Overcrowded -										
With >1.51										
people per										
room (and										
complete										
kitchen and										
plumbing)	245	55	45	35	380	0	0	10	0	10
Overcrowded -										
With 1.01-1.5										
people per										
room (and										
none of the										
above										
problems)	275	120	55	10	460	0	10	15	20	45
Housing cost										
burden greater										
than 50% of										
income (and										
none of the										
above										
problems)	5,785	1,320	480	60	7,645	860	615	455	340	2,270

1. Housing Problems (Households with one of the listed needs)

			Renter			Owner				
	0-30%	>30-	>50-	>80-	Total	0-30%	>30-	>50-	>80-	Total
	AMI	50%	80%	100%		AMI	50%	80%	100%	
		AMI	AMI	AMI			AMI	AMI	AMI	
Housing cost										
burden greater										
than 30% of										
income (and										
none of the										
above										
problems)	865	1,135	1,400	680	4,080	175	210	325	350	1,060
Zero/negative										
Income (and										
none of the										
above										
problems)	1,050	0	0	0	1,050	115	0	0	0	115
			Table 7 –	Housing I	Problems	Table			•	

2011-2015 CHAS Data Source:

2. Housing Problems 2 (Households with one or more Severe Housing Problems: Lacks kitchen or complete plumbing, severe overcrowding, severe cost burden)

			Renter					Owner	•	
	0-30%	>30-	>50-	>80-	Total	0-	>30-	>50-	>80-	Total
	AMI	50%	80%	100%		30%	50%	80%	100%	
		AMI	AMI	AMI		AMI	AMI	AMI	AMI	
NUMBER OF HOUSE	HOLDS									
Having 1 or more										
of four housing										
problems	6,485	1,570	655	120	8,830	875	625	475	360	2,335
Having none of										
four housing										
problems	2,045	1,830	2,535	2,435	8,845	290	545	1,070	1,100	3,005
Household has										
negative income,										
but none of the										
other housing										
problems	1,050	0	0	0	1,050	115	0	0	0	115
		Та	able 8 – H	ousing Pr	oblems 2					

2011-2015 CHAS Data Source:

OMB Control No: 2506-0117 (exp. 06/30/2018)

BERKELEY

3. Cost Burden > 30%

		Re	enter		Owner				
	0-30% AMI	>30-50% AMI	>50-80% AMI	Total	0-30% AMI	>30- 50%	>50- 80%	Total	
						AMI	AMI		
NUMBER OF HO	USEHOLDS								
Small Related	1,040	630	365	2,035	190	195	300	685	
Large Related	75	105	10	190	0	10	15	25	
Elderly	1,375	269	165	1,809	610	485	350	1,445	
Other	4,705	1,625	1,435	7,765	235	130	120	485	
Total need by	7,195	2,629	1,975	11,799	1,035	820	785	2,640	
income									

Data Source: 2011-2015 CHAS

Table 9 – Cost Burden > 30%

4. Cost Burden > 50%

		Rei	nter		Owner			
	0-30% AMI	>30-50% AMI	>50- 80% AMI	Total	0-30% AMI	>30- 50% AMI	>50- 80% AMI	Total
NUMBER OF HOU	JSEHOLDS							
Small Related	860	300	60	1,220	180	165	190	535
Large Related	50	30	10	90	0	10	0	10
Elderly	950	95	45	1,090	465	320	190	975
Other	4,350	950	375	5,675	215	120	75	410
Total need by income	6,210	1,375	490	8,075	860	615	455	1,930

Data Source: 2011-2015 CHAS

Table 10 – Cost Burden > 50%

5. Crowding (More than one person per room)

			Renter			Owner				
	0- 30%	>30- 50%	>50- 80%	>80- 100%	Total	0- 30%	>30- 50%	>50- 80%	>80- 100%	Total
	AMI	AMI	AMI	AMI		AMI	AMI	AMI	AMI	
NUMBER OF HOUSE	HOLDS									
Single family										
households	175	125	60	45	405	0	10	20	20	50
Multiple,										
unrelated family										
households	0	0	0	0	0	0	0	4	0	4

Consolidated Plan

		Renter					Owner				
	0- 30% AMI	>30- 50% AMI	>50- 80% AMI	>80- 100% AMI	Total	0- 30% AMI	>30- 50% AMI	>50- 80% AMI	>80- 100% AMI	Total	
Other, non-family											
households	380	50	50	0	480	0	0	0	0	0	
Total need by	555	175	110	45	885	0	10	24	20	54	
income											

Table 11 – Crowding Information – 1/2

Data Source: 2011-2015 CHAS

Renter Owner 0-30% >30-50% >50-80% Total 0-30% >30-50% >50-80% Total AMI AMI AMI AMI AMI AMI Househo Not Not Not Not Not Not Not Not Available Available Available Available Available Available Available Available lds with Children Present

Table 12 – Crowding Information – 2/2

Data Source Comments:

Describe the number and type of single person households in need of housing assistance.

No data available.

The 2013-2017 ACS showed that of 45,515 households, 34.2 percent (or 15,571 households) are singleperson households. Among all households over 65 years old, 45.6 percent are living alone. Among all renters, householders living alone make up 41.7 percent, with single householders 65 years and older making up nearly nine percent (8.8%) of renters. Within owner occupied housing units, 24.2 percent are single person households with single householders 65 years and older making up 13.5 percent of owner occupied housing units.

Compared to the average household (in Berkeley it is 2.5 people), a single-person household will likely pay a larger portion of their income on housing. This is not surprising given the high cost of housing in Berkeley and in the Bay Area generally. According to the January 2019 *Homeless Count and Survey* conducted by Applied Survey Research on behalf of the City, as a part of Alameda County's EveryOne Home effort (http://everyonehome.org/wp-

<u>content/uploads/2019/09/2019HIRDReport_Berkeley_2019-Final.pdf</u>), there were 1,057 individuals who were single households and experiencing homelessness out of the total count of 1,108 individuals.

Estimate the number and type of families in need of housing assistance who are disabled or victims of domestic violence, dating violence, sexual assault and stalking.

The Berkeley Housing Authority (BHA) currently has 1,495 Housing Choice Vouchers with a HAP contract and according to the BHA, 60 percent of the vouchers are utilized by families with disabilities (see NA-35

below). When the waiting list for the Housing Choice Voucher program was opened in 2010, approximately 37,000 people applied. Twenty percent of applicants, or 7,400 people, indicated on their application that they had a disability. The percentage of current voucher holders with disabilities and the number of applicants with disabilities underscore the large demand of affordable housing for families with disabilities. Annually, approximately 2-4 victims of domestic violence, dating violence, sexual assault or stalking victims are assisted by BHA staff, by implementation of the VAWA Plan.

According to the previously referenced Berkeley Homeless Count and Survey, a history of domestic violence and partner abuse can be the primary cause of homelessness. Victims of domestic violence have a great risk of becoming homeless and experiencing poverty. According to the Family and Youth Services Bureau (https://www.acf.hhs.gov/fysb/resource/dv-homelessness-stats-2016), this is likely tied to a high need for services, including housing and financial support, and the lack of commensurate housing and financial resources available. The lack of affordable housing in the City likely makes it difficult for victims of domestic violence to leave their violent homes, so it is plausible that they are more likely to move to an overcrowded unit or into a homeless shelter than those not experiencing domestic violence. Five percent of the 2019 Homeless Count and Survey respondents in Berkeley reported currently experiencing domestic violence or abuse, compared to six percent of respondents in Alameda County. Twenty-five percent of the 2019 Homeless Count and Survey respondents in Berkeley reported a history of experiencing physical, emotional or sexual abuse by a relative or by a person with whom they have lived. The City has seen an increase in domestic violence-related calls for assistance to the Berkeley Police Department. From 2009-2016, there was an average of 169 domestic violencerelated calls per year while the most recent data (2017-2018) shows an average of 224 domestic violence-related calls per year (State of California Department of Justice, http://oag.ca.gov/crime/cjsc/stats/domestic-violence). The recent increase likely means more families will require housing assistance in order to safely relocate.

What are the most common housing problems?

The most common housing problems are cost burdens for both renters and homeowners. According to the data above, a housing cost burden of greater than 50 percent of income affects 5,785 of renter households in the lowest income range (0-30 percent AMI). In total, housing cost burden greater than 50 percent of income affects 10,005 households (8,075 rental and 1,930 homeowner).

Are any populations/household types more affected than others by these problems?

Renters, in most income categories, are more affected by housing cost burdens than homeowners and thus, have the greatest needs. The 2013-2017 ACS data shows that 56.8 percent of renters are paying 30 percent or more of household income on housing compared to 35.1 percent of homeowners. The largest renter group experiencing housing cost burdens are unrelated and non-elderly households while the owner group most burdened by housing costs are elderly households.

Describe the characteristics and needs of Low-income individuals and families with children (especially extremely low-income) who are currently housed but are at imminent risk of either residing in shelters or becoming unsheltered 91.205(c)/91.305(c)). Also discuss the needs of formerly homeless families and individuals who are receiving rapid re-housing assistance and are nearing the termination of that assistance

According to the CHAS data, there are 430 households with one or more children 6 years or younger in the extremely low income category, 205 households in the very low income category, and 184 households in the low income category. These numbers represent declines in those populations from the last Consolidated Plan, with 83 fewer in the extremely low income category, 119 fewer in the very low income category, and 196 fewer in the low income category. These households, while in decline, are at higher risks of homelessness, especially the extremely low income group, due to their limited income and the City's high housing cost burden. Low income families with children need affordable homes that are large enough to accommodate them. The City funds a variety of social services for low income families, such as health care, child care, and programs serving children and youth. In addition, in 2014, the City adopted its own Minimum Wage Ordinance. Starting in July of 2019 the Berkeley minimum wage was raised to \$15.59 and will continue to increase annually with the Consumer Price Index (CPI) for the San Francisco-Oakland-San Jose metropolitan statistical area. Raising the minimum wage helps low income individuals and families. The National Low Income Housing Coalition publishes an annual report, called Out of Reach (https://reports.nlihc.org/oor/zip?code=94704&=Go), to show how much a household must earn to afford a decent rental home at HUD-estimated Fair Market Rent (FMR) while spending no more than 30 percent of their income on housing costs. Unfortunately, according to the 2019 Out of Reach report and available data, a person would need to make over \$30.00 per hour even to be able to afford a one bedroom unit anywhere in Berkeley.

The City of Berkeley targets City homeless financial resources to households who will be most successful with the intervention offered, whether it be one-time flex funds or longer term rapid rehousing. The City provides rapid rehousing financial assistance to households that are literally homeless who can sustain their rent overtime, and who are expected to "graduate" from the rental assistance within the 24 month period ESG requirement.

Between PY14 – PY18 (July 1, 2015 through June 30, 2019), the City of Berkeley's Priority Home Partnership (PHP) Rapid Re-Housing Program served 106 people in 80 households. Fifteen percent of the rapid re-housing households were families with varying forms of employment or other incomes. Fifty-five percent of the people housed through PHP were chronically homeless individuals or families who eventually received a permanent supportive housing or Section 8 voucher to remain housed. Twenty-six percent of the people maintained their housing by assuming the full rent. The remaining households left the program to temporary destinations.

To help alleviate the lack of permanent housing subsidy, Berkeley has experimented with prioritizing rapid rehousing for its highest-needs individuals as determined through the City's Coordinated Entry System. However, the City has found that rapid rehousing can be used as a bridge to permanent housing

Consolidated Plan

BERKELEY

Page 43 of 227

subsidies, but, used alone, cannot prevent some of the highest needs people from returning to homelessness. Overreliance on rapid rehousing with high needs individuals in a tight housing market is a strategy that is tenuous in the long-run.

If a jurisdiction provides estimates of the at-risk population(s), it should also include a description of the operational definition of the at-risk group and the methodology used to generate the estimates:

N/A

Specify particular housing characteristics that have been linked with instability and an increased risk of homelessness

In the City of Berkeley, the high cost burden is a housing characteristic strongly linked with instability and an increased risk of homelessness. According to the 2019 *Out of Reach* report, the hourly wage needed to afford a two-bedroom at FMR (\$2,790) in downtown Berkeley is \$53.65. According to the report, the same downtown zip code (94704) also has a poverty rate of 51.4 percent with a median household income of \$26,758 and an unemployment rate of just over nine percent (9.1%). The urbanized downtown area of Berkeley sits in stark contrast with the more suburban neighboring zip code (94705), which has an unemployment rate of just over five percent (5.3%), a 10.1 percent poverty rate, an \$116,250 median household income and where the hourly wage needed to afford a twobedroom at FMR (\$2,370) is \$45.58. Proximity to social services and regional job centers via public transit makes Berkeley's urban downtown appealing, but its higher housing prices make it difficult for low income, transit dependent residents (without cars) to retain housing.

While the lower income households within the downtown core of Berkeley is of particular note, the numbers also reflect the impact of the University of California at Berkeley's (UC Berkeley) student population many of whom have little or no income. Students compete with nonstudent residents for housing, creating elevated pricing conditions for existing low income households, especially in those geographic areas surrounding the UC Berkeley campus.

Discussion

Housing affordability persists as a critical housing issue in Berkeley as well as the whole San Francisco Bay Area. Low-income renters and homeless persons are exceptionally impacted by limited affordable housing in Berkeley. The City continues to fund a variety of programs to support homeless persons and low income renters and homeowners with federal and local funds. The housing shortage and rapid rent increases in Berkeley are exacerbated by the growing student population associated with the University of California's Berkeley campus. As reported by the news publication, <u>Berkeleyside</u> on June 17, 2019 (<u>https://www.berkeleyside.com/2019/06/17/city-sues-uc-berkeley-for-not-studying-impacts-of-34-</u> <u>student-enrollment-increase</u>), the City filed a lawsuit against UC Berkeley on June 14, 2019, contending that the university did not analyze the impacts of a more than 30 percent enrollment increase on City

services. The City contends that UC Berkeley should complete an environmental review of their projected student increase (from 33,450 to 44,735 students by 2022-2023). At the time of this document's drafting, supplemental funds had not been allocated to directly address the impact on the city of the estimated 11,000 student increase. Low income students experiencing homelessness remain a concern.

NA-15 Disproportionately Greater Need: Housing Problems – 91.205 (b)(2)

Assess the need of any racial or ethnic group that has disproportionately greater need in comparison to the needs of that category of need as a whole.

Introduction

A disproportionately greater need exists when the members of racial or ethnic group at a given income level experience housing problems at a greater rate (10 percentage points or more) than the income level of the jurisdiction as a whole. The four housing problems are: 1) the lack of complete kitchen facilities, 2) the lack of complete plumbing facilities, 3) more than one person per room, and 4) a cost burden greater than 30 percent.

0%-30% of Area Median Income

Housing Problems*	Has one or more of four housing problems	Has none of the four housing problems	Household has no/negative income, but none of the other housing problems
Jurisdiction as a whole	8,400	1,295	1,165
White	3,945	600	345
Black / African American	1,325	370	85
Asian	1,855	245	574
American Indian, Alaska Native	95	0	0
Pacific Islander	55	0	0
Hispanic	750	40	100

Data Source:

Table 13 - Disproportionally Greater Need 0 - 30% AMI

2011-2015 CHAS

*The four housing problems are:

1. Lacks complete kitchen facilities, 2. Lacks complete plumbing facilities, 3. More than one person per room, 4.Cost burden greater than 30 percent

30%-50% of Area Median Income

Housing Problems*	Has one or more of four housing problems	Has none of the four housing problems	Household has no/negative income, but none of the other housing problems
Jurisdiction as a whole	3,540	1,035	0
White	2,015	525	0
Black / African American	390	235	0
Asian	585	170	0
American Indian, Alaska Native	15	0	0
Pacific Islander	0	0	0
Hispanic	430	64	0

Table 14 - Disproportionally Greater Need 30 - 50% AMI

Data Source: 2011-2015 CHAS

*The four housing problems are:

1. Lacks complete kitchen facilities, 2. Lacks complete plumbing facilities, 3. More than one person per room, 4.Cost burden greater than 30 percent

50%-80% of Area Median Income

Housing Problems*	Has one or more of four housing problems	Has none of the four housing problems	Household has no/negative income, but none of the other housing problems
Jurisdiction as a whole	2,855	1,880	0
White	1,695	1,140	0
Black / African American	275	175	0
Asian	425	245	0
American Indian, Alaska Native	20	4	0
Pacific Islander	40	10	0
Hispanic	260	195	0

Table 15 - Disproportionally Greater Need 50 - 80% AMI

Data Source: 2011-2015 CHAS

*The four housing problems are:

1. Lacks complete kitchen facilities, 2. Lacks complete plumbing facilities, 3. More than one person per room, 4.Cost burden greater than 30 percent

80%-100% of Area Median Income

Housing Problems*	Has one or more of four housing problems	Has none of the four housing problems	Household has no/negative income, but none of the other housing problems
Jurisdiction as a whole	1,510	2,505	0
White	890	1,310	0
Black / African American	100	305	0
Asian	300	490	0
American Indian, Alaska Native	4	0	0
Pacific Islander	0	0	0
Hispanic	180	250	0

Table 16 - Disproportionally Greater Need 80 - 100% AMI

Data Source:

*The four housing problems are:

2011-2015 CHAS

1. Lacks complete kitchen facilities, 2. Lacks complete plumbing facilities, 3. More than one person per room, 4.Cost burden greater than 30 percent

Discussion

Generally speaking, those in lower income categories in Berkeley have higher rates of housing problems. For example, 77.3 percent of people in the 0-30 percent of Area Median Income have one of the four housing problems, as do to 77.3 percent of the 30-50 percent of Area Median Income category, while 60.2 percent of the 50-80 percent of Area Median Income category, and 37.6 percent of the 80-100 percent of Area Median Income category have one of the four housing problems (in the 0-30 percent, there are an additional 1,165 households which have no or negative income as their sole housing problem). As income drops, chances of having housing problems increase.

The following groups have disproportionately greater needs (10 percent higher than the percentage experiencing one of four housing problems of the jurisdiction's income level as a whole), as demonstrated by the modified tables below (originally tables 13-16, now labeled as "Edited" and located in this discussion section) that include expanded data to reflect the percent experiencing one of four housing problems:

• American Indians/Alaska Natives in the 0-30 percent of Area Median Income category are at 100 percent of 95 households experiencing one or more of four housing problems. In the 30-50 percent of Area Median Income category, 100 percent of the 15 households have one or more of four housing problems. In the 50-80 percent of Area Median Income category, 83.3 percent of the 24 households have one or more of four housing problems. In the 80-100 percent of Area Median Income category, 100 percent of the 4 households have one or more of four housing problems.

• Pacific Islanders in the 0-30 percent of Area Median Income category, have 100 percent of 55 households with one or more of four housing problems. In the 50-80 percent of Area Median Income category, 80 percent of the 50 households have one or more of four housing problems.

• Hispanics in the 30-50 percent of Area Median Income category experience one or more of four housing problems, at 87 percent.

According to the 2020 Alameda County *Regional Analysis of Impediments to Fair Housing Choice* (<u>https://www.cityofberkeley.info/ContentDisplay.aspx?id=36278</u>)</u>, across the county, minority households, especially black and Hispanic households, have the highest rate of disproportionate housing needs.

0%-30% of Area Median Income (Edited - including percent with one or more of four housing problems)

Housing Problems*	Has one or more of four housing problems	Has none of the four housing problems	Household has no/negative income, but none of the other housing problems	TOTAL	Percent with one or more of four housing problems
Jurisdiction as a whole	8,400	1,295	1,165	10,860	77.3
White	3,945	600	345	4,890	80.6
Black / African American	1,325	370	85	1,780	74.4
Asian	1,855	245	574	2,674	69.3
American Indian, Alaska					
Native	95	0	0	95	100
Pacific Islander	55	0	0	55	100
Hispanic	750	40	100	890	84.2

Edited Table 17 - Disproportionally Greater Need 0 - 30% AMI

Data Source:

2011-2015 CHAS *The four housing problems are:

1. Lacks complete kitchen facilities, 2. Lacks complete plumbing facilities, 3. More than one person per room, 4.Cost burden greater than 30 percent

30%-50% of Area Median Income (Edited - including percent with one or more of four housing	
problems)	

Housing Problems*	Has one or more of four housing problems	Has none of the four housing problems	Household has no/negative income, but none of the other housing problems	TOTAL	Percent with one or more of four housing problems
Jurisdiction as a whole	3,540	1,035	0	4,575	77.3
White	2,015	525	0	2,540	79.3
Black / African American	390	235	0	625	62.4
Asian	585	170	0	755	77.4
American Indian, Alaska					
Native	15	0	0	15	100
Pacific Islander	0	0	0	0	0
Hispanic	430	64	0	494	87

Edited Table 18 - Disproportionally Greater Need 30 - 50% AMI 2011-2015 CHAS

Data Source:

*The four housing problems are:

1. Lacks complete kitchen facilities, 2. Lacks complete plumbing facilities, 3. More than one person per room, 4.Cost burden greater than 30 percent

50%-80% of Area Median Income (Edited - including percent with one or more of four housing problems)

Housing Problems*	Has one or more of four housing problems	Has none of the four housing problems	Household has no/negative income, but none of the other housing problems	TOTAL	Percent with one or more of four housing problems
Jurisdiction as a whole	2,855	1,880	0	4,735	60.2
White	1,695	1,140	0	2,835	59.7
Black / African American	275	175	0	450	61.1
Asian	425	245	0	670	63.4
American Indian, Alaska					
Native	20	4	0	24	83.3
Pacific Islander	40	10	0	50	80
Hispanic	260	195	0	455	57.1

Edited Table 19 - Disproportionally Greater Need 50 - 80% AMI 2011-2015 CHAS

Data Source:

*The four housing problems are:

1. Lacks complete kitchen facilities, 2. Lacks complete plumbing facilities, 3. More than one person per room, 4.Cost burden greater than 30 percent

80%-100% of Area Median Income (Edited - including percent with one or more of four housing problems)

Housing Problems*	Has one or more of four housing problems	Has none of the four housing problems	Household has no/negative income, but none of the other housing problems	TOTAL	Percent with one or more of four housing problems
Jurisdiction as a whole	1,510	2,505	0	4,015	37.6
White	890	1,310	0	2,200	40.4
Black / African American	100	305	0	405	24.6
Asian	300	490	0	790	37.9
American Indian, Alaska					
Native	4	0	0	4	100
Pacific Islander	0	0	0	0	0
Hispanic	180	250	0	430	41.8

Data Source:

(Edited) Table 20 - Disproportionally Greater Need 80 - 100% AMI

2011-2015 CHAS

*The four housing problems are:

1. Lacks complete kitchen facilities, 2. Lacks complete plumbing facilities, 3. More than one person per room, 4.Cost burden greater than 30 percent

NA-20 Disproportionately Greater Need: Severe Housing Problems – 91.205 (b)(2)

Assess the need of any racial or ethnic group that has disproportionately greater need in comparison to the needs of that category of need as a whole.

Introduction

The four severe housing problems are: 1) the lack of complete kitchen facilities, 2) the lack of complete plumbing facilities, 3) more than 1.5 persons per room, and 4) a cost burden greater than 50 percent.

Severe Housing Problems*	Has one or more of four housing problems	Has none of the four housing problems	Household has no/negative income, but none of the other housing problems
Jurisdiction as a whole	7,360	2,335	1,165
White	3,585	960	345
Black / African American	1,025	670	85
Asian	1,740	355	574
American Indian, Alaska			
Native	60	35	0
Pacific Islander	55	0	0
Hispanic	575	215	100

0%-30% of Area Median Income

Table 21 – Severe Housing Problems 0 - 30% AMI

Data Source:

*The four severe housing problems are:

1. Lacks complete kitchen facilities, 2. Lacks complete plumbing facilities, 3. More than 1.5 persons per room, 4. Cost burden over 50 percent

30%-50% of Area Median Income

2011-2015 CHAS

Severe Housing Problems*	Has one or more of four housing problems	Has none of the four housing problems	Household has no/negative income, but none of the other housing problems
Jurisdiction as a whole	2,195	2,375	0
White	1,225	1,315	0
Black / African American	225	410	0
Asian	340	415	0
American Indian, Alaska			
Native	15	0	0
Pacific Islander	0	0	0
Hispanic	310	190	0

Table 22 – Severe Housing Problems 30 - 50% AMI

Data Source: 2011-2015 CHAS

*The four severe housing problems are: 1. Lacks complete kitchen facilities, 2. Lacks complete plumbing facilities, 3. More than 1.5 persons per room, 4. Cost burden over 50 percent

50%-80% of Area Median Income

Severe Housing Problems*	Has one or more of four housing problems	Has none of the four housing problems	Household has no/negative income, but none of the other housing problems
Jurisdiction as a whole	1,130	3,605	0
White	775	2,060	0
Black / African American	120	330	0
Asian	190	475	0
American Indian, Alaska Native	4	15	0
Pacific Islander	0	50	0
Hispanic	24	425	0

Table 23 – Severe Housing Problems 50 - 80% AMI

Data Source:

*The four severe housing problems are:

1. Lacks complete kitchen facilities, 2. Lacks complete plumbing facilities, 3. More than 1.5 persons per room, 4. Cost burden over 50 percent

80%-100% of Area Median Income

2011-2015 CHAS

Severe Housing Problems*	Has one or more of four housing problems	Has none of the four housing problems	Household has no/negative income, but none of the other housing problems
Jurisdiction as a whole	480	3,535	0
White	295	1,905	0
Black / African American	60	350	0
Asian	40	750	0
American Indian, Alaska			
Native	0	4	0
Pacific Islander	0	0	0
Hispanic	85	340	0
Table	e 24 – Severe Housing P	roblems 80 - 100% AN	ЛІ

Data Source:

*The four severe housing problems are:

1. Lacks complete kitchen facilities, 2. Lacks complete plumbing facilities, 3. More than 1.5 persons per room, 4. Cost burden over 50 percent

²⁰¹¹⁻²⁰¹⁵ CHAS

Discussion

There are two problems that distinguish "severe housing problems" from "housing problems":

- Overcrowded households with more than 1.5 persons per room instead of 1 person per room, not including bathrooms, porches foyers, halls, or half-rooms.
- Households with cost burdens of more than 50 percent of income instead of 30 percent.

The following groups have disproportionately greater needs (10 percent higher than the percentage experiencing one of four severe housing problems of the jurisdiction's income level as a whole), as demonstrated by the modified tables below (originally tables 17-20, marked "Edited"), which include the percent experiencing one of four severe housing problems:

• In the 0-30 percent of Area Median Income category 67.7 percent overall have one or more severe housing problem. Pacific Islanders had disproportionately greater need in comparison to the needs of that category of need as a whole, with 100 percent of 55 households experiencing have one or more of four severe housing problems.

• In the 30-50 percent of Area Median Income category 48 percent overall have one or more of four severe housing problems. American Indian, Alaska Natives had disproportionately greater need in comparison to the needs of that category of need as a whole, with 100 percent of 15 households experiencing one or more of four severe housing problems. Hispanics also had disproportionately greater need in comparison to the needs of that category of need as a whole, with 62 percent of 500 households experiencing one or more of four severe housing problems.

When applicable to fair housing law, Berkeley is working to address disproportionately severe housing problems when they can be addressed by landlords through continuing to fund fair housing outreach, education, investigation, and enforcement. Alameda County's Draft 2020 *Regional Analysis of Impediments* catalogues Berkeley's efforts with limited resources. In FY17, a city funded community agency provided fair housing services and a majority of tenants served had housing-related issues related to their disabled status; however, gender, family status, national origin, race, and age discrimination were also reported.

0%-30% of Area Median Income (Edited - including percent with one or more of four housing problems)

Severe Housing Problems*	Has one or more of four housing problems	Has none of the four housing problems	Household has no/negative income, but none of the other housing problems	TOTAL	Percent with one or more of four housing problems
Jurisdiction as a					
whole	7,360	2,335	1,165	10,860	67.7
White	3,585	960	345	4890	73.3
Black / African					
American	1,025	670	85	1,780	57.5
Asian	1,740	355	574	2,669	65.1
American Indian,					
Alaska Native	60	35	0	95	63.1
Pacific Islander	55	0	0	55	100
Hispanic	575	215	100	890	64.6

Edited Table 25 – Severe Housing Problems 0 - 30% AMI 2011-2015 CHAS

Data Source:

*The four severe housing problems are:

1. Lacks complete kitchen facilities, 2. Lacks complete plumbing facilities, 3. More than 1.5 persons per room, 4. Cost burden over 50 percent

30%-50% of Area Median Income (Edited - including percent with one or more of four housing problems)

Severe Housing Problems*	Has one or more of four housing problems	Has none of the four housing problems	Household has no/negative income, but none of the other housing problems	TOTAL	Percent with one or more of four housing problems
Jurisdiction as a					
whole	2,195	2,375	0	4,570	48
White	1,225	1,315	0	2540	48.2
Black / African					
American	225	410	0	635	35.4
Asian	340	415	0	755	45
American Indian,					
Alaska Native	15	0	0	15	100
Pacific Islander	0	0	0	0	0
Hispanic	310	190	0	500	62

Edited Table 26 - Severe Housing Problems 30 - 50% AMI

 Data Source:
 2011-2015 CHAS

 *The four severe housing problems are:
 1. Lacks complete kitchen facilities, 2. Lacks complete plumbing facilities, 3. More than 1.5 persons per room, 4. Cost burden over 50 percent

50%-80% of Area Median Income (Edited - including percent with one or more of four housing problems)

Severe Housing Problems*	Has one or more of four housing problems	Has none of the four housing problems	Household has no/negative income, but none of the other housing problems	TOTAL	Percent with one or more of four housing problems
Jurisdiction as a					
whole	1,130	3,605	0	4,735	23.8
White	775	2,060	0	2,835	2
Black / African					
American	120	330	0	450	26.6
Asian	190	475	0	665	28.5
American Indian,					
Alaska Native	4	15	0	19	21
Pacific Islander	0	50	0	50	0
Hispanic	24	425	0	449	5

Edited Table 27 – Severe Housing Problems 50 - 80% AMI

Data Source:

*The four severe housing problems are:

2011-2015 CHAS

1. Lacks complete kitchen facilities, 2. Lacks complete plumbing facilities, 3. More than 1.5 persons per room, 4. Cost burden over 50 percent

80%-100% of Area Median Income (Edited - including percent with one or more of four housing	
problems)	

Severe Housing Problems*	Has one or more of four housing problems	Has none of the four housing problems	Household has no/negative income, but none of the other housing problems	TOTAL	Percent with one or more of four housing problems			
Jurisdiction as a								
whole	480	3,535	0	4,015	11.9			
White	295	1,905	0	2,200	13.4			
Black / African								
American	60	350	0	410	14.6			
Asian	40	750	0	790	5			
American Indian,								
Alaska Native	0	4	0	4	0			
Pacific Islander	0	0	0	0	0			
Hispanic	85	340	0	425	20			
	Edited Table 28 – Severe Housing Problems 80 - 100% AMI							

Data Source:

2011-2015 CHAS *The four severe housing problems are:

1. Lacks complete kitchen facilities, 2. Lacks complete plumbing facilities, 3. More than 1.5 persons per room, 4. Cost burden over 50 percent

NA-25 Disproportionately Greater Need: Housing Cost Burdens – 91.205 (b)(2)

Assess the need of any racial or ethnic group that has disproportionately greater need in comparison to the needs of that category of need as a whole.

Introduction:

The following table displays cost burden information for the jurisdiction and each racial and ethnic group, including no cost burden (less than or equal to 30 percent), cost burden (greater than 30 to 50 percent), severe cost burden (more than 50 percent), and no/negative income.

Housing Cost Burden	<=30%	>30-50%	>50%	No / negative income (not computed)
Jurisdiction as a whole	25,875	8,065	10,705	1,265
White	18,100	4,750	5,890	360
Black / African				
American	1,825	775	1,340	85
Asian	3,415	1,180	2,140	644
American Indian,				
Alaska Native	35	55	70	4
Pacific Islander	10	40	55	0
Hispanic	1,650	935	840	105

Housing Cost Burden

Data Source: 2011-2015 CHAS

Table 29 – Greater Need: Housing Cost Burdens AMI

Discussion:

When individuals of all incomes are combined by race or ethnicity, based on a housing cost burden of 30-50 percent or >50 percent of Area Median Income, the disproportionately greater needs compared to the needs of the jurisdiction as a whole are evident and described below (as demonstrated in the table below based on Table 21):

- <u>For Black/African Americans</u>: A cost burden of 50 percent or more of their income impacts 33.5 percent of Black / African Americans, compared to 23.3 percent of the City as a whole.
- <u>For American Indian, Alaska Native</u>: A cost burden of 30 percent up to 50 percent impacts 33.5 percent of American Indian, Alaska Native, compared to 17.5 percent of the City as a whole. A cost burden of 50 percent or more of their income impacts 42.6 percent of American Indian, Alaska Native, compared to 23.3 percent of the City as a whole.
- <u>For Pacific Islanders</u>: A cost burden of 30-50 percent impacts 38 percent Pacific Islanders, compared to 17.5 percent of the City as a whole. A cost burden of 50 percent or more of their

income impacts 52.3 percent of Pacific Islanders, compared to 23.3 percent of the City as a whole.

Housing Cost Burden	<=30%	Percent of total with <=30%	30-50%	Percent of total with 30- 50%	>50%	Percent of total with >50%	No / negative income (not computed)	TOTAL
Jurisdiction as a								
whole	25,875	56.3	8,065	17.5	10,705	23.3	1,265	45,910
White	18,100	62.1	4,750	16.3	5,890	20.2	360	29,100
Black / African								
American	1,825	45.3	775	19.2	1,340	33.2	85	4,025
Asian	3,415	46.2	1,180	15.9	2,140	29	644	7,379
American Indian,								
Alaska Native	35	21.3	55	33.5	70	42.6	4	164
Pacific Islander	10	9	40	38	55	52.3	0	105
Hispanic	1,650	46.7	935	26.4	840	23.7	105	3,530

Housing Cost Burden (Edited- including percent of total group within each burden category)

Edited Table 30 – Greater Need: Housing Cost Burdens AMI

Data Source: 2011-2015 CHAS

As previously mentioned in NA-20, Berkeley, in partnership with a community based agency, works to address fair housing with a partner community based agency. Efforts include housing and income discrimination through housing outreach, education, investigation, and enforcement. Alameda County's 2020 *Regional Analysis of Impediments* catalogues Berkeley's efforts with limited resources.

NA-30 Disproportionately Greater Need: Discussion – 91.205(b)(2)

Are there any Income categories in which a racial or ethnic group has disproportionately greater need than the needs of that income category as a whole?

At the 0-30 percent of Area Median Income category, among those with one or more of four severe housing problems, Pacific Islanders have a disproportionately greater need than the needs of the income category as a whole. At the 0-30 percent of Area Median Income category, among those with one or more of four housing problems, American Indian, Alaska Natives and Pacific Islanders have disproportionately greater needs than the needs of the income category as a whole.

In the 30-50 percent of Area Median Income range, among those with one or more of four severe housing problems, American Indian, Alaska Natives and Hispanics are experiencing a disproportionate need. At the 30-50 percent of Area Median Income category, among those with one or more of four housing problems, American Indian, Alaska Natives and Hispanics also face a disproportionate need.

At the 50-80 percent of Area Median Income category, among those with one or more of four severe housing problems, no one group has a significant need above the percent impacted within the jurisdiction as a whole. At the 50-80 percent of Area Median Income category, among those with one or more of four housing problems, American Indian, Alaska Natives and Pacific Islanders have disproportionately greater needs than the needs of the income category as a whole.

At the 80-100 percent of Area Median Income category, among those with one or more of four severe housing problems, no one group has a significant need above the percent impacted within the jurisdiction as a whole. At the 80-100 percent of Area Median Income category, among those with one or more of four housing problems, only American Indian, Alaska Natives had a significant need at 100 percent, however that was with only four households as a total in that category.

Across all income categories, among those with one or more of four housing problems, American Indian, Alaska Natives consistently have disproportionately greater needs than their income categories as a whole.

If they have needs not identified above, what are those needs?

No additional needs have been identified.

Are any of those racial or ethnic groups located in specific areas or neighborhoods in your community?

The 2010 Census data shows that most of the Hispanic populations are located in the census tracts in the central, southern and western parts of the City along with the area around the University. The strongest concentration occurred in the western quadrant of the City. The American Indian and Alaskan

Native populations are scattered throughout the City, but the number of American Indian and Alaskan Native households are too small to determine whether they're concentrated in a specific area.

According to Alameda County's 2020 *Regional Analysis of Impediments*, segregation between white and non-white residents has increased for every jurisdiction since 1990 except for Oakland, Berkeley, and Union City. Segregation between black and white residents has increased for every jurisdiction except for Alameda and Oakland. Segregation between white and Hispanic residents has increased for every jurisdiction. Segregation for white and Asian or Pacific Islander residents has increased for every jurisdiction except Fremont and Union City. In general, participating jurisdictions, except for the County, Berkeley, and Oakland, have low levels of segregation.

A Racially or Ethnically Concentrated Area of Poverty (R/ECAP) is a neighborhood (census tract) with a poverty rate of 40 percent or more and a racial or ethnic concentration (50 percent or more of the tract is minority). The *Regional Analysis of Impediments* identifies the Berkeley's R/ECAPs. In Berkeley, 40 percent of R/ECAP residents are white, 39 percent are Asian, and 11 percent are Hispanic. By comparison, in Oakland, 37 percent of R/ECAP residents are Hispanic, 37 percent are black, and 15 percent are Asian or Pacific Islander.

NA-35 Public Housing – 91.205(b)

Introduction

The Berkeley Housing Authority (BHA) no longer owns public housing units, as they were transitioned to Project-based Section 8 via a disposition process in 2014. The BHA Board is appointed by the Mayor of the City of Berkeley and confirmed by the City Council. BHA updated the following data for inclusion in this Plan from PIC (PIH Information Center) since the populated data from HUD was outdated.

Totals in Use

Program Type									
	Certificate	Mod-	Public	Vouchers					
		Rehab	Housing	Total	Project -	Tenant -	Speci	al Purpose Vo	ucher
					based	based	Veterans	Family	Disabled
							Affairs	Unification	*
							Supportive Housing	Program	
# of units vouchers in use	0	93	0	1,495	300	1,195	20	0	20

Table 31 - Public Housing by Program Type

*includes Non-Elderly Disabled, Mainstream One-Year, Mainstream Five-year, and Nursing Home Transition

Data Source: PIC (PIH Information Center)

BERKELEY

Note: There is no Consolidated Plan generated Table 23 for Berkeley.

Characteristics of Residents

	Program Type							
	Certificate	Mod-	Public	Vouchers				
		Rehab	Housing	Total	Project -	Tenant -	Special Purpo	se Voucher
					based	based	Veterans Affairs Supportive Housing	Family Unification Program
Average Annual Income	0	\$8,843	0	\$16,981	\$17,991	\$15,971	\$20,943	N/A
Average length of stay	0	11	0	7.5	7	8	7	N/A
Average Household size	0	1	0	1.5	1.5	1.5	1.5	N/A
# Homeless at admission	0	All	0	33	6	27	20	N/A
# of Elderly Program								N/A
Participants (>62)	0	45	0	691	138	553	0	
# of Disabled Families	0	98	0	900	180	720	20	N/A
# of Families requesting accessibility features	N/A	N/A	N/A	N/A	N/A	N/A	N/A	N/A
# of HIV/AIDS program								
participants	0	0	0	15	15	0	0	0
# of DV victims	0	0	0	3	1	2	0	0

Table 32 – Characteristics of Public Housing Residents by Program Type

Data Source:

PIC (PIH Information Center)

Race of Residents

			Р	rogram Type					
Race	Certificate	Mod-	Public	Vouchers					
		Rehab	Housing	Total	Project -	Tenant	Special P	urpose Vouche	r
					based	-based	Veterans Affairs Supportive Housing	Family Unification Program	Disable d *
White	0	26	0	404	81	323	8	0	14
Black/African American	0	64	0	978	196	781	8	0	10
Asian	0	4	0	76	15	60	0	0	0
American Indian/Alaska									
Native	0	1	0	16	3	12	1	0	1
Pacific Islander	0	1	0	21	4	16	0	0	2
Other	0	0	0	0	0	0	0	0	0

Table 33 – Race of Public Housing Residents by Program Type

Data Source:PIC (PIH Information Center)

Ethnicity of Residents

				Program Type	2				
Ethnicity	Certificate	Mod-	Public	Vouchers					
		Rehab	Housing	Total	Project -	Tenant	Special P	urpose Vouche	er
					based	-based	Veterans Affairs Supportive Housing	Family Unification Program	Disabled *
Hispanic	0	19	0	136	58	78	2	0	4
Not Hispanic	0	79	0	1,359	242	1,118	15	0	23
*includes Non-Elderly Disabl	led. Mainstrea	n One-Year.	Mainstream	Five-vear. and I	Nursing Home ⁻	Transition	1	1	

Table 34 – Ethnicity of Public Housing Residents by Program Type

Data Source: PIC (PIH Information Center)

Section 504 Needs Assessment: Describe the needs of public housing tenants and applicants on the waiting list for accessible units:

Berkeley Housing Authority (BHA) disposed of its 61 units of low income public housing and is now a voucher-only Housing Authority. Related California acquired all of the public housing units and now operates them as affordable housing. Most of these units currently receive Project-based vouchers. In the Section 8 Program, the waitlist last opened in 2010, with over 37,000 applicants (1,500 were selected randomly for the Tenant-based waitlist; 1,500 were selected randomly for the Project-based waitlist). Twenty percent of applicants indicated on their application that they were disabled. There is a lack of affordable fully accessible units, specifically with roll in showers for wheelchair-reliant individuals and others with significant mobility impairments. The Center for Independent Living, located in Berkeley and funded by the City of Berkeley, has limited funds to offer minor remodeling of current homes including rentals (ramps, grab bars, hearing and visual impaired door bells and alarms), but the demand outweighs the supply.

Most immediate needs of residents of Public Housing and Housing Choice voucher holders

The most immediate need of voucher holders is an adequate supply of affordable rental housing units for the demand of low income households that wish to participate in the Housing Choice Voucher Program in Berkeley. Even with a Payment Standard at the maximum allowable of 110 percent of the Fair Market Rent (FMR), there are still challenges with attracting landlords willing to rent to extremely low income households. For tenants needing accessible units, it is even more difficult. Finding those accessible units in the limited pool of affordable units limits options even further. BHA would like to implement a landlord retention program to attract new landlords and encourage currently participating landlords to work with BHA again. One option is piloting a damage claim program to provide funding to landlords to make repairs upon a vacancy. This would necessitate obtaining funding from outside sources, such as the City of Berkeley.

How do these needs compare to the housing needs of the population at large

There is a significant shortage of accessible housing units for households of all income ranges. Professionals earning high salaries are better able to pay higher market rents, and this drives the rental market higher in Berkeley. Data from Zumper.com shows San Francisco has the most expensive rents in the country, averaging \$4,670 for a 2-bedroom unit (<u>https://www.zumper.com/</u>). BHA's Payment Standard for a 2-bedroom unit is \$2,336 (the 4-bedroom Payment Standard is \$3,945).

Discussion

The extremely high cost rental market in Berkeley and the rest of the Bay Area poses challenges for all but the highest income households. Unfortunately, even having a Housing Choice Voucher no longer guarantees finding housing in Berkeley will be possible.

Consolidated Plan

BERKELEY

NA-40 Homeless Needs Assessment – 91.205(c) Introduction:

The City of Berkeley adopted the EveryOne Home *Plan to End Homelessness: 2018 Strategic Update* (<u>http://everyonehome.org/about/the-plan/</u>) in 2019 with a goal of broadening the City's approach to services and housing to allow for better outcomes among people with long-term homeless histories and severe disabling conditions. As required by HUD, Alameda County conducts a countywide homeless count every other year but a city-level count occurs when resources permit. The most recent comprehensive data available on Berkeley's homeless population comes from the 2019 homeless count.

In 2019 the survey found that Berkeley has 1,108 literally homeless people on any given night. HUD defines literally homeless people as those who are residing on the streets, in places not meant for human habitation, in shelters or in transitional housing programs.

The data show:

- Berkeley's total homeless population in 2019 represents 14 percent of the County's homeless population, while Berkeley has seven percent of the County's overall population (2018).
- Berkeley's homeless are mostly adults in households with no children (95 percent), while adults with no children make up 93 percent of the homeless population countywide.
- 35 percent (387 people) of homeless people in Berkeley met HUD's definition of chronically homeless—a single adult with a disability, homeless for one year consecutively or 4 or more times in 3 years. In Berkeley chronically homeless adults make up a greater portion of the homeless population (35%) than chronically homeless adults do in Alameda County as a whole (28%).
- 42percent of Berkeley's homeless have a have psychiatric/emotional conditions, compared to 39 percent countywide.
- 32 percent of Berkeley's homeless have reported alcohol and drug use compared to 30 percent of Alameda County's homeless population.
- Seven percent of Berkeley's homeless population are veterans, compared to eight percent countywide.

Homeless Needs Assessment

Population	Estimate the # of persons experiencing homelessness on a given night		Estimate the # experiencing homelessness each year	Estimate the # becoming homeless each year	Estimate the # exiting homelessness each year	Estimate the # of days persons experience homelessness
D	Sheltered	Unsheltered				
Persons in						
Households						
with Adult(s)						
and Child(ren)	51		104	47	20	Not Available
Persons in						
Households						
with Only						
Children	1		20	1	10	Not Available
Persons in						
Households						
with Only						
Adults	243	813	2,154	896	376	Not Available
Chronically						
Homeless						
Individuals	159	228	750	313	131	Not Available
Chronically						
Homeless						
Families	0	0	0	0	0	Not Available
Veterans	21	60	165	66	28	Not Available
Unaccompanied						
Child	0	0	0	0	0	Not Available
Persons with						
HIV	49	17	136	57	24	Not Available

Table 35 - Homeless Needs Assessment

Data Source Comments: Alameda County 2019 Homeless Count and Survey and City of Berkeley 1,000 Person Plan.

Indicate if the homeless population is rural:

Not Applicable. Jurisdiction has no rural homeless

If data is not available for the categories "number of persons becoming and exiting homelessness each year," and "number of days that persons experience homelessness," describe these categories for each homeless population type (including chronically homeless individuals and families, families with children, veterans and their families, and unaccompanied youth):

Berkeley's total homeless population represents 14 percent of the County's homeless population, while Berkeley has seven percent of the County's overall population (2018). Berkeley has a greater share of chronically homeless adults (35 percent). Berkeley's homeless are mostly adults in households with no children (95 percent), while adults with no children make up only 93 percent of the homeless population countywide. Thirty-five percent (387 people) of homeless people in Berkeley met HUD's definition of chronically homeless—a single adult with a disability, homeless for one year consecutively or 4 or more times in 3 years. Forty-two percent of Berkeley's homeless have a psychiatric/emotional conditions, compared to 39 percent countywide. Thirty-two percent of Berkeley's homeless report alcohol and drug use, compared to 30 percent of Alameda County's homeless population. Seven percent of Berkeley's homeless population are veterans, compared to nine percent countywide.

Race:	Sheltered:		Unsheltered (optional)
White		104	Not Available
Black or African American		269	Not Available
Asian		9	Not Available
American Indian or Alaska			
Native		5	Not Available
Pacific Islander		5	Not Available
Ethnicity:	Sheltered:		Unsheltered (optional)
Hispanic		63	Not Available
Not Hispanic		372	Not Available

Nature and Extent of Homelessness: (Optional)

Figure 1 – Nature and Extent of Homelessness

Data Source Comments:

Homeless Management Information System (HMIS) Shelter and Emergency Shelter Demographic Report for PY 2018

Estimate the number and type of families in need of housing assistance for families with children and the families of veterans.

According to the 2019 count, there were 51 people in 19 households. Two-thirds of the families reported living with a health condition.

Describe the Nature and Extent of Homelessness by Racial and Ethnic Group.

Fifty-seven percent of the homeless service users during the 2019 *Homeless Count and Survey* were African-American even though they only make up nine percent of Berkeley's general population. Twenty-nine percent were white, even though they made up 60 percent of the population

Berkeley had a much smaller percentage of Hispanic/Latino service users (12 percent) than the county as a whole (17 percent).

Describe the Nature and Extent of Unsheltered and Sheltered Homelessness.

The 2019 count found a total of 1,108 people homeless in Berkeley. This includes 813 people who were living on the streets, in abandoned buildings, storage structures, vehicles, encampments, or any other place unfit for human habitation and 295 who were living in a shelter or transitional housing.

Of the 1,108 literally homeless people, 813 or 73 percent, were living in unsheltered situations. The vast majority of unsheltered homeless are men. Seventy-three percent of the homeless population is between the ages of 25-59. Forty-nine percent of the unsheltered population had been homeless for more than a year. For more information see (add a link to the Berkeley Homeless Count Report).

Discussion:

N/A

NA-45 Non-Homeless Special Needs Assessment - 91.205 (b,d) Introduction:

The special needs population consists of persons who are not homeless but requires supportive housing and services for various reasons. This population includes (but is not limited to) persons with mental, physical, and/or developmental disabilities; the elderly and frail elderly; persons with alcohol or other drug addiction; persons with HIV/AIDS and their families; victims of domestic violence, dating violence, sexual assault, and stalking; and transitional age youth.

Describe the characteristics of special needs populations in your community:

Persons with Mental, Physical, and/or Development Disabilities

People with disabilities often have special housing requirements due to the need for accessibility, frequently fixed low incomes, and higher health care costs associated with a disability. According to the 2018 ACS population estimate, just over nine percent (9.1%) of the total Berkeley population had one or more disabilities, compared to just less than nine percent (8.6%) in Alameda County. The ACS identifies disability as having difficulty with one or more of four basic areas of functioning—hearing, vision, cognition, and ambulation—and/or difficulty performing everyday tasks such as, bathing, dressing and/or running errands.

Elderly and Frail Elderly

The 2013-17 ACS data reports that 13.5 percent of Berkeley's population is over 65, and that 23.7 percent of all Berkeley households are led by a senior householder. This is equivalent to 10,782 senior-headed households, 73.5 percent of which are owners 45.6 percent of seniors live alone and 22.2 percent of Berkeley households have one or more people over the age of 65 living in the home.

One of the main housing issues facing seniors is housing cost. From 2013-2017, more than 19 percent of senior-headed households had income levels below the federal poverty guidelines. Seniors often have fixed incomes so they have difficulty with increased rental and utility costs or housing maintenance costs. 27.4 percent of seniors in Berkeley received supplemental security income (SSI) and/or cash public assistance. According to the *Age-Friendly Berkeley* report and plan estimates from 2014 indicate that 23 percent of Berkeley residents 60 years of age and older were living under 200 percent of the federal poverty level (https://www.agefriendlyberkeley.org/).

According to the 2013-2017 ACS estimate, 73.5 percent of senior households owned homes, and 26.5 percent were renters. In terms of housing cost burden, 27.7 percent of senior homeowner households and 55.6 percent of senior renter households were overpaying for housing, which is defined as paying more than 30 percent of their income on housing costs. The *Age-Friendly Berkeley* plan, identifies housing as a specific area of importance with three of the top 10 concerns for Berkeley adults 60 years of age and older being 1) affordable housing, 2) being able to maintain their home, and 3) being able to stay in their home.

Also according to the ACS 2013-2017 data, seniors also have a higher rate of disability that increases as people age, with 16.7 percent of persons 65 to 74 years of age and 42.4 percent of persons 75 years and over having a disability, compared to the total population at nearly nine percent (8.6%). Ambulatory and independent living difficulties are most common within the senior population. Between 2013 and 2017, 15.5 percent of all elderly households had ambulatory difficulty and 13.2 percent had an independent living difficulty or limitation.

Among the goals that Berkeley identified in the Alameda County *Regional Analysis of Impediments to Fair Housing Choice* is to "support shared housing opportunities for seniors and other special needs populations." To accomplish this, the City of Berkeley will consider programs to match seniors with underutilized living space with appropriate homeseekers on a voluntary basis. The *Age-Friendly Berkeley* webpage already notes that programs such as this are currently under consideration with UC Berkeley students and can serve a dual purpose of 1) providing seniors with minor non-medical assistance and supplemental income and 2) providing homeseekers with an affordable shared housing unit. In addition, shared rental housing can be an appropriate way to increase housing affordability for seniors and nonsenior low-income single individuals or small households. Shared housing programs could be administered directly by the City of Berkeley or by contract with local fair housing service providers. While there are not currently resources available, this is an identified priority.

Persons with Alcohol or Other Drug Addictions

Comprehensive local data on the number of people with alcohol and other drug addiction is not available. However, the 2016 *National Survey on Drug Use and Health* (<u>https://nsduhweb.rti.org/respweb/homepage.cfm</u>) estimated that seven and a half percent of the American population ages 12 or older have substance use disorder. If this statistic is accurate for Berkeley, approximately 8,804 people (based on ACS 2015 population data) have substance use disorder. The survey also estimated that 47.8 percent of current alcohol drinkers participated in binge drinking of alcohol at least once in the 30 days prior to the survey and 24.9 percent of those binge alcohol users were heavy drinkers. Estimates of self-reported alcohol and other drug addictions among the homeless population are mentioned above.

Victims of Domestic Violence, dating violence, sexual assault, and stalking

The City has seen an increase in domestic violence-related calls for assistance to the Berkeley Police Department. From 2009-2016, there was an average of 169 domestic violence-related calls per year while the most recent data (2017-2018) shows an average of 224 domestic violence-related calls per year (State of California Department of Justice, <u>http://oag.ca.gov/crime/cjsc/stats/domestic-violence</u>). The increase likely means that more individuals and families will require housing assistance in order to safely relocate.

From the last comprehensive City of Berkeley *Homeless Count and Survey* from 2019, families were asked about their experience with domestic violence. Among homeless adults with minor children in

Page 71 of 227

Berkeley, 40 percent reported family/domestic violence, compared to five percent of all survey respondents. Additionally, 25 percent of respondents in the city of Berkeley reported a history of ever experiencing physical, emotional, or sexual abuse by a relative or by a person with whom they have lived, such as a spouse, partner, sibling, parent, or roommate, compared to 26 percent of respondents countywide.

What are the housing and supportive service needs of these populations and how are these needs determined?

The primary need for Non-Homeless Special Needs populations is for housing that is subsidized deeply enough to be affordable at extremely low income levels. Many seniors and people with disabilities have some form of income from the Social Services Administration, which, as described in the Housing Market Analysis, is simply not sufficient to pay for market-rate or much of the affordable housing in Berkeley. Despite Social Security Income increasing over one percent (1.6%) in January 2020 from 2019 levels (https://www.ssa.gov/oact/cola/SSI.html), the cost of living adjustment is not enough to match Berkeley's region. According to the Bureau of Labor Statistics (https://www.bls.gov/regions/west/newsrelease/consumerpriceindex_sanfrancisco.htm), the consumer price index for the San Francisco-Oakland-Hayward area in October 2019 increased by three percent from 2018 and is anticipated to follow this trend in 2020. Even those who do not require supportive housing (meaning affordable housing with connected supportive services) need affordable housing.

Other needs include:

- Home rehabilitation for health and safety needs and accessibility;
- Supportive services that include enough flexibility in type, intensity, and duration to support people to stay stably housed;
- Services that help people who are eligible to access entitlements such as SSI and Medi-Cal, to increase their housing and service options; and
- Education and employment programs which help people increase their income.

These needs are evidenced by applications for funding from local non-profit agencies providing services to the special needs populations listed above. The City's last major planning initiative for homeless and special needs housing was the adoption of the update to the EveryOne Home Plan and an analysis of homeless needs presented to City Council in April 2019.

Discuss the size and characteristics of the population with HIV/AIDS and their families within the Eligible Metropolitan Statistical Area:

Human Immunodeficiency Virus (HIV) is an infection that causes Acquired Immunodeficiency Syndrome (AIDS). According to the Center for Disease Control (<u>https://www.cdc.gov/hiv/statistics/overview/ataglance.html)</u> more than 1.1 million people in the

United States over the age of 13 are currently living with HIV/AIDS. In general, HIV/AIDS is continuing to

Page 72 of 227

increase in minorities, especially African Americans and Latino populations. Disproportionate rates of HIV in these minority groups leads to an even more disproportionate rate of AIDS for these same groups. HIV/AIDS primarily affects men who engage in male-to-male sexual contact and women who engage in heterosexual sex, and intravenous/injection drug use.

In Berkeley HIV/AIDS infections and death are decreasing. The rate of new AIDS cases occurring annually in Berkeley has fallen steadily over the last decade. The Berkeley *2018 Health Status Report* (https://www.cityofberkeley.info/uploadedFiles/City_Manager/Press_Releases/2018/2018-healthstatus-report-berkeley.pdf) indicates that Berkeley's rate of new cases continues to meet the Healthy People 2020 goal of fewer than 13 new cases per 100,000 population annually. Berkeley's 2018 Health Status Report states due to better treatment, people with HIV are living longer, and the overall number of people living with HIV is increasing. Berkeley has a higher rate of persons living with HIV than Alameda County and California. Antiretroviral drugs account for the reduction in number of HIV cases that progress to AIDS and for the decline in deaths attributable to AIDS.

Discussion:

Alameda County Housing and Community Development administers the allocation of Housing Opportunities for Persons with AIDS (HOPWA) funds on behalf of the City of Oakland for the metropolitan area which includes Berkeley. Over the years, Berkeley has provided Housing Trust Fund funding to projects which include HOPWA units targeted to people living with HIV/AIDS, including to the University Neighborhood Apartments, Oxford Plaza, UA Homes, and Grayson Street Apartments projects.

NA-50 Non-Housing Community Development Needs - 91.215 (f)

Describe the jurisdiction's need for Public Facilities:

The City of Berkeley's General Plan adopted several policies and actions which addressed the City's need for public facilities. Some of these policies and actions include the following:

- Ensure neighborhoods are well served by community services and facilities such as parks, schools, child-care facilities, and religious institutions;
- Establish a network of community centers including school sites, neighborhood resource centers, and City facilities that offer community services such as child care, health care, and recreational programs;
- Create new open space and recreational resources throughout Berkeley and preserve, maintain, and repair the City's existing open space and recreational resources and facilities; and
- Provide properly staffed and equipped fire stations and engine companies.

How were these needs determined?

The City's General Plan was developed through many community meetings, public workshops, and the efforts of City Council, Planning Commission, and City staff. During the drafting of the Consolidated Plan, there were several community meetings in which the need for public facilities and their maintenance were discussed. For instance, the City's three senior centers were built in 1977, 1979, and 1980 and had not been renovated after 30 years of intensive use until recently using, in part, CDBG funding. These public facilities are critical infrastructure for the delivery of public services, and emergency shelter, and are therefore a high priority. Although the City prioritizes its CDBG resources to support public services, it has allocated funds for system upgrades at the senior centers along with the rehabilitation of community centers and the public health clinic.

Describe the jurisdiction's need for Public Improvements:

The City's need for public improvements is described in the City's *Capital Improvement Program*, available online at <u>http://www.cityofberkeley.info/CIP/</u>. Capital improvements include streets, transportation, storm drains, sidewalks, sanitary sewer, parks and marina, information technology, City facilities, equipment, fleet and other infrastructure.

How were these needs determined?

These needs were determined by the City Manager and adopted by City Council during the biennial budget process. The biennial budget cycle begins with the development of the Budget Development instructions, including policy directives. The City Manager reviews and evaluates the baseline budgets and supplemental requests to determine whether they fulfill City Council goals and objectives, improve management effectiveness and service delivery, or increase productivity.

Page 74 of 227

The City Manager then develops a balanced budget proposal for submission to the Mayor and City Council. Copies of the proposed budget are distributed to all Boards, Commissions, City Departments, and made available to the general public. City Council then holds public meetings to discuss the proposed budget, including at least two formal public hearings.

Describe the jurisdiction's need for Public Services:

The City has historically funded a wide variety of public services for Berkeley's diverse population. Supporting public services will continue to be a high priority for the City. These services could include, but are not limited to, the following:

- Homeless services
- Senior services
- Disabled services
- Legal/advocacy services
- Youth services
- Transportation services
- Substance abuse services
- Services for battered/abused spouses
- Employment training
- Childcare services
- Health services
- Mental health services
- Fair housing related services

How were these needs determined?

The City has historically funded a wide array of public services based on community input. The vast majority of public services are funded with local sources, including General Fund, instead of federal funds. For public services funded with local sources, the needs are determined by the same process outlined above for public improvements. For public services funded with federal funding, the needs are determined by public hearings, commission review, consultation with local non-profit agencies providing the services, and client-level surveys.

Housing Market Analysis

MA-05 Overview

Housing Market Analysis Overview:

The purpose of the Market Analysis is to provide a clear picture of the environment in which the City will administer its CDBG, HOME, and ESG programs over the course of this Consolidated Plan. In conjunction with the Needs Assessment, this chapter will provide the basis for the Strategic Plan and the programs and projects to be administered. Most of the data tables in this section are populated with default data developed by the Census Bureau for HUD based on 2011 – 2015 American Community Survey (ACS) Census. Other sources are noted throughout the Plan.

The Market Analysis includes the following sections:

- Number of Housing Units
- Cost of Housing
- Condition of Housing
- Public and Assisted Housing
- Homeless Facilities and Services
- Special Needs Facilities and Services
- Barriers to Affordable Housing
- Non-Housing Community Development Assets
- Needs and Market Analysis Discussion

Note: There is no Consolidated Plan generated Table 28 – 30 for Berkeley.

MA-10 Number of Housing Units – 91.210(a)&(b)(2)

Introduction

Based on the 2013-2017 American Community Survey (ACS) data, there are 45,515 occupied households in the City with a total of 49,137 housing units. Single-units, both detached and attached structures, comprise 46.2 percent of the City's housing units. Multi-unit structures of two to four units make up 20 percent of total households, while structures with five to 19 units comprise 18 percent, and structures of 20 or more make up 15.5 percent. At the time of the ACS data collection, less than half of one percent (0.3%) of households were mobile homes, however the City estimates that this number may have grown as a result of increasing housing instability. The 2019 *Homeless Count and Survey* conducted by Applied Survey Research on behalf of the City, as a part of Alameda County's EveryOne Home effort, estimated that 20 percent of the unsheltered population is living in RVs (161 individuals).

According to Berkeley's Planning Department annual reports to California's Department of Finance, Berkeley's new housing units completed since 2014 include the following:

				number of affordable
YEAR	SFH	2-4 units	5+	units
2018	60 (53 are ADUs)	10	161	13
2017	45	11	502	167
2016	17	4	226	14
2015	5	2	138	NA
2014	20	4	139	NA

Figure 2 - Projects with Building Permits Finaled in Reporting Year

Source: CA Dept of Finance Annual Reports (2018)

Notes: Accessory Dwelling Units (ADUs) tracked in 2018, but not in previous years. Affordable Housing not tracked before 2016.

The recent increase in the construction of Accessory Dwelling Units (ADUs), which Berkeley first clearly tracked in 2018, may reflect state and local legislation that went into effect in 2017 to ease land use restrictions and encourage ADU development. Berkeley City Council is considering additional programmatic investment to encourage ADU construction, as well as an amnesty program to incentivize the legalization of existing but unpermitted ADUs to increase the supply of overall units.

Most of Berkeley's buildings were constructed between 1875 and 1940. Densities are greatest in the areas close to the University campus and Downtown, where there are multi-unit apartment buildings and large single-family homes converted to rooming houses or apartments. Density can also be found along the main arterials of the city in both older and new apartment buildings. The majority of the city is characterized by small lots with one to four units.

Page 77 of 227

According to the 2015-2023 Housing Element (https://www.cityofberkeley.info/housingelement/), the City of Berkeley has capacity for approximately 5,328 new units on underutilized parcels throughout the City. The City identified four main areas with the greatest potential for new units and a track record of units being built. These are the downtown area, the southside area, the commercial corridors, and vacant lots in the residential districts. For the period 2014-2022, the City estimates that the capacity for 997 units can be built in the downtown, 430 units in the Southside, 1,794 units in the commercial corridors, and 237 units in the residential districts.

All residential properties by number of units

Number	%
21,585	43%
1,880	4%
9,495	19%
8,820	18%
7,765	16%
130	0%
49,675	100%
	21,585 1,880 9,495 8,820 7,765 130

Data Source: 2011-2015 ACS

	Owners		Renters		
	Number	%	Number	%	
No bedroom	135	<1%	3,455	13%	
1 bedroom	1,290	7%	10,485	40%	
2 bedrooms	5,510	28%	8,440	32%	
3 or more bedrooms	12,640	65%	3,960	15%	
Total	19,575	100%	26,340	100%	

Unit Size by Tenure

Table 37 – Unit Size by Tenure

Data Source: 2011-2015 ACS

Describe the number and targeting (income level/type of family served) of units assisted with federal, state, and local programs.

Under the City of Berkeley's Housing Trust Fund (HTF), the City of Berkeley has assisted the development of 54 properties consisting of 1,331 rental housing units and 107 homeownership units. Of the 1,331 rental housing units, 68 percent of the units serve extremely low and low income families and individuals; 35 percent are designated specifically for extremely low and low-income seniors; and 20 percent serve a targeted special needs population, including formerly homeless, people with physical and/or development disabilities, people with AIDS and Transition-Aged Youth. Of the 107

OMB Control No: 2506-0117 (exp. 06/30/2018)

HTF-funded homeownership units, 71 must be occupied by low- to moderate-income families and individuals. Each homeownership unit is subject to a regulatory agreement which requires long-term affordability and restricts resale of the affordable unit to another low income first-time homebuyer during the affordability period.

Since the inception of the HTF in 1990, the City has invested over \$50 million, including the City's allocation of federal HOME and CDBG funds, former redevelopment funds, City general funds and other local sources of funding. The City's investment has enabled local nonprofit project sponsors to secure over \$208 million in other financing, including low income housing tax credits, state Multifamily Housing Program funds, and in a few projects, federal New Markets Tax Credits. The majority of the City-assisted housing projects is 100 percent affordable and meets the deepest affordability levels per the City's Housing Trust Fund guidelines. Under the City's guidelines, project sponsors are required to set aside at least 60 percent of all the units for extremely low and very low income households, including a 20 percent set-aside for families and individuals who are extremely low-income.

Berkeley has made significant strides in expanding local funds to address the needs of displaced residents and the region's increasingly unaffordable housing prices. Since the previous submission of the City's Consolidated Plan, Berkeley voters approved three new sources of revenue to focus on affordable housing and programs addressing homelessness. Alameda County also created new affordable housing funding programs through which Berkeley has access to additional funding.

Berkeley's Measure U1 was passed in 2016 as a business license tax ordinance to permanently increase the gross receipts tax on owners of five or more residential units from just over one percent (1.081%) to nearly three percent (2.880%). While tax proceeds are deposited in the City's general funds, the City is required to consider the Housing Advisory Commission's recommendations for the use of funds to increase affordable housing and protect Berkeley residents from homelessness. Since its passage, Measure U1 has resulted in nearly \$11 million in additional tax revenue. The City has committed funds to anti-displacement programs at community based organizations, the new Small Sites loan program, affordable housing predevelopment loans, and a housing planning grant for the Berkeley Unified School District.

With \$1 million set aside from Measure U1 funds collected in 2017, 2018 witnessed the start of Berkeley's Small Sites Program, focused on the acquisition and renovation of small, multifamily rental properties with up to 25 units. In 2019 the City awarded \$950,000 in Small Sites Program funds to the Bay Area Community Land Trust for the renovation of the eight unit Stuart Street Apartments, targeted for Berkeley Residents making up to 80 percent of Area Median Income.

In November 2018, Berkeley voters approved Measure O and Measure P. Measure O authorizes the issuance of \$135 million of general obligation bonds to finance the acquisition and improvement of real property for the purpose of constructing, rehabilitating, or preserving affordable housing for low-, very low-, median-, and middle- income individuals and working families, including teachers, seniors, veterans, homeless students, people of with disabilities, and other vulnerable populations. Measure P increases the tax on the transfer of real property from one and a half percent to two and a half percent

Consolidated Plan

for property sales and transfers over \$1.5 million to fund general city purposes and the establishment of a homeless services panel. Measure P will likely yield \$6 to \$8 million per year and has stated goals that include funding the rehousing of homeless individuals, as well as mental health needs and other wrap around services.

The City is planning on an initial issuance of Measure O bonds totaling \$30 million in early 2020. The City Council decided to make those funds available through the Housing Trust Fund program guidelines. Measure O and other available funds, including the City's balance of HOME funds, will go two affordable housing projects with existing fund reservations—2012 Berkeley Way and 1601 Oxford Street—and additional projects selected in a 2019 Request for Proposals process. When completed, 1601 Oxford Street will be a 37-unit rental housing facility primarily for low income seniors and homeless households and 2012 Berkeley Way will include 142 permanent affordable housing units, for very low-income and formerly homeless families and individuals, as well as 32 men's shelter beds and 12 beds for homeless veterans.

In the 2016 election Alameda County passed Measure A1, a \$580 million bond to expand and preserve affordable housing options for renters and homeowners. The bond allows expenditures for down payment assistance, housing preservation loans, homeowner development programs, and the development of new affordable housing. The City received an allocation of about \$15 million in A1 funds, which it awarded to Grayson Apartments (22 affordable units) and 2012 Berkeley Way (described above). Berkeley projects were also able to compete for funds in a North County pool, and the Berkeley Way and 1601 Oxford projects also received A1 funds.

Provide an assessment of units expected to be lost from the affordable housing inventory for any reason, such as expiration of Section 8 contracts.

No units are expected to be lost. As required by the State in its Housing Element, the City identified five developments containing 297 restricted units as being at risk since they are in annual renewals of their Section 8 contracts and have no other restrictions on their affordability. However, most of these properties are owned by mission-oriented non-profit organizations and the City does not have any evidence that the owners of any of these properties have any intention of converting to market rate. Of course, all of these properties would be at risk in the event of federal policy changes that reduced or eliminated Section 8 subsidies for these properties. The City informally monitors the status of these developments:

- Bonita House 2 restricted units;
- Lawrence Moor Manor 46 restricted units;
- Stuart Pratt Manor 44 restricted units;
- Redwood Gardens 169 restricted units; and
- Rosewood Manor 36 restricted units.

Does the availability of housing units meet the needs of the population?

Despite the City's commitment to investing in affordable housing, and the many projects and programs that the City has supported, there is not enough affordable housing to meet the needs of the population in Berkeley, throughout the Bay Area and in coastal California. In the November 2018 Measure O ballot language, the City set a goal of achieving 10 percent reserved affordable housing by 2030. The combined funds of Measures U1, O, P and the existing Housing Trust Fund seek to meet this new goal by leveraging county, state and federal funds.

The Bay Area, including Berkeley, has some of the highest housing costs in the country. Real estate website Zillow.com, using data from September 30, 2019, estimates the median rent price in Berkeley to be \$3,775, which is higher than the San Francisco-Oakland-Hayward Metro Median of \$3,400. Using additional data from that time period, Zillow.com lists Berkeley's median listing price for single family homes is at \$998,000, and the median purchase price is actually \$1,256,000. These prices do not reflect a market that includes homes easily within reach for those working minimum wage jobs or extremely low, very low, and low income households. The jump in price from the listing price to the purchase price reflects multiple bids and a competitive market.

Part of the challenge contributing to the high cost and housing demand is that the regional housing supply has not grown to meet the regional job economy. According to the San Francisco Planning Urban Research Association (SPUR), as of early 2016, the Bay Area economy had added 480,000 private-sector jobs over the previous five years, but only 50,000 housing units.

In addition to the ongoing needs for housing for extremely low, very low, and low income households, there is evidence that housing is becoming unaffordable for even households above low income levels. As one example of the local affordability issues, it is very difficult to find housing units for rent at HUD's Fair Market Rents (FMR) in Berkeley, impacting the City's Shelter Plus Care program and the Berkeley Housing Authority's (BHA) Housing Choice Voucher program. BHA reports a 49 percent success rate in leasing up. This means that only 49 percent of vouchers issued in the past 12 months were able to find a unit in Berkeley. The City has also heard from the BHA and social services providers that there are not enough accessible units which are affordable, even for Housing Choice Voucher holders.

New housing developments along the traditional downtown retail corridors are providing market rate housing for higher income residents. Several multi-unit housing projects have recently been entitled or begun construction, including the 12-story apartments at 1951 Shattuck Avenue with 156 units, the Logan Park Apartments at 2352 Shattuck Avenue (204 units), the 2067 University Avenue project with 99 units, and the Aquatic Shattuck at 2628 Shattuck Avenue with 78 units and 2,000 square feet of retail. Each of these projects are anticipated to lease up quickly, with strong demand driven by regional economic growth as well as the increasing student population at UC Berkeley. As of September 2019, there are 2,458 additional housing units (in 36 distinct projects) in the development pipeline (currently under construction, or seeking approval of building permits or land use permits). This represents an eight percent increase from the number of units that were entitled or under construction as of December 2018 (2,268).

Describe the need for specific types of housing:

The 2013-2017 ACS data shows that 42.3 percent of all occupied households (of 45,515 households) in the City are paying too much for their housing costs. A closer look at the data shows the burden is greater for renters (56.1 percent) than owners with mortgages (35.1 percent). This shows the City has a large need for affordable rental units.

As mentioned above, affordable and accessible units have been identified as a need by the BHA. The vast majority of units housing current Section 8 program participant households are 1- and 2-BR units (approximately 80 percent). The remaining 20 percent of the housing stock utilized by our participating households are Studios (nine percent); 3-BRs (10 percent); and 4 BR units (two percent). This aligns with the City's current rental housing stock with about 53 percent of it consisting of studios and one-bedrooms, although many of them do not have rents affordable at HUD's FMR and thus not available to Housing Choice Voucher holders.

Discussion

Affordable housing units of all types are needed to meet local housing needs.

MA-15 Housing Market Analysis: Cost of Housing - 91.210(a) Introduction

The very high cost of housing is Berkeley's most critical housing issue and creates the most pressing housing need. Data in this section below show that the median home value increased two percent from 2009 to 2015, and the median contract rent rose 23 percent during this same time period. While this data reflects valuations for those years, it does not reflect the current housing market, where market resale prices have far exceeded older home tax valuations. According to Zillow.com, the median sales price percent change from December 2013 to September 2019 actually demonstrated a 42 percent increase. Similarly, Zillow.com's December 2013 to September 2019 median rental data demonstrates an 18.1 percent increase in rent. These increases far outpace the cost of living.

While incomes have increased, they have not kept pace with housing costs. According to the National Housing Conference's 2018 *Paycheck to Paycheck* report (https://www.nhc.org/wpcontent/uploads/2019/04/P2P2018_Final.pdf) within Metro rankings, the San Francisco-Oakland-Hayward metropolitan area (which includes Berkeley) is now the most expensive rental market in the nation, and the most expensive ownership market. A 2019 study by the San Francisco Bay Area Planning and Urban Research Association (SPUR) with the Concord Group (https://www.spur.org/news/2019-02-21/how-much-housing-should-bay-area-have-built-avoid-current-housing-crisis) found that since 2000, the Bay Area should have added 1.05 million housing units. Instead, only 380,000 units were built during this time — 316,000 market rate and 42,000 subsidized affordable units. This means the region fell short by 700,000 housing units. The study additionally found that since the 1990s, the Bay Area's median income has grown rapidly from close to \$60,000 per year to close to \$90,000 (unadjusted for inflation in 2018). While the region became 50 percent wealthier, with the majority of those with higher incomes arrived from outside the region and wealthier new residents outcompeted existing residents in the constrained housing market. This fast paced competition has led to the conditions demonstrated in the Needs Assessment section of this document, particularly in regards to Housing Cost Burdens.

Cost of Housing

	Base Year: 2009	Most Recent Year: 2015	% Change
Median Home Value	724,100	741,900	2%
Median Contract Rent	1,058	1,303	23%

Table 38 – Cost of Housing

Data Source: 2005-2009 ACS (Base Year), 2011-2015 ACS (Most Recent Year)

Rent Paid	Number	%
Less than \$500	2,705	10.3%
\$500-999	5,825	22.1%
\$1,000-1,499	8,245	31.3%
\$1,500-1,999	5,265	20.0%
\$2,000 or more	4,290	16.3%
Total	26,330	100.0%

Data Source: 2011-2015 ACS

Table 39 - Rent Paid

Housing Affordability

% Units affordable to Households	Renter	Owner			
earning					
30% HAMFI	2,340	No Data			
50% HAMFI	5,590	225			
80% HAMFI	11,430	445			
100% HAMFI	No Data	834			
Total	19,360	1,504			
Table 40 – Housing Affordability					

Data Source: 2011-2015 CHAS

Monthly Rent

Monthly Rent (\$)	Efficiency (no bedroom)	1 Bedroom	2 Bedroom	3 Bedroom	4 Bedroom
Fair Market Rent	1,540	1,855	2,329	3,219	3,946
High HOME Rent	1,369	1,468	1,763	2,028	2,243
Low HOME Rent	1,017	1,090	1,307	1,510	1,685

Table 41 – Monthly Rent

Data Source: HUD FMR and HOME Rents





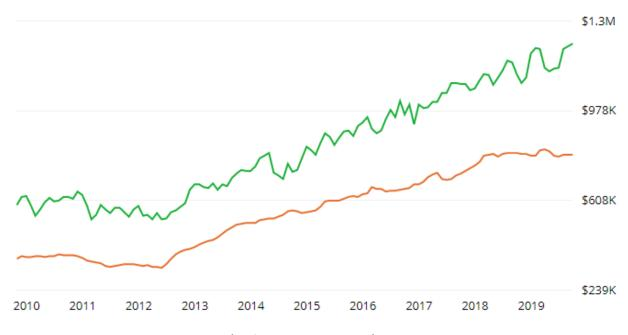


Figure 3 - Median Home Sales Price (all for sale home types), Berkeley and Alameda County, 2010-2019 Source: https://www.zillow.com/berkeley-ca/home-values/

Sep 2019 — Berkeley \$3,847/mo — Alameda County \$3,267/mo

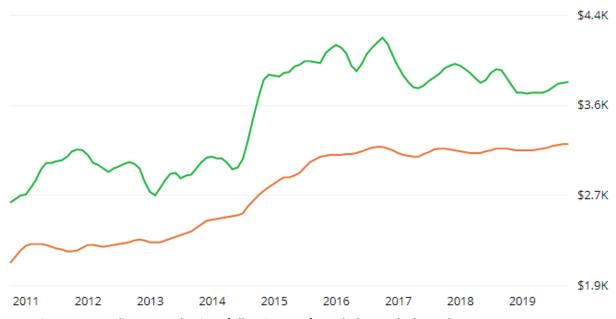


Figure 4 - Median Rental Prices (all unit types), Berkeley and Alameda County, 2010-2019 Source: <u>https://www.zillow.com/berkeley-ca/home-values/</u>

Consolidated Plan

Is there sufficient housing for households at all income levels?

There is probably not sufficient housing for households at all income levels, evidenced by Berkeley being situated within the metro area with the nation's highest rents and home prices combined with a historically low vacancy rate.

How is affordability of housing likely to change considering changes to home values and/or rents?

Given recent trends in the Bay Area, it is likely that home values and rents will continue to increase. Berkeley's homeownership market remains particularly stable and attractive. Despite Zillow.com's 2019 predictions that foreclosures will be a factor impacting home values in the next several years, in Berkeley 0.0 homes are foreclosed per 10,000, which is lower than the San Francisco-Oakland-Hayward Metro value of 0.1 and lower than the national value of 1.2 (<u>https://www.zillow.com/berkeleyca/home-values/</u>). Mortgage delinquency, a frequent indicator of potential foreclosure is a fraction of one percent (0.2%) in Berkeley, compared to the national value of just over one percent (1.1%). Nationally, as a result of the recession, home values fell by more than 20 percent from their peak in 2007 until their trough in late 2011, with many homeowners now underwater on their mortgages. Dips in home values adjusted relatively quickly after the recession in Berkeley and remain high. The percent of Berkeley homeowners underwater on their mortgage is less than one percent (0.9%), which is lower than San Francisco-Oakland-Hayward Metro at almost three percent (2.7%). This homeowner resiliency is a byproduct of high wage earners currently holding the recently sold market rate homes within Berkeley, with the continually increasing prices discussed in the prior section (\$1.26 million median sales price in September 2019).

Rental stock in Berkeley, both market rate and affordable, will significantly increase if currently entitled projects are occupied in the next two years, but the demand will remain high. As mentioned in the Needs Assessment, the University of California at Berkeley increased student enrollment by 11,000 students from original projections of enrollment from 2005-2020. The influx of students from 2005-2020, which is far greater in number than newly constructed university housing units, will continue to impact competition for rental units within the City.

Trends in regional job growth additionally point to sustained or increasing housing costs. According to the Center for the Continuing Study of the California Economy (<u>http://www.bayareaeconomy.org/bayareae-job-watch-33/</u>), a program of the Bay Area Council Economic Institute, 2018 Bay Area labor force participation rates were at record levels as residents who had previously dropped out of the workforce found eager employers. Job growth is continuing despite the lack of affordable housing, and the region has seen a notable increase in out migration (a result of the high housing costs) and an increase in high wage foreign migration.

How do HOME rents / Fair Market Rent compare to Area Median Rent? How might this impact your strategy to produce or preserve affordable housing?

Berkeley's Area Median Rents are higher than the HOME rents and Fair Market Rents. Services providers have difficulty identifying units for Shelter Plus Care certificate holders within Berkeley. In addition, Area Median Rents are continuing to rise.

The annual Average Market Rents table produced by the City's Berkeley Rent Stabilization Board shows the average market rents for new tenancies in units subject to rent stabilization from 1998 to 2018. The table showing median rents for new tenancies for 2018 is below

(<u>General/INFO_Market%20Medians%20Report%20for%20Q3%20and%20Q4%20of%202018.pdf</u>). The City's affordable housing strategy has and continues to emphasize producing and preserving affordable housing.

				2018	(new tenai	icies)		A MARINE		
	1 st Q	2018	2nd Q	2018	3rd Q	2018	4 th Q	2018	12/31/201	8 (Year)
#BR	Rent	#Units	Rent	#Units	Rent	#Units	Rent	#Units	Rent	#Units
Studio	\$1,600	135	\$1,800	328	\$1,895	344	\$1,798	102	\$1,800	999
1 BR	\$1,950	223	\$2,295	592	\$2,195	590	\$2,150	171	\$2,195	1,646
2 BR	\$2,504	116	\$3,150	574	\$2,900	401	\$2,800	116	\$2,990	1,287
3 BR	\$3,150	20	\$4,066	113	\$3,900	75	\$3,438	16	\$3,900	241

Figure 5 – 2018 New Tenancies

Source: Market Medians: January 1999 through December 2018, Berkeley Rent Stabilization Board Report, March 21, 2019

Discussion

In addition to rising housing costs, Berkeley has experienced rising costs for producing affordable housing. According to the 2019 International Construction Market Survey by Turner and Townsend (http://www.turnerandtownsend.com/en/perspectives/international-construction-market-survey-2019/#), the Bay Area currently has the most expensive constructions costs in the nation, with the average construction cost per square foot at \$416. The next most expensive city is New York, at an average of \$368 per square foot. Especially given the limited amount of HOME funding the City now receives, these high development costs require developers to pursue multiple, highly competitive sources of funding which can take years to assemble. New State of California housing programs, new County funds, and new local funds have dramatically improved the affordable housing funding climate in the past few years, but high costs and assembling multiple sources still remain challenging for local affordable housing for the City. The City does not receive enough HOME funds to fund new construction at the needed levels, and smaller rehabilitation projects are often not feasible due to HOME rehab scope and affordability requirements. Federal waiver of commitment deadlines and having local bond funds

BERKELEY

available for a pipeline of projects have helped greatly. When the deadlines are reinstated, the City may need to explore using HOME funds for Tenant Based Rental Assistance to avoid the risk of recapture.

MA-20 Housing Market Analysis: Condition of Housing – 91.210(a) Introduction

As previously mentioned, most of Berkeley's buildings were constructed between 1875 and 1940 with almost half of all Berkeley's housing stock consisting of single-family units. Of the multi-family units, 7,765 units (or 16 percent) are in buildings with 20 or more units. The age of the housing stock in Berkeley is much older when compared to other areas. Ninety-four percent of Berkeley's housing stock was built before 1979, compared to 81.1 percent in neighboring Oakland (http://www.acphd.org/media/500604/health,%20housing%20in%20oakland.pdf). Despite the prevalence of older units in Berkeley, the City's housing stock is in very good condition. This is likely due to the amount of owner-occupied units, single-family units, and high property values.

Over time the City has implemented a variety of programs to upgrade the quality of housing units in the City, including home rehabilitation loan programs and the Rental Housing Safety Program. Based on the experience with these programs, the rapid increase in property values in Berkeley over the last decade coupled with the availability of home equity loans for home rehabilitation, the City believes a very small number of housing units in Berkeley have significant rehabilitation needs.

Definitions

The City of Berkeley uses HUD's Housing Quality Standards (HQS) to define "standard condition" for units in the rental assistance programs. HQS consists of the following thirteen performance requirements: sanitary facilities; food preparation and refuse disposal; space and security; thermal environmental; structure and materials; interior air quality; water supply; lead-based paint; access; site and neighborhood; sanitary condition; and smoke detectors. For example, the dwelling unit must have suitable space and equipment to store, prepare, and serve food in a sanitary manner in order to satisfy the performance requirement for food preparation and refuse disposal.

This table displays the number of housing units, by tenure, based on the number of "conditions" the units has. Selected conditions are similar to housing problems in the Needs Assessment and are 1) lacks complete plumbing facilities, 2) lacks complete kitchen facilities, 3) more than one person per room, and 4) cost burden greater than 30 percent. The table also calculates the percentage of total units that the category represents.

Condition of Units

Condition of Units	Owner-	Occupied	Renter-Occupied		
	Number	%	Number	%	
With one selected Condition	5,720	29%	12,985	49%	
With two selected Conditions	75	0%	765	3%	
With three selected Conditions	0	0%	120	0%	
With four selected Conditions	0	0%	0	0%	
No selected Conditions	13,790	70%	12,465	47%	
Total	19,585	99 %	26,335	99%	

Data Source: 2011-2015 ACS

Table 42 - Condition of Units

Year Unit Built

Year Unit Built	Owner-	Occupied	Renter-Occupied		
	Number %		Number	%	
2000 or later	325	2%	2,210	8%	
1980-1999	895	5%	2,505	10%	
1950-1979	2,905	15%	10,570	40%	
Before 1950	15,465	79%	11,055	42%	
Total	19,590	101%	26,340	100%	

Data Source: 2011-2015 CHAS

Table 43 – Year Unit Built

Risk of Lead-Based Paint Hazard

Risk of Lead-Based Paint Hazard	Owner-Occupied		Renter-Occupied	
	Number	%	Number	%
Total Number of Units Built Before 1980	18,370	94%	21,625	82%
Housing Units build before 1980 with children present	473	2%	159	1%

Table 44 – Risk of Lead-Based Paint

Data Source: 2011-2015 ACS (Total Units) 2011-2015 CHAS (Units with Children present)

Vacant Units

	Suitable for	Not Suitable for	Total
	Rehabilitation	Rehabilitation	
Vacant Units	Not Available	Not Available	Not Available
Abandoned Vacant Units	Not Available	Not Available	Not Available
REO Properties	Not Available	Not Available	Not Available
Abandoned REO Properties	Not Available	Not Available	Not Available

Table 45 - Vacant Units

Data Source Comments: Data not available.

Vacancy Rates

The original Vacant Units Table above generated by HUD using CHAS data does not include any information on vacancy rates. Information from the 2015 Housing Element including available data is represented below.

Because of the high cost of and high demand for housing in Berkeley, vacant and abandoned units have not been a common problem. The City does not track which units are suitable for rehabilitation and which are not. The Planning & Development Department reports anecdotally that virtually any property in Berkeley can be rehabilitated because of the demand and high market prices for housing. Vacancy rates in Berkeley were relatively level at around four percent from 1970-2000 and increased to seven percent in 2010 according to the decennial census.

Since the Bay Area's rapid recovery from the recession, vacancy rates have dropped throughout the region. According to the 2013-2017 ACS 5-year estimates, Berkeley has a homeowner vacancy rate of 0.3 percent and a rental vacancy rate of 2.8 percent. Another data source, The *Comprehensive Housing Market Analysis for Oakland-Hayward-Berkeley* by HUD, based on the end of 2016 (https://www.huduser.gov/portal/publications/pdf/OaklandCA-comp-17.pdf), estimated the rental vacancy rate to be at nearly three percent (2.7%) and the sales housing market with an overall estimated vacancy rate of just over half a percent (0.6%).

In many urban areas, a "normal" vacancy rate is about two percent for owner-occupied housing, six to seven percent for rental housing, and about five percent overall. Although it is difficult to pinpoint what an acceptable vacancy rate is, an internet search of "normal vacancy rate" finds numerous references in real estate reports, housing studies, academic research, and other documents to a "normal" vacancy rate for a housing market in balance as being about five percent overall, two percent for ownership housing, and six or seven percent for rental housing. Many ordinances use a five percent long-term vacancy rate as the measure of a healthy rental market.

Occupied Housing Units and Vacancy Rates, 1970 to 2010								
1970 1980 1990 2000 2010								
Number of Housing Units	46,160	46,334	45,735	46,875	49,454			
Occupied Housing Units or Households	44,494	44,704	43,453	44,955	46,029			
Vacant Housing Units	1,666	1,630	2,282	1,920	3,425			
Vacancy Rate	3.6%	3.5%	5.0%	4.1%	6.9%			

Figure 6 – Occupied Housing Units and Vacancy Rates

Source: City of Berkeley 2015 Housing Element

Need for Owner and Rental Rehabilitation

As shown by the data above, more than half of Berkeley's housing stock does not have any of the selected quality conditions. Among the housing units that do have any of the reported conditions, high cost compared to the resident's income (cost burden) is by far the most common problem. At the same time, the vast majority of Berkeley's housing stock is more than 30 years old. Due to the age of the housing stock, rehabilitation is often needed to bring the housing up to current standards, particularly in regard to accessibility features for people with disabilities. Because many Berkeley residents are housing cost-burdened, there is also a need for affordable rehabilitation opportunities.

The City supports the rehabilitation of ownership and rental units through a variety of efforts. For ownership units, the City administers the Senior and Disabled Rehabilitation Loan Program. This program provides a zero interest deferred loan to low- and moderate-income senior and disabled homeowners to improve their homes. The City also provides funding to several local non-profit agencies for minor rehabilitation of units owned or rented by low-income households. For rental housing in the Housing Choice Voucher and Shelter Plus Care programs, the units are routinely inspected to ensure they meet HUD's Housing Quality Standard requirements. All rental units in the City participate in the Rental Housing Safety Program. Part of the program is reactive/complaint-based were state-mandated housing code inspections are conducted in response to complaints. Another part of the program is proactive whereas inspections are performed on randomly selected residential rental properties. The program also has a Safety Certification Checklist which requires owners of rentals to annually inspect their units and certify that specific housing safety standards are being met.

Low income Berkeley residents can also take advantage of Alameda County's Lead Hazard Repair grants. Grants are available for owners of pre-1978 rental and owner-occupied residential properties throughout Alameda County. Income, occupancy and other eligibility requirements apply. Pre-1960 housing units are a priority. Service includes free lead testing, up to \$10,000 per unit for lead hazard repairs, and project assistance to help make your home or property lead-safe.

Estimated Number of Housing Units Occupied by Low or Moderate Income Families with LBP Hazards

From the Number of Households Table (see Needs Assessment), there are 3,635 small family households at or below 80 percent HUD Area Median Family Income (HAMFI) income category and there are 300 large family households in the same income category. Therefore, approximately eight and a half percent of housing units are occupied by low income families. Applying that percentage to the total number of units built before 1980, an estimated 3,400 housing units occupied by low income families may contain Lead-Based Paint (LBP) hazards.

The table above (Table 39) indicates that three percent of housing units built before 1980 contains children in the household. However, the 2013-17 ACS shows there are approximately 8,478 households

with children in the City, or 18.6 percent of households. Therefore, the figures above appear to be too low and are likely incorrect.

The Alameda County Healthy Homes Department (ACHHD) administers HUD-funded lead hazard control grants in Alameda County and since July 1, 2015, has completed lead evaluations at 52 pre-1978 low-income housing units and has made 49 housing units lead-safe at 21 properties. Among the evaluated pre-1978 low-income housing it was found that 51 out of 52 units (98 percent) tested in Berkeley between 2015 and 2019 had lead hazards.

The ACHHD was recently awarded a new 42-month lead hazard control grant which is expected to begin January 1, 2020. The ACHHD will market to and expects to enroll eligible Berkeley properties into the program which will complete 144 units County-wide over the grant period.

Discussion

Generally, Berkeley's housing stock is in very good condition. Needs for rehabilitation are for low income homeowners, rental housing affordable to people with low incomes, and in accessibility improvements.

MA-25 Public and Assisted Housing – 91.210(b)

Introduction

N/A

Totals Number of Units

				Program 1	Гуре						
	Certificate	Mod-	Public	Vouchers							
		Rehab	Rehab	Rehab	Housing	Total	Project -	Tenant -	Specia	l Purpose Vou	cher
					based	based	Veterans Affairs Supportive Housing	Family Unification Program	Disabled *		
# of units											
vouchers											
available	0	98	0	1995	300	1695	20	0	40		
# of accessible											
units											
*includes Non-El	derly Disabl	ed, Main	stream On	e-Year, M	lainstream	n Five-year	, and Nursin	g Home Tra	nsition		
		Table 46	– Total Nu	mber of L	Jnits by Pr	ogram Typ	be				

Data Source: PIC (PIH Information Center)

Describe the supply of public housing developments:

Describe the number and physical condition of public housing units in the jurisdiction, including those that are participating in an approved Public Housing Agency Plan:

Not applicable. BHA no longer owns the 61 units of former public housing. Via the disposition process, the units were sold to a private developer (Related California) that rehabilitated and will operate the units as permanently affordable housing under the Project-based Vouchers program.

Public Housing Condition

Public Housing Development	Average Inspection Score
Not Applicable	Not Applicable

Table 47 - Public Housing Condition

Describe the restoration and revitalization needs of public housing units in the jurisdiction:

N/A

Describe the public housing agency's strategy for improving the living environment of lowand moderate-income families residing in public housing:

Consolidated Plan

BERKELEY

N/A

Discussion:

The Berkeley Housing Authority administers a voucher program only.

MA-30 Homeless Facilities and Services – 91.210(c)

Introduction

The City funds a wide range of homeless programs including 298 year round shelter beds and 30 seasonal shelter beds. After working hours, unfilled beds are filled through an evening Centralized Shelter Reservation Hotline. BOSS Harrison House shelter has 10 beds reserved for Alameda County Behavioral Health Care Services Agency (BHCS). The remaining beds are available to literally homeless individuals and families who have been assessed by the North County Housing Resource Center or the Family Front Door, the Housing Resource Center for literally homeless families.

The City funds 27 transitional housing beds in two programs, and three other programs operate without City funding.

The City funds six programs which provide support services in permanent housing. Four are associated with specific sites, while the others serve tenants renting private apartments using rental subsidies.

Facilities and Housing Targeted to Homeless Households

	Emergency Shelter Beds		Transitional Housing Beds	Permanent Supportive Housing Beds			
	Year Round Beds (Current & New)	Voucher / Seasonal / Overflow Beds	Current & New	Current & New	Under Development		
Households with Adult(s) and							
Child(ren)	56		15 beds (5 units)	35	2		
Households with Only Adults	242	30	49	224	53		
Chronically Homeless Households		0	0	206	53		
Veterans	0	0	22	10	0		
Unaccompanied Youth	0		12	10	0		

Table 48 - Facilities and Housing Targeted to Homeless Households

Data Source Comments: City of Berkeley

Provider Name	Address	Program Name	Population	Family Beds	Individual	Year	Seasonal
					Beds	Round	Only
Berkeley Food and Housing Project	2140 Dwight Way	Men's Housing	Single Males		32	32	0
		Program					
Berkeley Food and Housing Project	2140 Dwight Way	Women's	Single Females		32	32	0
		Housing					
		Program					
Building Opportunities for Self Sufficiency	711 Harrison House	Harrison House	Single Males and Females	56 (18 families)	50	106	0
			and Familes				
Dorothy Day House	1931 Center Street	Veteran's	Single Males and Females		53	53	0
		Building Shelter					
Dorothy Day House	2134 Martin Luther	Emergency	Single Males and Females		30	0	30
	King Jr Way	Storm Shelter	Single males and remains		50	0	50
Covenant House	1744 University	YEAH!	Single Males and Females		30	30	0
			(18-25 year olds)				
Bay Area Community Services	2nd and Cedar	Pathways Stair	Single Males and Females		45	45	
		Center					
				56	272	298	30

Note: There is no Consolidated Plan generated Table 44 for Berkeley.

Figure 7 – Current Inventory: Emergency Shelters

Source: City of Berkeley, Housing and Community Services Division

Provider Name	Address	Program Name	Population	Family Beds	Individual	Year
					Beds	Round
Berkeley Food and Housing Project	2140 Dwight Way	Veteran's	Single Males		12	12
		Program				
Bonita House	1410 Bonita Street	Bonita House	Single Males and Females		15	15
Fred Finch Youth Center	3404 King Street	Turning Point	Single Males and Females		12	12
Resources for Community Development	1621 Ashby	Ashby House	Single Veterans		10	10
Women's Daytime Drop-in Center	2218 Acton Street	Bridget House	Families	15 beds (5		12
				units)		
				15	49	61

Figure 8 – Current Inventory: Transitional Housing

Source: City of Berkeley, Housing and Community Services Division

Provider Name	Address	Project Name	Population	Units	Beds/Rooms
Satellite Affordable Housing Associates	Berkeley	Peter Babcock House	Single Males and Females		5
Satellite Affordable Housing Associates	Berkeley	Harmon Gardens	Single Males and Females	15	
Berkeley Food and Housing Project	Berkeley	Russell Street Residence	Single Males and Females		17
Berkeley Food and Housing Project	Berkeley	Russell Street Residence Annex	Single Males and Females		4
Bonita House	Berkeley	Channing Way Apts	Single Males and Females		4
Bonita House	Berkeley	Pathways	Single Males and Females		7
Bonita House	Oakland	Pathways	Single Males and Females	4	4
Bonita House	Berkeley	SIL Hearst Apartments	Single Males and Females		12
City of Berkeley	Tenant Based Rental Assistance	Square One	Single Males and Females	6	
City of Berkeley	Tenant Based Rental Assistance(TBRA)	Shelter Plus Care - TBRA	Single Males and Females and Families	150	
City of Berkeley	Tenant Based Rental Assistance(TBRA)	COACH Project	Single Males and Females	86	
City of Berkeley	Berkeley	McKinley House	Single Males and Females	7	
City of Berkeley - Berkeley Housing Auth	Tenant Based Rental Assistance	Non-elderly Disabled (NED)	Single Males and Females and Families	30	
Northern California Land Trust	Berkeley	Haste House	Single Males and Females		7
Resources for Community Development	Berkeley	Supportive Housing Network	Single Males and Females		14
Resources for Community Development	Berkeley	Erna P. Harris Court	Single Males and Females	35	
Resources for Community Development	Berkeley	Oxford Plaza	Single Males and Females	4	
Resources for Community Development	Berkeley	U.A. Homes	Single Males and Females	0	74
			Total	337	148
Notes: Affordable rental housing is listed	d by the number of units. Developments	providing congregate (shared kitc	hens, baths) housing are listed by the nun	nber of beds	/rooms. There
are other permanent housing developme	ents in Berkeley that may be affordable to	people who are homeless and of	fer some level of social services to reside	nts which a	re not listed
here. This table lists only developments	/projects specifically targeted toward per	ople who are homeless at entry. ³	*Shelter Plus Care households are 86% ad	ults and 149	% families as
of PY19.					

Figure 9 – Current Inventory: Permanent Supportive Housing

Source: City of Berkeley, Housing and Community Services Division

Describe mainstream services, such as health, mental health, and employment services to the extent those services are used to complement services targeted to homeless persons

All homeless agencies rely in part on mainstream services to meet the needs of their clients. Berkeley has its own Mental Health Division that accepts referrals from homeless providers and outreaches to homeless people living on the streets. Berkeley is also home to Lifelong Medical Care and provides funding for Lifelong to serve low-income residents, including those who are homeless. In addition, the City funds Lifelong to provide services to formerly homeless people living in permanent housing in Berkeley. The City also funds both benefits advocacy services. It also funds employment training and placement services that can be accessed by people who are homeless. More information about the mainstream services accessed by homeless services providers is provided in Section SP-60.

List and describe services and facilities that meet the needs of homeless persons, particularly chronically homeless individuals and families, families with children, veterans and their families, and unaccompanied youth. If the services and facilities are listed on screen SP-40 Institutional Delivery Structure or screen MA-35 Special Needs Facilities and Services, describe how these facilities and services specifically address the needs of these populations.

All homeless housing and service programs in Berkeley may be serving people who are chronically homeless. In PY18, 56% of the people served by shelters and transitional housing programs were chronically homeless individuals. The 2019 homeless count (the last count from which Berkeley-specific data is available) found that chronically homeless people were 34 percent of the City's homeless population and most agencies have experience serving people who are chronically homeless.

Berkeley has five City-operated programs serving primarily people who are chronically homeless:

- The Shelter Plus Care Collaborative Opportunity to Address Chronic Homelessness (COACH) grant, provides tenant-based rental assistance to a minimum of 87 chronically homeless single adults who are frequent users of emergency services, or have repeated contacts with law enforcement.
- The Shelter Plus Care Housing Opportunity for Older Adults (HOAP) Project also specifically targets chronically homeless single adults. This grant provides a minimum of 14 tenant-based subsidies for chronically homeless adult aged 55 and older who receive services through the City's Aging Services Division. In FY19, the City received approval to consolidate its HOAP grant with the below Tenant Based Rental Assistance grant described below.
- The Shelter Plus Care Tenant-Based Rental Assistance provides rental assistance to a minimum of 129 households, either families or single adults, and prioritizes households that meet the HUD criteria for being chronically homeless, but the grant allows some flexibility to serve households who are homeless and disabled who may not meet the strict criteria for being chronically homeless. All newly referred participants must meet HUD's chronic homeless definition.

- The Shelter Plus Care Alameda County Collaborative grant is a tenant-based rental assistance grant in partnership with Alameda County that serves a minimum of 15 households with a disabling condition related to HIV/AIDS, and prioritizes people who are chronically homeless.
- The Shelter Plus Care Supportive Housing Network is a sponsor-based grant with Resources for Community Development as the project sponsor. The grant primarily serves 15 chronically homeless single adults who reside at one of two sites owned and managed by RCD.
- The Square One program, which combines a locally funded housing subsidy with services provided by Berkeley service providers. The City of Berkeley invests more than \$407,000 each year in services for transition age youth. The City has 30 year-round shelter beds for homeless TAY (YEAH! Shelter), 12 transitional housing beds (Fred Finch Youth Center) and 10 permanent supportive housing units (Harmon Gardens).

Through the Mental Health Division, the City has contracted with Youth Engagement, Advocacy, Housing (YEAH!) for \$101,978, to provide services, supports, and/or referrals to Transition Age Youth (TAY) with serious mental illness who are homeless or marginally housed and not currently receiving services in its TAY Support Services. This program is part of the City's Mental Health Services Act (MHSA) implementation.

The Berkeley Food and Housing Project has 12 transitional housing beds for single homeless male veterans and provides case management services during the day and shelter at night. In addition, Ashby House, owned by Resources for Community Development and operated by Operation Dignity provides 7 units of transitional housing for homeless veterans.

MA-35 Special Needs Facilities and Services – 91.210(d) Introduction

As previously discussed in the Needs Assessment, the special needs population consists of persons who are not homeless but require supportive housing and services for various reasons. This population includes (but is not limited to) persons with mental, physical, and/or developmental disabilities; the elderly and frail elderly; persons with alcohol or other drug addiction; persons with HIV/AIDS and their families; victims of domestic violence, dating violence, sexual assault, and stalking; and transitional age youth.

Including the elderly, frail elderly, persons with disabilities (mental, physical, developmental), persons with alcohol or other drug addictions, persons with HIV/AIDS and their families, public housing residents and any other categories the jurisdiction may specify, and describe their supportive housing needs

The City of Berkeley's Aging Services Division, part of the Health, Housing & Community Services (HHCS) Department, operates two senior centers and offers a variety of computer classes, seminars, and social events for adults 55 years of age and older. The Aging Services Division offers lunch at the two senior centers, delivers meals to homebound seniors through their Meals on Wheels Program, and provides consultation/referral services via the Social Services Unit. The City also funds the following programs:

- Japanese American Services of the East Bay, Senior Services
- Easy Does It Emergency Services, Senior Paratransit Services

The City of Berkeley's Mental Health Division (also part of HHCS) provides mental health prevention and intervention services with a focus on high-risk adult, youth, and families. Working closely with other City departments and community partners, the City's Mental Health Services Division provides programs for people in crisis, people with serious mental illnesses and disabilities, people in need of mental health or related social services, and children, teens, and families experiencing emotional difficulties. The division is also one of a number of agencies providing services for participants in Berkeley's Shelter Plus Care Program. Their assistance allows seriously mentally ill adults who are homeless, frequently chronically homeless, to become permanently housed with ongoing support.

In addition to the work of the Mental Health Division, the City has funded the following programs for people with disabilities using a combination of federal and local funds. These programs serve primarily non-homeless people but do not prohibit participation by people who are homeless. Programs include:

- Bay Area Outreach and Recreation Program: Recreational Services for Persons with Disabilities;
- Berkeley Place: Deaf Services;
- Bonita House: Creative Wellness Center;
- Center for Independent Living: Residential Access Project for Disabled;
- Easy Does It: Emergency Services for Severely Disabled Transportation Program; and

Consolidated Plan

BERKELEY

• Through the Looking Glass: Parenting and Education Programs.

The City funds the following programs for people with alcohol and drug addiction:

- Bonita House: Case Management Tied to Permanent Housing;
- Lifelong Medical Care: Acupuncture Detox Clinic; and
- Options Recovery Services: Transitional Housing.

The City funds the following program for victims of domestic violence:

• Family Violence Law Center: Family Violence and Homelessness Prevention

The City of Berkeley's Public Health Division provides HIV/AIDS services. The services at the public health clinic include HIV education, counseling, "opt-out" testing (conventional and Rapid HIV testing) and referral services to minimize the spread of HIV infection. For all newly positive HIV clients and for HIV + clients who have fallen out of medical care we provide a warm hand off to one of the HIV Care Clinics in the East Bay. The Public Health Division also conducts AIDS/HIV case surveillance.

Describe programs for ensuring that persons returning from mental and physical health institutions receive appropriate supportive housing

The Alameda County-wide Continuum of Care (CoC) provides several programs to ensure persons returning from mental and physical health institutions receive appropriate supportive housing.

Persons are not routinely discharged from health care facilities into homelessness, and the CoC worked with a variety of health care institutions to reduce discharges into literal homelessness. California recently enacted Senate Bill (SB) 1152 that outlines requirements of hospitals and emergency departments related to the care and discharge of homeless patients. The Alameda County Health Care Services Agency (HCSA), a member of the HUD CoC, convened several work group sessions on the new legislation in partnership with the Northern California Hospital Council and its members. The sessions focused on improving collaboration and coordination among the CoC and community-based agencies including training and information sharing on coordinated entry processes. The County and hospitals have established several medical respite/recuperative care programs for homeless patients exiting emergency departments and hospitals with a large project in the planning phases on formal federal land. The County also established a locally funded housing subsidy pool to provide permanent housing subsidies for high priority homeless patients in Skilled Nursing Facilities and hospitals. Finally, Alameda County actively participates in a Medicaid waiver program focused on expanding resources and collaboration among health and housing providers to address homelessness.

The CoC works with Housing Services Office of Behavioral Health Care Services (BHCS) to improve discharge planning from mental health facilities. To that end, the Housing Services Office, with coordination by the CoC created a homelessness prevention/rapid re-housing fund, modeled after and

Consolidated Plan

BERKELEY

OMB Control No: 2506-0117 (exp. 06/30/2018)

delivered in partnership with the Homeless Prevention and Rapid Re-Housing Program. The fund has been used to help hospitalized persons continue to pay rent so units are not lost, or to obtain units upon exit from the facility. The CoC worked with permanent supportive housing providers to develop protocols allowing tenants hospitalized for more than 30 days to retain their units. The CoC and the Housing Services Office trained staff on how to assess patients' housing needs and assist in resolving them as part of discharge planning, utilizing the Office's centralized housing resource database and webpage. BHCS also contracts for dedicated emergency hotel beds for use while ACT teams work on locating permanent housing. BHCS also pays subsidies for licensed residential care facilities to which people routinely exit and expanded this program over the past year. BHCS is also working on a new crisis and transitional residential program for homeless individuals with a serious mental illness.

Specify the activities that the jurisdiction plans to undertake during the next year to address the housing and supportive services needs identified in accordance with 91.215(e) with respect to persons who are not homeless but have other special needs. Link to one-year goals. 91.315(e)

The City of Berkeley will continue to fund public services, housing rehabilitation, public facility renovations and other housing services with federal funds in PY20. See the Strategic Plan and Annual Action Plan for more detail.

For entitlement/consortia grantees: Specify the activities that the jurisdiction plans to undertake during the next year to address the housing and supportive services needs identified in accordance with 91.215(e) with respect to persons who are not homeless but have other special needs. Link to one-year goals. (91.220(2))

N/A

MA-40 Barriers to Affordable Housing – 91.210(e)

Negative Effects of Public Policies on Affordable Housing and Residential Investment

To identify potential constraints to housing production, City staff analyzed the specific constraint categories as described in state law and discussed the City's regulations with local developers. Planning and zoning regulations establish rules for how land may be used, thereby limiting the amount of development in a city. Although local ordinances and policies are typically adopted to protect the health, safety, and welfare of residents, they may have the consequence of creating constraints to the development of housing. This consequence may be intentional (as is the case with growth control ordinances) or unintentional (such as with certain zoning requirements).

As described in detail below, most constraints have been addressed by existing City programs. The development record and densities of approved projects are the best evidence that there are not significant constraints to housing production. However, housing policies have been designed to minimize potential constraints including: identification and consideration of options to revise the zoning regulations in lower and medium-density areas for infill developments, consideration of revisions to the accessory dwelling unit regulations, and continued improvement to the development review process.

Density and Development Standards

Density is a key factor in identifying potential constraints to development of housing. The more cities limit density, the fewer units are constructed and, in general, the more expensive they are on a per-unit basis. Most lots in Berkeley are developed and most zoning districts allow residential uses. Thus, housing is allowed in most of the City, except portions of West Berkeley that are developed with and planned for manufacturing uses.

For most zoning districts, residential development standards, such as lot size, setbacks, lot coverage, etc. are similar to standards in other nearby cities. There are not many vacant lots and construction of new single-family dwellings has been limited. Single-family development tends to provide above-moderate income housing, so to the extent that this is a constraint, it is not on the development of affordable units.

Berkeley has numerous medium and high density residential zoning districts. This type of infill development (adding units to developed lots) occurs throughout the City.

As previously indicated, residential growth has concentrated on commercial corridors, with recent development densities ranging from 69 to 202 dwelling units per acre. Since 2014 the state has increased development potential in the Telegraph Commercial district. The Planning Department is actively engaged in the Adeline Corridor Planning Process which is proposing new zoning incentives for on-site affordable housing. The plan and updated zoning are anticipated to be adopted in the first half of 2020. Additionally California Assembly Bill 2923, passed in 2019, requires adopting updated zoning on all BART properties. This will affect both Ashby BART station and North Berkeley BART Station.

Consolidated Plan

Page 105 of 227

While the flexibility of Berkeley's zoning ordinance and the lack of specific density standards may be seen as providing less certainty than more traditional zoning, it is clear from the record of development that specific density standards are not needed to produce housing of sufficient density to be financially feasible and attractive to developers. However, while the zoning ordinance includes five multi-family zoning districts and the City has seen numerous medium density multi-family development projects, Housing Policy H-34 of the City's *Housing Element* encourages the review the regulation of medium density infill development and to identify and change possible constraints.

Parking

The City's residential parking requirements are generally low and are not a constraint to development. The zoning regulations for mixed-use projects also provide flexibility to the parking standards. For example, the City allows deep parking reductions for projects located Downtown and along major transit corridors. Many mixed-use projects have been built with less than one parking space per dwelling unit. Some have been approved with no parking for the residential component and several Downtown projects that were allowed a parking reduction have discovered that there is less tenant demand than expected.

In addition, Berkeley was one of the first cities in the country to allow double and triple stacks lifts to satisfy the City's residential parking requirements. This can eliminate the need for expensive below-grade parking and/or leave more leasable ground floor area by minimizing the space needed for parking.

In January 2020, new California state legislation, Assembly Bill 881, takes effect, and as noted below, removes parking requirements when near public transportation or when physically replacing an existing garage, car port or covered parking structure. This may continue to ease building restrictions.

Second Residential Units

Provision of small, accessory dwelling units (ADUs) in low density areas can be a good way to add housing units outside of the commercial corridors and higher density residential districts, while also meeting personal or financial needs of property owners. For example, a second unit on a single-family property can provide an opportunity for an older owner to remain at home, either with a caretaker in the second unit or by renting the house to a family and the owner moving into the smaller unit. A 2012 study by UC Berkeley's Center for Community Innovation, *Yes in My Backyard: Mobilizing the Market for Secondary Units* (http://www.bayareaeconomy.org/files/pdf/AlamedaHousing.pdf) estimated that 3,628 single family housing units in Berkeley would be eligible for ADUs under existing zoning and that with recommended land use changes 6,040 units would be possible. Due to updates in Berkeley's code we estimate that the number may now be closer to 6,040.

While the City adopted new ADU rules which took effect June 29, 2018, the state of California also recently passed legislation in 2018 and 2019 to ease restrictions to further streamline the building and permitting process. Key changes brought about by the new 2019 state laws, which will be fully

implemented by 2020, include prohibiting parking requirements (when half a mile from transit stops) and impact fees on units smaller than 750 square feet and limiting the permit fees that can be charged to larger ADUs, removing owner-occupancy requirements and allowing for two ADUs on the same property. Berkeley's City Council is currently considering an ADU amnesty program that would assist owners in bringing existing ADUs to code, hoping to encourage new, updated units to come to market.

Demolition Controls

The City regulates demolition of dwelling units to protect the affordable housing supply and existing tenants. In general, the Zoning Adjustments Board (ZAB) may approve a use permit to demolish dwelling units only if the units are replaced by new construction or if the structure is hazardous, unusable or infeasible to repair. However, if elimination of a rent-controlled unit is proposed, the requirements are more stringent.

In 2016 there was an amendment to the municipal code regulating the demolition and elimination of Dwelling Units. The ZAB may allow demolition of a building constructed prior to June 1980 (essentially a controlled rental unit) on a property containing two or more dwelling units if it makes the following findings: 1) the building containing the units is hazardous or unusable and is infeasible to repair; or 2) the building containing the units will be moved to a different location within the City of Berkeley with no net loss of units and no change in the affordability levels of the units; or 3) the demolition is necessary to permit construction of special housing needs facilities such as, but not limited to, childcare centers and affordable housing developments that serve the greater good of the entire community; or 4) the demolition is necessary to permit construction approved.

If this demolition allowance is made by the ZAB, applicants must pay a fee, but the City Council, as of 2019, has not yet determined the amount of that fee. In lieu of a fee, the applicant may provide a unit in the new project at below market rate to a qualifying household in perpetuity. The rate would be set by City Council and would be governed by a regulatory agreement with the City.

The issue is complicated by interpretation of other ordinances, including the Rent Stabilization and Eviction for Good Cause Ordinance, the Relocation Ordinance, and the Ellis Act. Due to the restrictive nature of these exceptions and their interaction with other City ordinances, the controls on demolition of rent-controlled units can be a constraint to development. The afore mentioned update to the code includes a provision to require that if a building is removed from the rental market under the Ellis Act, there must be a 5 year waiting period prior to demolition and the property cannot have verified cases of harassment or illegal eviction in the preceding 3 years. If those conditions are not met, hearing may be heard by the rent Board Hearing Examiner and the Zoning Adjustment Board.

Regarding occupied units under consideration for demolition, the following requirements apply: 1) the applicant provides all sitting tenants notice of the application to demolish the building no later than the date it is submitted to the City; 2) The applicant shall provide assistance with moving expenses 3); the

applicant shall subsidize the rent differential (in a manner approved by the City) for a comparable replacement unit, in the same neighborhood if feasible, until new units are ready for occupancy.

If a demolition applicant proposes to construct a 100 percent affordable housing project, applicants shall provide relocation benefits that conform to state laws. Sitting tenants who are displaced as a result of demolition shall be provided the right of refusal to move into the new building; and tenants of units that are demolished shall have the right of first refusal to rent new below market rate units designated to replace the units that were demolished, at the rent that would have applied if they had remained in place, as long as their tenancy continues. Income restrictions shall not apply to displaced tenants. First right of refusal would also apply to 100 percent affordable units that were not designated to replace displaced tenants' demolished units, but income and other restrictions would apply when the units were ready for occupancy. Demolition regulations regarding Accessory Dwelling Units may be reviewed by City staff in 2020 to ensure compliance with new state legislation.

Berkeley's demolition regulations are not a constraint to housing development, as demolition of units is permissible upon replacement of at least the same number of dwelling units as the demolished structure.

Affordable Housing Incentive Programs

Inclusionary housing was originally adopted as City policy as part of the Neighborhood Preservation Ordinance in 1973 and it was codified in the zoning ordinance in 1987. In 2009, the *Palmer/Sixth Street Properties vs. City of Los Angeles* court ruling found that inclusionary housing requirements on rental developments violate the Costa-Hawkins Rental Act of 1995, thereby invalidating the City's inclusionary requirements for rental housing. In order to continue to provide income-restricted units in Berkeley, Council adopted an affordable housing mitigation fee (AHMF) on new market-rate rental units (Ordinance 7,192-N.S.) on June 28, 2011. The fee was established by an impact fee nexus study, which quantified the need for affordable housing created by the development of new market rate rental housing.

On October 16, 2012, the City Council adopted Resolution 65,920-N.S. setting the fee at \$28,000 and establishing criteria for applying the fee. On February 19, 2013, City Council adopted Resolution 66,015-N.S. which reduced the fee for projects meeting certain benchmarks within the first two years of the program. On October 7, 2014, Council adopted Resolution No. 66,809–N.S. amending Resolution No. 66,015-N.S. to extend the affordable housing mitigation fee discount of \$8,000 for six months to April 16, 2015, requiring projects receiving the discount to obtain needed approval of the Zoning Adjustments Board by April 16, 2017, and directing staff to work with the Planning Commission and the Housing Advisory Commission to complete the new nexus study for possible revisions to the fee.

An updated nexus study for the AHMF which was completed March 25, 2015, found a nexus supporting maximum possible fee of \$84,400 per market rate unit. On July 12, 2016, Council raised the fee to 34,000 per new unit of rental housing. June 27, 2017, Council increased the fee to 37,000 per new unit

Consolidated Plan

BERKELEY

of rental housing with a 3,000 discount if paid in full before issuance of building permit. Effective July 1, 2018, the AHMF is \$37,962 per new unit of rental housing, payable at the issuance of Certificate of Occupancy. If the AHMF is paid in its entirety no later than issuance of the building permit, the fee is \$34,884 per new unit of rental housing.

The inclusionary housing ordinance includes both rental and ownership housing, but there has not been an ownership project since 2007. The City is exploring the ownership project with a developer that may be interested in an ownership project.

The AHMF is deposited in the City's Housing Trust Fund. The AHMF applies to new rental housing projects of 5 or more dwelling units (certain types of projects are exempt). An applicant for a development project that is subject to the AHMF may elect to avoid the fee completely by providing 20 percent of the units in the development to qualified households at rental rates affordable to Low-Income and Very Low-Income households

(https://www.cityofberkeley.info/ContentDisplay.aspx?id=74682). Half of the affordable units must be provided to households with rents and incomes no greater than Low Income (80 percent of Area Median for the household and unit size) and half at Very Low- Income (50 percent of Area Median). If an odd number of affordable units are provided, the majority must be Very Low-Income. In addition, of the total Very Low-Income units, 40 percent of the units must be reserved for holders of Berkeley Housing Authority Section 8 vouchers and 40 percent must be reserved for holders of City of Berkeley Shelter + Care certificates. For projects designating fewer than 20 percent of their total units as affordable, the AHMF will be reduced proportionally.

Between 2015 and 2018, the City's policy led to the construction of a total of 194 below market rate units, including 86 Very Low Income and 17 Low Income units. As mentioned in previous sections, the Housing Trust Fund has recently expanded as a result of voter approved measures, expanding the City's ability to leverage funds to create additional below market rate units.

As demonstrated by development activity in Berkeley, the zoning standards, including density, parking and affordable housing requirements, have not constrained approval of housing projects or development of affordable units. According to a Berkeleyside news publication on March 26, 2019 (https://www.berkeleyside.com/2019/03/26/the-2019-berkeley-housing-pipeline-map-a-berkeleyside-special-report), nearly 1,300 units have been built since about 2012, about 90 of which were below-market-rate units; 1,047 are under construction (including 81 below market rate units); 1,444 units have been approved (with about 84 below market rate units); and another 1,252 (with 102 below market rate units) have been submitted. In 2019, an additional 519 units have been approved, are under construction or have been built for seniors, artists, persons with special needs, those who have been homeless and other specialized categories. The residential zoning standards are appropriate for residential areas and flexibility is provided for high density projects on commercial corridors. The affordable housing mitigation fee (AHMF), or provision of on-site units available to Very Low Income Households, has not deterred new residential development as can be seen with the number of applications the City has received and the continued interest in new multi-family construction.

BERKELEY

MA-45 Non-Housing Community Development Assets – 91.215 (f)

Introduction

This section covers the economic development needs of the City and provides data regarding the local economic condition.

Economic Development Market Analysis

Business Activity

Business by Sector	Number of Workers	Number of Jobs	Share of Workers %	Share of Jobs %	Jobs less workers %
Agriculture, Mining, Oil & Gas Extraction	348	41	1	0	-1
Arts, Entertainment, Accommodations	5,166	8,264	14	18	4
Construction	1,147	1,432	3	3	0
Education and Health Care Services	7,147	11,341	20	24	5
Finance, Insurance, and Real Estate	2,413	1,717	7	4	-3
Information	2,092	1,566	6	3	-2
Manufacturing	1,776	4,043	5	9	4
Other Services	1,877	3,251	5	7	2
Professional, Scientific, Management Services	6,965	6,037	19	13	-6
Public Administration	0	0	0	0	0
Retail Trade	3,169	6,163	9	13	5
Transportation and Warehousing	635	185	2	0	-1
Wholesale Trade	1,035	1,259	3	3	0
Total	33,770	45,299			

Table 49 - Business Activity

Data Source: 2011-2015 ACS (Workers), 2015 Longitudinal Employer-Household Dynamics (Jobs)

Labor Force

Total Population in the Civilian Labor Force	64,085	
Civilian Employed Population 16 years and		
over	58,830	
Unemployment Rate	8.19	
Unemployment Rate for Ages 16-24	15.25	
Unemployment Rate for Ages 25-65	5.71	
Table 50 - Labor Force		

Data Source: 2011-2015 ACS

Employer	Number of Employees	Rank	Percentage of Total City Employment
University of California Berkeley	13,396	1	20.14
Lawrence Berkeley National Laboratory	3,350	2	5.04
Sutter East Bay Medical Foundation/Hospitals	2,344	3	3.52
Berkeley Unified School District	1,642	4	2.47
Bayer Corporation	1,576	5	2.37
City of Berkeley	1,572	6	2.36
Siemens Corporation/Healthcare Diagnostics, Inc.	877	7	1.32
Kaiser Permanente Medical Group	800	8	1.20
Berkeley Bowel Produce	616	9	0.93
Whole Foods Market California Inc.	383	10	0.58
Total	26,556		39.92

Figure 10 – Principal Employers in Berkeley, FY 2018

 Data Source:
 City of Berkeley's FY 2018 Comprehensive Annual Financial Report (CAFR), available at:

 https://www.cityofberkeley.info/uploadedFiles/Finance/Home/Reports/BerkeleyCAFRReport2018.pdf

Top 10 Berkeley Employers, 4th Quarter, 2013

Occupations by Sector	Number of People
Management, business and financial	25,475
Farming, fisheries and forestry occupations	1,990
Service	3,860
Sales and office	9,875
Construction, extraction, maintenance and	
repair	1,320
Production, transportation and material	
moving	805

Table 51 – Occupations by Sector

Data Source: 2011-2015 ACS

OMB Control No: 2506-0117 (exp. 06/30/2018)

Travel Time

Travel Time	Number	Percentage
< 30 Minutes	29,830	58%
30-59 Minutes	15,540	30%
60 or More Minutes	5,720	11%
Total	51,090	100%

Data Source: 2011-2015 ACS

Table 52 - Travel Time

Education:

Educational Attainment by Employment Status (Population 16 and Older)

Educational Attainment	In Labor Force		
	Civilian Employed Unemployed		Not in Labor
			Force
Less than high school graduate	1,195	260	955
High school graduate (includes			
equivalency)	2,470	205	1,090
Some college or Associate's degree	6,360	895	2,485
Bachelor's degree or higher	33,155	1,890	5,965

Table 53 - Educational Attainment by Employment Status

Data Source: 2011-2015 ACS

Educational Attainment by Age

	Age				
	18–24 yrs	25–34 yrs	35–44 yrs	45–65 yrs	65+ yrs
Less than 9th grade	14	315	355	580	395
9th to 12th grade, no diploma	505	230	380	550	350
High school graduate, GED, or					
alternative	4,675	1,175	600	2,000	1,590
Some college, no degree	18,055	2,470	1,465	3,365	2,215
Associate's degree	675	780	585	1,130	700
Bachelor's degree	5,545	8,700	4,310	7,260	3,720
Graduate or professional degree	300	6,405	5,330	9,025	7,040

Table 54 - Educational Attainment by Age

Data Source: 2011-2015 ACS

Educational Attainment – Median Earnings in the Past 12 Months

Educational Attainment	Median Earnings in the Past 12 Months
Less than high school graduate	21,442
High school graduate (includes equivalency)	28,484
Some college or Associate's degree	30,316
Bachelor's degree	45,112
Graduate or professional degree	62,483

Table 55 – Median Earnings in the Past 12 Months

Data Source: 2011-2015 ACS

Based on the Business Activity table above, what are the major employment sectors within your jurisdiction?

According to the data above, the top employment sectors in the City of Berkeley are education and health care services with 24 percent share of the jobs. The arts, entertainment, and accommodations sector follow with 18 percent share.

Describe the workforce and infrastructure needs of the business community:

The workforce and infrastructure needs of the business community are broad. As in most Bay Area cities, Berkeley's businesses require an educated and skilled workforce, a robust transportation system, public safety and health, a business-friendly policy climate and workforce housing.

According to the City's Office of Economic Development, some of Berkeley's emerging growth sectors include biotech/life sciences, information technology, health care, food production, food services, and small-scale manufacturing. Specific needs include:

- Workers with Science, Technology, Engineering and Mathematics (STEM) education;
- Transportation infrastructure, particularly linking to Berkeley's west side;
- More connections/access to training, job and career opportunities for people from low income or limited English-speaking households;
- And workforce housing near transit centers.

In FY 2019, federal, state and private sources have provided nearly 1.8 billion dollars in new funding for research at UC Berkeley and Lawrence Berkeley National Laboratory in areas that are national priorities such as biofuels, energy conservation, advanced telecommunications, and biomedical engineering. Berkeley is working closely with the tech transfer staff of both UC Berkeley and the Berkeley Lab to retain local startups that are commercializing new technology as well as attract national companies to set up research centers in Berkeley. This collaboration is productive; the companies benefit from the City's entrepreneurial climate and from interaction with UC faculty and graduate

Consolidated Plan

students. For this and other reasons—including the overall quality of life in Berkeley, access to a highly educated workforce, the central and accessible location within the Bay Area, and access to investment opportunities—many early-stage founders want to locate their businesses in Berkeley. As companies get established and grow, however, they often seek larger spaces than are available. The Berkeley Startup Cluster is attempting to address these real estate shortages by increasing founders' awareness of their options for securing suitable office space in Berkeley. This also includes encouraging property owners to upgrade their existing buildings to create more high-quality office space in Berkeley, and working with property owners and community partners to explore the entitlement of a new office tower in Downtown Berkeley.

Describe any major changes that may have an economic impact, such as planned local or regional public or private sector investments or initiatives that have affected or may affect job and business growth opportunities during the planning period. Describe any needs for workforce development, business support or infrastructure these changes may create.

Some specific developments that will likely have a notable economic impact in Berkeley include:

- Increased investment and real estate activity from University of California (UC), Berkeley. UC Berkeley has been active in Downtown area development, opening a new student center in late 2015, and opening an office/education building on Berkeley Way. The 320,000 square foot Berkeley Way West project adjacent to the Energy Biosciences Building is now housing the Graduate School of Education, the School of Public Health, and the Department of Psychology. The project includes more than 7,000 square feet of retail space on the ground floor, and classrooms, offices, open workstations, on the seven floors above. The Legends Aquatic Center on Bancroft Way was completed in late 2016, and a 783 bed-dorm project (Blackwell Residence Hall) at Bancroft and Dana (Stiles Hall) was completed and occupied by students in August of 2018. UC is currently undertaking planning work on a new student transfer center at 1990 Oxford Street, and a housing project at 2556 Haste Street. According to a Berkeleyside article published on February 21, 2019 (https://www.berkeleyside.com/2019/02/21/uc-berkeleysstudent-enrollment-projected-to-reach-44735-in-next-3-years), UC Berkeley has increased their student population, with 44,735 students expected on campus by 2022-23, a 33.7 percent increase over original projections. In 2019 there are 41,000 students on campus. The number of employees on campus is decreasing. UC Berkeley had projected there would be 15,810 employees on campus by 2020. The number projected for 2022-23 is now 15,355, according to a report by the publication, Berkeleyside. Currently, there are 14,682 employees on campus, including faculty and staff. The City of Berkeley must plan to support the ancillary companies and economic activities that may result from shifts in the UC Berkeley employee and student populations.
- Recent and pending land use planning activities (the Downtown Plan, the Adeline Corridor Specific Plan) spur new mixed-use development in key corridors. The City must attract and support neighborhood serving businesses to fill spaces.

- The pending construction of a new highway interchange at Route 80 and Gilman Street could spur economic growth on the west side. This project is currently in its preliminary engineering and environmental review phase.
- Berkeley benefits from a very high concentration of incubators and co-working spaces that facilitate new business starts. It is anticipated that demand for co-working spaces, wet labs, and other high quality office space near in Downtown Berkeley will continue in the future, based on 2019 feedback from individual founders, accelerator leaders, and real estate brokers serving Berkeley's innovation sector.
- Recent major investments in the art are focused on the Downtown Berkeley BART Plaza, currently showcasing contemporary sound pieces (Sam Whiting, San Francisco Chronicle, <u>Strange Sounds Mix with Street Noise at Berkeley BART Art Installation</u>, October 25, 2018, available at <u>https://datebook.sfchronicle.com/art-exhibits/strange-sounds-mix-with-street-noise-at-berkeley-bart-art-installation</u>) and outdoor performances; a rotating sculpture installation; and ongoing arts and cultural event programming. The \$7.6 million transportation improvement project, funded by a grant from the Metropolitan Transportation Commission, is bolstered by an additional \$400,000 of investment in infrastructure and programming for the arts in FY2019. Investments in the arts at the most prominent public plaza by the City and its partners will continue annually.
- In FY 2019, the Office of Economic Development (OED) launched new economic development initiatives to better support small, independently-owned businesses. These include: improving OED's outreach & communications with small businesses, increasing support for businesses navigating the permitting process, modifying the zoning ordinance to support small local businesses, piloting new small business assistance and retention programs, and increasing marketing, technical assistance, and networking opportunities for locally-owned retail and services businesses. OED will continue its support of these and other initiatives in FY 2020 and beyond.

Taken together, these projects may make Berkeley a more attractive location for business, catalyze more development activity, and ultimately generate new business activity and employment opportunity in the growing economic sectors mentioned above.

How do the skills and education of the current workforce correspond to employment opportunities in the jurisdiction?

The City of Berkeley features a population that is exceptionally well-educated. Seventy-two percent of Berkeley's population (age 25 and up) has a bachelor's degree or more education, compared to just 32.5 percent for California overall (2013-2017 ACS). That said, there are certainly unmet needs among the City's unemployed, underemployed and low income populations. There is still a strong need to provide relevant job skills training and employment opportunities for these populations.

Describe any current workforce training initiatives, including those supported by Workforce Investment Boards, community colleges and other organizations. Describe how these efforts will support the jurisdiction's Consolidated Plan.

The City has contracted with workforce development programs to provide training, education and job placement for low income, under-employed, and unemployed residents in addition to administering local hire policies and a youth employment program:

- Inter-City Services provides employment, training, and education and continues to serve veterans as funded under the Governor's 15 percent Discretionary pool of Workforce Investment Act (WIOA) funds.
- Biotech Partners operates the Biotech Academy at Berkeley High School, targeting youth from under-represented populations in the fields of science and technology (African American, Latino, South East Asian, female and low income youth) and who may be at risk of not graduating from high school.
- The Bread Project provides training in culinary arts and bakery production, and includes the formerly incarcerated as their target population. They operate a social enterprise (wholesale bakery) that creates opportunities for trainees to obtain crucial on-the-job experience.
- Rising Sun Center for Opportunity (formerly known as Rising Sun Energy Center) Green Energy Training Services (GETS) provides pre-apprenticeship classroom and hands-on training in the Building and Construction trades which serves as a pathway for careers in construction including green and clean technologies. Rising Sun also operates the California Youth Energy Services (CYES) program funded by the CA Public Utilities Commission, providing summer jobs for youth conducting residential energy audits.
- Berkeley Youth Alternatives (BYA) receives WIOA funding through Alameda County Workforce Development Board (ACWDB) to provide workforce development services to in-school and outof-school youth. The area of workforce development is a focus area for increased coordination, including establishing methods to maximize and leverage resources. BYA, utilizing city funds, provides training to disadvantaged youth in all aspects of park and landscape maintenance in addition to summer and after-school programs for children and youth.
- UC Theatre Concert Careers Pathways (UCCCP) is a nine-month program for young people ages 17-25, providing workshops and paid internships for participants to learn all aspects of live music venue production.
- Continuing the City's Local Hire policies which include the Community Workforce Agreement (CWA) between the City of Berkeley and the Building trades (created in 2011) which applies to publicly funded construction projects estimated at \$500,000 or above, and, the First Source local hiring policy which applies to both public infrastructure projects estimated between \$100,000 -\$499,999 and private development over 7,500 square feet. develop the
- The YouthWorks employment program continued its partnerships with City and nonprofit agencies. YouthWorks targets low income, at-risk youth and provides all youth with workplace

skills training. City of Berkeley departments and local community agencies serve as worksites providing valuable work experience to Berkeley youth 14-25 years old.

- The City's Recreation Division of the Park, Recreation & Waterfront Department partners with the Berkeley Unified School District and YouthWorks on the Achievers Program, which provides leadership development, career exploration and peer-led tutoring. This program is also used as a stepping stone for entry into the City's YouthWorks program.
- Funded through the City's Public Works Department, the Downtown Streets Team, a non-profit organization, homeless and low-income persons volunteer to beautify commercial districts while engaging in case management and employment services.

Does your jurisdiction participate in a Comprehensive Economic Development Strategy (CEDS)?

No

If so, what economic development initiatives are you undertaking that may be coordinated with the Consolidated Plan? If not, describe other local/regional plans or initiatives that impact economic growth.

The City participates in a number of regional economic development initiatives and strategies:

- East Bay Economic Development Alliance is a next-generation, cross-sector membership organization dedicated to growing the economy from the inside out. Working with the world-class companies, leading research institutions, passionate community organizations, small business leaders, and forward thinking local government agencies that constitute the membership, East Bay EDA represents the collective identity of the East Bay and the special power of a fully functional regional partnership. The organization conducts research, advocacy, and marketing to attract business investment to the region.
- Berkeley-Emeryville Bio is a collaboration of Berkeley and Emeryville to support and grow the cities' biotechnology and medical research business cluster. The efforts have paid off: Berkeley is experiencing substantial development of new programs and buildings that support the local bioscience industry. In addition to the QB3 Garage and EBI² incubators on UC Berkeley's campus (as well as the planned QB3 Bakar BioEnginuity hub, at Woo Hon Fai Hall, 2625 Durant Avenue), West Berkeley, near Emeryville, is becoming a second nexus of biotech innovation. The result of a unique public-private sector partnership between UC Berkeley, UCSF, Lawrence Berkeley National Laboratory, Wareham Development, and the cities of Berkeley and Emeryville, the QB3 East Bay Innovation Center (EBIC) offers top-quality wet-laboratories, along with office space for support functions, a common lunch and break area, and a formal conference room. Nearby, the nearby Bonneville Labs offers co-working facilities for life sciences entrepreneurs and others who require lab space for R&D. Both see continuous demand for their facilities and rarely have space available.

Discussion

N/A

MA-50 Needs and Market Analysis Discussion

Are there areas where households with multiple housing problems are concentrated? (include a definition of "concentration")

The City of Berkeley does not currently allocate funds on a geographic basis and does not have a HUD approved Neighborhood Revitalization Strategy Area. Funds are allocated to organizations that provide services to low income households and the homeless population.

Are there any areas in the jurisdiction where racial or ethnic minorities or low-income families are concentrated? (include a definition of "concentration")

HUD regulations stipulate that the City should not allocate funds to an area of minority concentration unless certain conditions are met. Minority concentration is defined as when "the percentage of households in a particular racial or ethnic minority group is at least 20 percentage points higher than the percentage of that minority group for the housing market area, i.e. the Metropolitan Statistical Area (MSA) in which the proposed housing is to be located."

The City of Berkeley is divided into the following neighborhoods: Central, Greater Downtown, North East, South, South East, and West (see "Berkeley Neighborhoods" map). Each neighborhood consists of several census tracts which is more reflective of the City's areas for market purposes. When the neighborhoods are compared to the City as a whole, none meets the "concentrated" standard for Asian, African American, or Latino residents. Based on the 2010 Census data, the areas closest to concentrated are African Americans in South Berkeley and Latinos in West Berkeley but they do not meet the definition of "concentration."

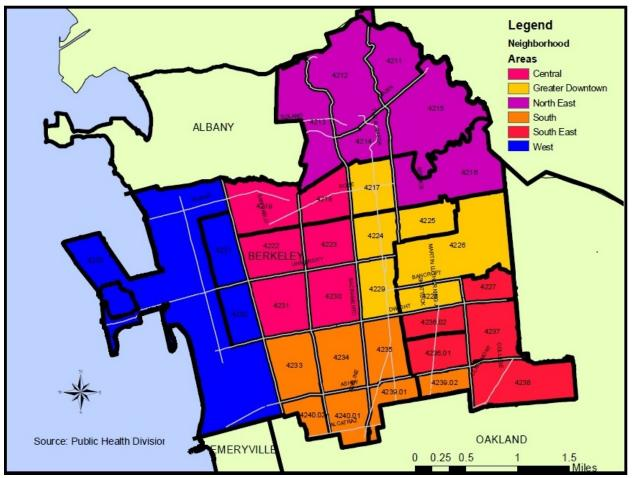


Figure 11 – Berkeley Neighborhoods

What are the characteristics of the market in these areas/neighborhoods?

N/A

Are there any community assets in these areas/neighborhoods?

N/A

Are there other strategic opportunities in any of these areas?

N/A

Strategic Plan

SP-05 Overview

Strategic Plan Overview

The purpose of the Strategic Plan is to identify the priority needs of the City and describe strategies that the City will undertake to serve the priority needs. The Strategic Plan includes the following sections:

- Geographic Priorities
- Priority Needs
- Influence of Market Conditions
- Anticipated Resources
- Institutional Delivery Structure
- Goals
- Public Housing Accessibility and Involvement
- Barriers to Affordable Housing
- Homelessness Strategy
- Lead-based Paint Hazards
- Anti-Poverty Strategy
- Monitoring

SP-10 Geographic Priorities – 91.215 (a)(1)

Geographic Area

1	Area Name:	BERKELEY
	Area Type:	
	Other Target Area Description:	N/A
	HUD Approval Date:	N/A
	% of Low/ Mod:	N/A
	Revital Type:	N/A
	Other Revital Description:	
	Identify the neighborhood boundaries for this target area.	
	Include specific housing and commercial characteristics of this target area.	N/A
	How did your consultation and citizen participation process help you to identify this neighborhood as a target area?	N/A
	Identify the needs in this target area.	N/A
	What are the opportunities for improvement in this target area?	N/A
	Are there barriers to improvement in this target area?	N/A

Table 56 - Geographic Priority Areas

General Allocation Priorities

Describe the basis for allocating investments geographically within the jurisdiction (or within the EMSA for HOPWA)

The City of Berkeley is divided into the following neighborhoods: Central, Greater Downtown, North East, South, South East, and West (see "Berkeley Neighborhoods" map in section MA-50). However, the City does not allocate federal funds based on geography. It funds a variety of services targeting low income and homeless people that are located in all parts of the jurisdiction.

SP-25 Priority Needs - 91.215(a)(2)

Priority Needs

1	Priority Need Name	Affordable Housing
	Priority Level	High
	Population	Fight Extremely Low Income Low Income Moderate Income Large Families Families with Children Elderly Chronic Homelessness Individuals Families with Children Mentally III Chronic Substance Abuse Veterans Persons with HIV/AIDS
		Victims of Domestic Violence Unaccompanied Youth Elderly Frail Elderly Persons with Mental Disabilities Persons with Physical Disabilities Persons with Developmental Disabilities Persons with Developmental Disabilities Persons with Alcohol or Other Addictions Persons with HIV/AIDS and their Families Victims of Domestic Violence
	Geographic Areas Affected	BERKELEY
	Associated Goals	Increase Affordable Housing Supply and Quality
	Description	Approximately 90 percent of the HOME funds and 54 percent of CDBG funding will be utilized for the affordable housing development and rehabilitation. This includes affordable multi-family housing funded through the City's Housing Trust Fund and single family rehabilitation programs funded with CDBG.

	Basis for Relative Priority	As mentioned in the Needs Assessment Section, 43.9 percent of Berkeley households are considered "low income" per HUD definitions and 23.3 percent of the City as a whole has a severe cost burden of 50 percent or more of their income for housing. There is a strong need for more affordable housing options in the City. It is expected that federal funding will be allocated to these activities during the period covered by the consolidated plan.
2	Priority Need Name	Homelessness
	Priority Level	High
	Population	Extremely Low Income Low Income Families with Children Elderly Chronic Homelessness Individuals Families with Children Mentally III Chronic Substance Abuse Veterans Persons with HIV/AIDS Victims of Domestic Violence Unaccompanied Youth BERKELEY
	Areas Affected	
	Associated Goals	Provide Homeless Prevention, Emergency Shelter, Outreach and Rapid Re- Housing services
	Description	Approximately 90 percent of the ESG funds will be used for Rapid Re-Housing, Emergency Shelter, Outreach and Homeless Prevention activities. The remainder will be used to fund the Homeless Management Information System and for the administration of the program.
	Basis for Relative Priority	ESG funds are expected to be allocated to these activities during the period of the consolidated plan.
3	Priority Need Name	Non-Housing Community Development

OMB Control No: 2506-0117 (exp. 06/30/2018)

Priority Level	High
Population	Hign Extremely Low Income Low Income Large Families Families with Children Elderly Chronic Homelessness Individuals Mentally III Chronic Substance Abuse Veterans Elderly Frail Elderly Persons with Mental Disabilities Persons with Physical Disabilities Persons with Alcohol or Other Addictions Persons with HIV/AIDS and their Families Victims of Domestic Violence
Geographic Areas Affected	Non-housing Community Development BERKELEY
Associated Goals	Improve Public Facilities and Public Services
Description	CDBG funds will be used for public facility improvements and public services. Approximately 42 percent of CDBG funding available each year will be used for 1) renovations to facilities operated by non-profits for homeless and other low- income populations and 2) public services such as homeless and fair housing services for low-income populations.
Basis for Relative Priority	Federal funds are expected to be allocated to these resources during the period of the consolidated plan.

Table 57 – Priority Needs Summary

Narrative (Optional)

The Consolidated Plan Section NA-05 through NA-50 provides detail on the priority needs in Berkeley.

BERKELEY

SP-30 Influence of Market Conditions – 91.215 (b)

Influence of Market Conditions

Affordable	Market Characteristics that will influence
Housing Type	the use of funds available for housing type
Tenant Based	The City currently does not use HOME funds for TBRA but the City may consider it as an
Rental	increasing number of Berkeley residents face a housing cost burden. As previously
Assistance	discussed, in total, a housing cost burden greater than 50 percent of income affects 10,005
(TBRA)	households, with the majority of those comprised of rental households (8,075 rental and
	1,930 homeowner).
TBRA for Non-	The City does not currently use HOME funds for TBRA.
Homeless	
Special Needs	
New Unit	The characteristics of Berkeley's market that would substantiate the need for funding new
Production	affordable unit production include the cost of land, pre-development costs, cost of
	construction, and economic conditions including income/employment levels. HOME funds
	can be used in the development of new unit production for projects offering affordable
	housing at various levels.
Rehabilitation	The City contains an old housing stock with more than 90 percent of all housing
	constructed before 1980. As the housing stock continues to age, the need for
	rehabilitation will increase. Other factors influencing the use of funds include economic
	conditions since it would affect whether property owners have the funds for repair. The
	expense of construction is also continuing to increase. Labor shortages continue, as
	documented annually by the National Association of Homebuilders, and recently increasing
	prices for imported materials make the Bay Area an expensive place to renovate. The
	region has many older homes and much demand for contractor services. According to the
	June of 2019 San Jose Mercury News report, "Planning to Renovate in the Bay Area? Be
	Prepared to Wait," year long waiting lists for contractor services are not uncommon for
	those seeking renovations (<u>https://www.mercurynews.com/2019/06/19/planning-to-</u>
	remodel-in-the-bay-area-be-prepared-to-wait/).
Acquisition,	As economic conditions change and housing cost burdens increase, HOME and CDBG funds
including	continue to be a possible source of gap financing for acquisition and preservation
preservation	projects. Increasingly, the City is unable to use federal funds for these projects because
	affordable housing developers cannot take the time required to complete a NEPA prior to
	site acquisition due to intense market competition for sites. Three of the four sites
	proposed in the 2019 Housing Trust Fund Request for Proposal had been acquired prior to
	City funding application or would be acquired prior to fund award. The local HUD office
	has advised that HOME funds cannot be used for any of these projects.

Table 58 – Influence of Market Conditions

<u>Note</u>: There is no Consolidated Plan generated Table 55 Berkeley. Tables 56, 57 and 58 show up after Table 59.

Page 126 of 227

SP-35 Anticipated Resources - 91.215(a)(4), 91.220(c)(1,2)

Introduction

Anticipated Resources

Program	Source of	Uses of Funds	Exp	ected Amoun	ar 1	Expected	Narrative	
	Funds		Annual Allocation: \$	Program Income: \$	Prior Year Resources: \$	Total: \$	Amount Available Remainder of ConPlan \$	Description
CDBG	public -	Acquisition						See below
	federal	Admin and Planning						
		Economic Development						
		Housing	2,738,258	255,925	222,352	3,216,536	16,082,678	
		Public Improvements						
		Public Services						
HOME	public -	Acquisition						See below
	federal	Homebuyer assistance						
		Homeowner rehab						
		Multifamily rental new						
		construction						
		Multifamily rental rehab						
		New construction for	778,383	20,000	0	798,383	3,991,915	
		ownership						
		TBRA						

Program	Source of	Uses of Funds	Exp	ected Amoun	t Available Yea	ar 1	Expected	Narrative
	Funds		Annual Allocation: \$	Program Income: \$	Prior Year Resources: \$	Total: \$	Amount Available Remainder of ConPlan \$	Description
ESG	public - federal	Conversion and rehab for transitional housing Financial Assistance Overnight shelter Rapid re-housing (rental assistance) Rental Assistance Services	234,354	0	0	234,354	1,171,770	See below
		Transitional housing						

Table 59 - Anticipated Resources

Explain how federal funds will leverage those additional resources (private, state and local funds), including a description of how matching requirements will be satisfied

Many of the housing and community services programs described in the Consolidated Plan will continue to be delivered by nonprofit community based organizations. The City contracts with a wide range of housing and service providers using CDBG, HOME, ESG, Community Services Block Grant (CSBG), General Fund, and other sources of funding. These organizations leverage significant financial and in-kind support from individual community members, foundations, and private organizations that help meet the needs identified in this plan.

In addition to leveraging at the individual agency level, the City has historically matched the investment of CDBG, HOME, and ESG dollars with the investment of General Funds. In PY18 over three quarters of the funding for community agency programs came from General Funds. The City anticipates using all of its HOME funds for multifamily residential new construction and rehabilitation. These types of projects virtually always require multiple sources of federal, state and other funding, which project sponsors are able to leverage with a commitment of local funds, including HOME. The City will use local funds, such as those from the City's Measure O housing bond and mitigation fee revenue in the Housing Trust Fund, to ensure continued compliance with the HOME match requirements.

Consolidated Plan

BERKELEY

The City meets the dollar for dollar match requirements for the ESG program by allocating General Funds to various homeless services providers. Shelter programs alone receive over \$348,489 in City General Funds each year.

If appropriate, describe publically owned land or property located within the jurisdiction that may be used to address the needs identified in the plan

The City has long-term leases of City-owned property with non-profit organizations that address the needs identified. Programs operating in leased City-owned properties include:

- Dorothy Day House Year-round and Emergency Winter Shelters and Community Resource Center;
- BOSS' Harrison House Shelter for Homeless men, women and families;
- BOSS' Sankofa House emergency shelter for homeless families;
- Women's Daytime Drop-In Center's Bridget House transitional housing for homeless families; and
- Bay Area Community Services Pathways Stair Center.

The City also has long-term leases for affordable permanent housing at:

- Ocean View Gardens;
- UA Cooperative Housing; and
- William Byron Rumford Senior Plaza.

The City has committed more than \$27 million in local funding for the development of the City-owned Berkeley Way parking lot to address the needs identified in the plan. On September 9, 2014, after a Request for Qualifications process, the City Council approved the selection of a development team consisting of Bridge Housing, the Berkeley Food and Housing Project, and Leddy Maytum Stacy Architects (LMSA) as the preferred development team for the site. Since then the City has been working closely with the project team on a three-part project including homeless services and meal space, emergency shelter, permanent supportive housing, and affordable apartments. The project sponsors have secured all required funding and construction will begin in spring 2020.

The City is currently exploring the possible use of the City-owned Ashby BART station area are rights as well as the West Berkeley Services Center

as possible future housing sites.

Discussion

N/A

SP-40 Institutional Delivery Structure – 91.215(k)

Explain the institutional structure through which the jurisdiction will carry out its consolidated plan including private industry, non-profit organizations, and public institutions.

Responsible Entity	Responsible Entity Type	Role	Geographic Area Served
Resources for Community	Non-profit organization (HOME	Affordable rental housing	Region
Development	CHDO)	development and management	
Berkeley Housing Authority	РНА	Public Housing	Jurisdiction
Berkeley Food & Housing Project	Non-profit organizations	Homelessness	Region
Center for Independent Living	Non-profit organizations	Affordable Housing	Jurisdiction
		OwnershipRental	
Eden Council for Hope and	Non-profit organizations	Non-homeless special needs	Region
Opportunity (ECHO)		Public Services	
Habitat for Humanity	Non-profit organizations	Affordable Housing	Jurisdiction
		Ownership	
Satellite Affordable Housing	Non-profit organization (HOME	Affordable rental housing	Region
Associates	CHDO)	development and management	
City of Berkeley	Government	Non-homeless special needs	Jurisdiction
		Economic Development	

Table 60 - Institutional Delivery Structure

Assess of Strengths and Gaps in the Institutional Delivery System

Due to past and ongoing efforts, the City of Berkeley has strong working relationships with other jurisdictions and public agencies in the delivery system. Examples of coordination and collaboration include:

- Membership in the EveryOne Home Leadership board by City of Berkeley staff, Berkeley community agencies, and public agencies across the county;
- Countywide coordinated planning and implementation of the Coordinated Entry System;
- Monthly coordination meeting between Housing and Community Services Department and Planning Department staff; and
- Joint development of outcomes to use in homeless program contracts by the Cities of Berkeley and Oakland, and several Alameda County agencies, starting in 2019.

Although there are needs for additional services and housing, no specific gaps in the delivery system have been identified. Many of the housing and community services programs described in the Consolidated Plan are delivered by nonprofit community based organizations. The City contracts with a wide range of housing and service providers using CDBG, HOME, ESG, CSBG, General Fund, and other sources of funding. These organizations leverage significant financial and in-kind support from individual community members, foundations, and private organizations that help meet the needs identified in this plan.

Homelessness Prevention Services	Available in the Community	Targeted to Homeless	Targeted to People with HIV
	Homelessness Prevention	Services	
Counseling/Advocacy	X	Х	
Legal Assistance	X		
Mortgage Assistance	X		
Rental Assistance	X	Х	
Utilities Assistance	X		
	Street Outreach Serv	vices	
Law Enforcement	X	Х	
Mobile Clinics	X	Х	
Other Street Outreach Services	X	Х	
	Supportive Service	es	·
Alcohol & Drug Abuse	X	Х	
Child Care	X		
Education	X		
Employment and Employment Training	X	Х	
Healthcare	X		
HIV/AIDS	X		
Life Skills	X	Х	
Mental Health Counseling	X	Х	
Transportation	X	Х	
	Other		

Table 61 - Homeless Prevention Services Summary

Page 133 of 227

Describe how the service delivery system including, but not limited to, the services listed above meet the needs of homeless persons (particularly chronically homeless individuals and families, families with children, veterans and their families, and unaccompanied youth)

Alameda County's Continuum of Care (CoC) is comprised of three Consolidated Plan jurisdictions: the Cities of Berkeley and Oakland, and the Alameda County HOME Consortium. The CoC held community-wide meetings and several focus groups to determine how best to prioritize the use of Emergency Shelter Grant (ESG) funds. All three jurisdictions' Consolidated Plans include the goals of the EveryOne Home Plan (the CoC Strategic Plan). The goals are:

- Prevent homelessness and other housing crises;
- Increase permanent housing opportunities for homeless and high risk households;
- Provide wrap-around services to ensure housing stability and quality of life—no wrong door to help;
- Measure success and report outcomes; and

Develop long-term leadership and political will, which includes inter jurisdictional cooperation and participation in the CoC.

Describe the strengths and gaps of the service delivery system for special needs population and persons experiencing homelessness, including, but not limited to, the services listed above

The North County Coordinated Entry System Housing Resource Center (HRC) is located in Berkeley and serves people who are literally homeless in Berkeley, Albany and Emeryville. The HRC, operated by Bay Area Community Services (BACS), conducts assessments using the standardized assessment tool and matches homeless eligible people to available services and resources including shelters and transitional housing, , as well as a range of services listed in Table 57 to support people both before and after they are housed. City staff and BACS facilitate bimonthly case conferences with homeless service agency partners to discuss individual cases and coordinate care based on needs and available resources.

The City invests approximately \$3.5 million annually in homeless services through community agency contracts funded by City General Fund and federal funds. Starting in PY19, the City will allocate additional local funds collected pursuant to Measure P, a tax passed by voters in November 2018funds. Funding for coordinated entry accounts for 37 percent of the City's investment in homeless services while 29 percent goes to support drop in centers and emergency shelters. Supportive housing and case management account for 17 percent, transitional housing eight percent and rapid rehousing, rep payee and other services account for seven percent of the City's homeless funding. City dollars are

Consolidated Plan

BERKELEY

Page 134 of 227

overwhelmingly invested in emergency services that focus on addressing basic needs. With the implementation of the CES, HRCs prioritize serving people with the highest needs with the goal of placing people in permanent housing as quickly as possible but many more resources, particularly, permanent housing subsidies, are needed.

The North County HRC has assessed more than 1,200 people in the past two years, of which 53 percent are presumed to be chronically homeless based on self-report. The City of Berkeley administers approximately 260 Shelter Plus Care vouchers. However, only 25-30 vouchers turn over annually, meaning the vast majority of chronically homeless people will not have access to PSH vouchers when they need them. The City recently received approval to expand one of its Shelter Plus Care project to add 53 more vouchers for a total of 313. This expansion will allow for more permanent housing placements in PY19. However, in many cases the cost of rent exceeds HUD's rent ceilings making it challenging for people with vouchers to find eligible housing units

Provide a summary of the strategy for overcoming gaps in the institutional structure and service delivery system for carrying out a strategy to address priority needs

In November of 2018, Berkeley voters passed Measure P, which raises transfer taxes on high-value real estate transactions by an estimated \$6-8M annually. As of June 30, 2019, approximately \$3.4 million in proceeds had been realized from this tax. Berkeley City Council has allocated funds to expanding shelter, adding employment and health care services for homeless people, funding an RV parking program, and additional permanent subsidies for homeless families. Berkeley voters also passed a bond measure in November 2018 to raise \$135 million for affordable housing.

SP-45 Goals Summary – 91.215(a)(4)

Goals Summary Information

Sort	Goal Name	Start	End	Category	Geographic	Needs Addressed	Funding	Goal Outcome Indicator
Order		Year	Year		Area			
1	Increase Affordable	2020	2024	Affordable	BERKELEY	Affordable	CDBG:	Rental units constructed:17
	Housing Supply and			Housing		Housing	\$7,380,285	Household Housing Unit
	Quality							
								Rental units rehabilitated:
							HOME:	80 Household Housing Unit
							\$3,352,149	
								Homeowner Housing
								Rehabilitated:
								165 Household Housing Unit
2	Improve Public Facilities	2020	2024	Non-Housing	BERKELEY	Non-Housing	CDBG:	Public Facility or
	and Public Services			Community		Community	\$5,714,135	Infrastructure Activities other
				Development		Development		than Low/Moderate Income
								Housing Benefit:
								2,000 Persons Assisted
								Public service activities other
								than Low/Moderate Income
								Housing Benefit:
								5,525 Persons Assisted

Sort Order	Goal Name	Start Year	End Year	Category	Geographic Area	Needs Addressed	Funding	Goal Outcome Indicator
3	Provide Homeless	2020	2024	Homeless	BERKELEY	Homelessness	ESG:	Tenant-based rental
	Prevention, Emergency						\$1,171,770	assistance / Rapid Rehousing:
	Shelter, Outreach and							50 Households Assisted
	Rapid Re-Housing							
								Emergency Shelter: TBD
								Households Assisted
								Outreach: 500 Households
								Assisted
								Prevention: TBD Households Assisted

Table 62 – Goals Summary

Goal Descriptions

1	Goal Name	Increase Affordable Housing Supply and Quality
	Goal Description	CDBG and HOME funds will be used for affordable housing acquisition and rehabilitation, and single family rehabilitation programs.
2	Goal Name	Improve Public Facilities and Public Services
	Goal Description	CDBG funds will be used to rehabilitate public facilities and homeless and fair housing public services.
3	Goal Name	Provide Homeless Prevention, Emergency Shelter, Outreach and Rapid Re-Housing services
	Goal Description	ESG funds will be used to provide outreach, services emergency shelter and/or rapid re-Housing to literally homeless households.

Estimate the number of extremely low-income, low-income, and moderate-income families to whom the jurisdiction will provide affordable housing as defined by HOME 91.315(b)(2)

The number of new affordable housing units created during the Consolidated Plan period will depend on the amount of HOME and CDBG funds available to the City, the availability of other sources of affordable housing development funding, and the cost of rehabilitating and constructing affordable housing in Berkeley. Generally, the City has experienced declining allocations of federal funding combined with rising costs of housing development and operation. Assuming an average of \$500,000 in HOME funds per year, a 5 year Consolidated Plan period, and the maximum allowable HOME subsidy per unit of \$185,136 per two bedroom unit, the City will provide funding for at least 4 extremely low income units and 10 low income units in the Consolidated Plan period. This does not include the hundreds of previously created HOME and CDBG units which the City continues to monitor for compliance.

OMB Control No: 2506-0117 (exp. 06/30/2018)

SP-50 Public Housing Accessibility and Involvement – 91.215(c)

Need to Increase the Number of Accessible Units (if Required by a Section 504 Voluntary Compliance Agreement)

N/A

Activities to Increase Resident Involvements

N/A

Is the public housing agency designated as troubled under 24 CFR part 902?

No

Plan to remove the 'troubled' designation

N/A

SP-55 Barriers to affordable housing - 91.215(h)

Barriers to Affordable Housing

The City adopted its *Housing Element* (HE) for the 5th RHNA cycle on April 28, 2015. The HE serves as the City's framework for housing goals and policies, detailing programs needed for meeting existing and future housing needs and for increasing affordable housing opportunities. The 5th Cycle HE addresses the planning period of January 31, 2015 to January 31, 2023 and the 6th cycle will address the next eight years. The 2015 HE contains an evaluation of potential constraints to housing production. The following narrative is adapted from the report.

To identify potential constraints to housing production, City staff analyzed the specific constraint categories as described in state law and discussed the City's regulations with local developers. Planning and zoning regulations establish rules for how land may be used, thereby limiting the amount of development in a city. Although local ordinances and policies are typically adopted to protect the health, safety, and welfare of residents, they may have the consequence of creating constraints to the development of housing. This consequence may be intentional (as is the case with growth control ordinances) or unintentional (such as with certain zoning requirements).

Additionally, a 2018 study by Bay Area Council's Economic Institute entitled, "Policy Choices and the Affordability Crisis in Alameda County," notes that Alameda County added 125,000 jobs since 2012, but only permitted 27,505 housing units over the same period

(http://www.bayareaeconomy.org/files/pdf/AlamedaHousing.pdf). This competitive market for housing encourages pricing to climb for both for sale homes and rental properties across all market segments. That same study identified Berkeley's progressive ADU policies as a model for cities to expand affordability and build additional units on existing parcels. As previously stated in MA-40, Berkeley is working to address constraints that have been identified and improve existing successful initiatives, like the ADU program. Expanding the Housing Trust Fund through ballot approved bond and fee structures additionally addresses the issue of high costs facing affordable housing development.

As described in MA-40 and NA-10 the major constraints facing Berkeley are housing costs and an ongoing need for policy changes, which are being addressed by existing City programs and/or by State directives. The development record and densities of approved projects are the best evidence that there are not significant constraints to housing production imposed by the city of Berkeley. However, housing policies must continually be revisited to minimize potential constraints. Some areas of potential change identified in 2015 included: identification and consideration of options to revise the zoning regulations in lower and medium-density areas for infill developments, consideration of revisions to the accessory dwelling unit regulations, and continued improvement to the development review process.

Strategy to Remove or Ameliorate the Barriers to Affordable Housing

As stated in MA-40, the following are considered potential constraints in Berkeley: accessory dwelling unit (ADU) requirements, infill development regulations and permit review process. Outlined below are strides the City has made, either through local initiative or by State direction, to lessen these constraints:

ADUs: The city of Berkeley has revised its ADU ordinance three times since 2015 and is about to undergo another round of changes. The current ordinance was less restrictive than State regulations in terms of allowable size (e.g. there was no limiting relationship between the size of the primary and the accessory dwelling unit), parking (ADUs were not required to provide off-street parking) and setbacks (the state required 5 feet, Berkeley only required 4 feet). After new State ADU law comes into effect on January 1, 2020, existing constraints will be removed, as outlined in Berkeley's 2015 Housing Element.

Infill Development: Additionally, while the zoning ordinance includes five multi-family zoning districts and the City has seen a number multi-family development projects, Housing Policy H-34 of the 2015 Housing Element encourages the review of infill development regulations in residential districts to identify and change possible constraints. Since adoption of the 2015 Housing Element, the City of Berkeley has increased density in the Telegraph Avenue Commercial District and is currently engaged in active planning processes for the Adeline Corridor and Southside Priority Development Areas. Furthermore, Assembly Bill 2923, signed by the Governor in 2019, requires the City of Berkeley to adopt Transit Oriented Development at Ashby and North Berkeley BART stations within the next two years. These projects help to lessen the constraints on infill development.

Permitting Process: The permit process in Berkeley may be considered a constraint to housing production, although based on the amount of affordable and market-rate development that has been approved and the density of those projects, it does not appear to have deterred new development and the City met most of the previous California Regional Housing Needs Assessment (RHNA) targets. However, Policy H-34 of the 2015 Housing Element calls for the City to continue to improve and streamline the development review process and to evaluate regulations to identify and reduce unnecessary impediments to housing development and affordable housing projects. Since the 2015 Housing Element was adopted, the City has begun a process to develop objective standards for zoning, which will help streamline the permitting process. In addition, State housing law packages adopted in 2017, 2018 and 2019 have created new pathways for streamlining projects with a majority of affordable units (e.g. SB-35). In addition to State Law, the City is examining its regulations, with the intent of simplifying and clarifying regulations, through its Zoning Ordinance Revision Project. Although this won't streamline the permitting process, it will provide the public with a document that is easy to read and easy to understand.

SP-60 Homelessness Strategy – 91.215(d)

Reaching out to homeless persons (especially unsheltered persons) and assessing their individual needs

The North County HRC is focused on single adults who are literally homeless in Berkeley, Emeryville and Albany. The staff at the North County HRC work in close partnership with Berkeley homeless service partners who provide a range of services including shelter, transitional housing, SSI advocacy, primary care, mental health and alcohol and other drug services, and drop-in services.

HRC staff conduct assessments through 211 referrals, during HRC drop-in hours, and at regularly scheduled service partner locations. Additionally, assessments are conducted on the streets, in parks and at encampments throughout Berkeley with the goal of identifying individual needs and matching them to appropriate and available resources including physical and mental health services, housing navigation services, shelter, transitional housing programs, addiction services and SSI advocacy. Services providers are focused on removing barriers and quickly moving people into permanent housing. Housing navigators support participants in a variety of ways from housing problem solving to, assisting with identification documents to housing search activities. The HRC outreach team partners with the City's Homeless Outreach and Treatment Team (HOTT) and University of California Berkeley's Outreach staff.

Addressing the emergency and transitional housing needs of homeless persons

The HRC assesses people to determine needs and appropriate and available resources. Initial conversations are geared towards housing problem solving with the goal of reconnecting people with housed friends or family. In some cases, these conversations are supported with one-time limited financial assistance. The HRC is the access point into emergency shelter, transitional housing, rapid rehousing financial assistance, and will provide housing search assistance and other housing supports. On a daily basis, HRC staff identify the number of shelter and transitional housing beds available and reach out to people who have been assessed and have expressed interest in shelter to fill the beds. Additionally, depending on the need and availability of shelter beds, the HRC will support medically fragile people who are working with housing navigators or partnering agency case managers with short-term motel stays when a more permanent housing placement is imminent. HRC will also make referrals through this front door to other existing services in the community, such as medical services, alcohol and other drug treatment programs, and SSI advocacy.

Helping homeless persons (especially chronically homeless individuals and families, families with children, veterans and their families, and unaccompanied youth) make the transition to permanent housing and independent living, including shortening the period of time that individuals and families experience homelessness, facilitating access for homeless individuals

and families to affordable housing units, and preventing individuals and families who were recently homeless from becoming homeless again.

The intake and assessment process assists HRC staff in understanding an individual's level of need and the level of assistance needed.

The goal of this process is to ensure people are matched as quickly as possible to the appropriate amount of assistance needed to end their homelessness (typically rapid re-housing) and reserve the most costly interventions (permanent supportive and transitional housing) for those with the highest needs and greatest barriers.

Additionally, staff has access to small amounts of one-time flexible funds to support people's successful transition to these opportunities. Staff utilizes rapid rehousing funds to quickly move people into housing. This typically includes paying the security deposit and approximately six months of rental assistance; the monthly subsidy decreases over the six month period. Due to the exorbitant rental prices rents in the bay area, HRC staff have incorporated larger units in their portfolio. This has allowed people with limited income and a willingness to share housing more opportunities to be permanently housed.

Help low-income individuals and families avoid becoming homeless, especially extremely low-income individuals and families who are likely to become homeless after being discharged from a publicly funded institution or system of care, or who are receiving assistance from public and private agencies that address housing, health, social services, employment, education or youth needs

Low income households in Berkeley at risk of homelessness and being discharged from institutions will benefit from the groundwork laid by the Alameda County-wide Homeless Continuum of Care (CoC). The CoC's discharge planning efforts are summarized below.

<u>Health Care</u>: Persons are not routinely discharged from health care facilities into homelessness, and the CoC worked with a variety of health care institutions to reduce discharges into literal homelessness. California recently enacted Senate Bill (SB) 1152 that outlines requirements of hospitals and emergency departments related to the care and discharge of homeless patients. The Alameda County Health Care Services Agency (HCSA), a member of the HUD CoC, convened several work group sessions on the new legislation in partnership with the Northern California Hospital Council and its members. The sessions focused on improving collaboration and coordination among the CoC and community-based agencies including training and information sharing on coordinated entry processes. The County and hospitals have established several medical respite/recuperative care programs for homeless patients exiting emergency departments and hospitals with a large project in the planning phases on formal federal land. The County also established a locally funded housing subsidy pool to provide permanent housing subsidies for high priority homeless patients in Skilled Nursing Facilities and hospitals. Finally, Alameda County actively participates in a Medicaid waiver program

Consolidated Plan

BERKELEY

focused on expanding resources and collaboration among health and housing providers to address homelessness.

<u>Mental Health</u>: The CoC works with Housing Services Office of Behavioral Health Care Services (BHCS) to improve discharge planning from mental health facilities. To that end, the Housing Services Office, with coordination by the CoC created a homelessness prevention/rapid re-housing fund, modeled after and delivered in partnership with the Homeless Prevention and Rapid Re-Housing Program. The fund has been used to help hospitalized persons continue to pay rent so units are not lost, or to obtain units upon exit from the facility. The CoC worked with permanent supportive housing providers to develop protocols allowing tenants hospitalized for more than 30 days to retain their units. The CoC and the Housing Services Office trained staff on how to assess patients' housing needs and assist in resolving them as part of discharge planning, utilizing the Office's centralized housing resource database and webpage. BHCS also contracts for dedicated emergency hotel beds for use while ACT teams work on locating permanent housing. BHCS also pays subsidies for licensed residential care facilities to which people routinely exit and expanded this program over the past year. BHCS is also working on a new crisis and transitional residential program for homeless individuals with a serious mental illness.

SP-65 Lead based paint Hazards - 91.215(i)

Actions to address LBP hazards and increase access to housing without LBP hazards

While lead-based paint was banned in 1978 by the U.S. Consumer Product Safety Commission (CPSC), it is still a significant problem in cities where the housing stock is relatively old and built before the ban. In Berkeley, over 90 percent of the housing stock was built before 1979.

The City of Berkeley Childhood Lead Poisoning Prevention Program collaborates with the Berkeley Health, Housing & Community Services Department's State lead-certified Risk Assessor/Inspector, Project Designer, and Project Monitor. Berkeley's program also provides case management services to families with children who have elevated blood lead levels. Services range from Public Health Nursing case management for children with blood lead levels above 15 $\mu g/dL$ to health education for children with levels between 5-14 $\mu g/dL$.

The Alameda County Healthy Homes Department (ACHHD) also has a HUD Lead Hazard Control grant to remediate lead hazards in qualifying Berkeley housing units that are vacant, or occupied by a low income household with either a child under 6, a pregnant woman, or a child under 6 years who visits twice a week for at least three hours each time. Since July 1, 2015, ACHHD has completed lead evaluations at 52 pre-1978 low-income housing units and has made 49 housing units lead-safe at 21 properties. The ACHHD was recently awarded a new 42-month lead hazard control grant which is expected to begin January 1st, 2020. The ACHHD will market to and expects to enroll eligible Berkeley properties into the program which will complete 144 units County-wide over the grant period.

ACHHD provides lead safety and healthy housing training. Since July 1, 2015, the ACHHD has provided lead safety training to 23 individuals with the City of Berkeley, associated with Berkeley-based non-profits, or with residential properties or housing-related businesses in Berkeley including Community Energy Services Corp, Berkeley Mission Homes, and the Northern California Land Trust. In addition, broader healthy housing training, which included lead safety, was provided to 6 City of Berkeley staff. The ACHHD plans to continue to make lead safety training opportunities available for City of Berkeley staff, organizations, and property owners.

The ACHHD's outreach and education activities promote lead safety, regulatory compliance, and participation in ACHHD lead hazard control grant programs to property owners, property managers. The ACHHD coordinates lead poisoning prevention outreach activities with the City of Berkeley Public Health. Outreach partners and locations for property owner presentations, staff trainings, and literature distribution have included the Berkeley Rent Stabilization Board and Permit Office, the Berkeley Housing Authority, Tool Lending Library, North Berkeley Senior Center, YMCA, Berkeley Apartment Owners Association, the East Bay Rental Housing Association which is in Oakland but serves Berkeley property owners, the Ecology Center, and local paint and hardware stores. The ACHHD participates in local collaborations and with partners including the Berkeley Tobacco Prevention Coalition, Bay Area Lead Programs, Berkeley Black Infant Health, Kerry's Kids, Rebuilding Together East Bay North, Habitot, and the Safe Kids Coalition.

Consolidated Plan

BERKELEY

OMB Control No: 2506-0117 (exp. 06/30/2018)

How are the actions listed above related to the extent of lead poisoning and hazards?

The City's old housing stock increases the risk of lead-based paint hazard. Approximately 87 percent of renter-occupied units are built before 1980. For owner-occupied units, the figure is 94 percent. There have been years of education and assistance to the public but the City does not know the extent of lead poisoning and hazards. The City will continue to take action as necessary to reduce lead-based paint hazards as required by HUD regulations.

How are the actions listed above integrated into housing policies and procedures?

All participants of the City's Housing Choice Voucher Program and prospective tenants of a pre-1978 residential building are required to receive a copy of the EPA booklet entitled "Protect Your Family From Lead in Your Home." Landlords must also provide a disclosure form for the tenants to sign that informs them either of any known lead-based paint the property or that no testing has been done. The Alameda County Lead Poisoning Prevention Program also provides information to property owners, realtors, and contractors. The actions above will also assist the City in meeting its policy of encouraging housing types that are environmentally and chemically safe, a policy of the City of Berkeley Housing Element.

SP-70 Anti-Poverty Strategy – 91.215(j)

Jurisdiction Goals, Programs and Policies for reducing the number of Poverty-Level Families

The City funds a wide variety of social service programs designed to assist households with poverty level incomes. These programs include childcare and a range of services for special needs populations, which are outlined in other sections of this Consolidated Plan. This section will highlight the City's strategies to increase livable wage employment opportunities by supporting related community services and working with public and private regional partners. Strategies include:

- Funding and refinement of anti-poverty programs provided by community-based organizations and by the City. Federally funded community agency contracts are outlined in the Annual Action Plan.
- Continue implementation of the City of Berkeley's Living Wage Ordinance.
- Foster regional coordination on economic development to benefit low income Berkeley residents.
- Linking homelessness and homelessness prevention programs, such as the coordinated entry system, to employment training and placement opportunities.

The City has contracted with workforce development programs to provide training, education and job placement for low income, under-employed, and unemployed residents in addition to administering local hire policies and a youth employment program:

- Inter-City Services provides employment, training, and education and continues to serve veterans as funded under the Governor's 15 percent Discretionary pool of Workforce Investment Act (WIOA) funds.
- Biotech Partners operates the Biotech Academy at Berkeley High School, targeting youth from under-represented populations in the fields of science and technology (African American, Latino, South East Asian, female and low income youth) and who may be at risk of not graduating from high school.
- The Bread Project provides training in culinary arts and bakery production, and includes the formerly incarcerated as their target population. They operate a social enterprise (wholesale bakery) that creates opportunities for trainees to obtain crucial on-the-job experience.
- Rising Sun Center for Opportunity (formerly known as Rising Sun Energy Center) Green Energy Training Services (GETS) provides pre-apprenticeship classroom and hands-on training in the Building and Construction trades which serves as a pathway for careers in construction including green and clean technologies. Rising Sun also operates the California Youth Energy Services (CYES) program funded by the CA Public Utilities Commission, providing summer jobs for youth conducting residential energy audits.
- Berkeley Youth Alternatives (BYA) receives WIOA funding through Alameda County Workforce Development Board (ACWDB) to provide workforce development services to in-school and out-of-school youth. The area of workforce development is a focus area for increased coordination,

including establishing methods to maximize and leverage resources. BYA, utilizing city funds, provides training to disadvantaged youth in all aspects of park and landscape maintenance in addition to summer and after-school programs for children and youth.

• UC Theatre Concert Careers Pathways (UCCCP) is a nine-month program for young people ages 17-25, providing workshops and paid internships for participants to learn all aspects of live music venue production.

The City's anti-poverty strategy continues to be closely tied to the funding of approximately 50 community agencies to provide services as described above to enable people in poverty to attain self-sufficiency, support at-risk youth to succeed in school and graduate, and protect the health and safety of low income people. The City also funds anti-poverty programs with general funds for job training and creation/job placement agencies.

How are the Jurisdiction poverty reducing goals, programs, and policies coordinated with this affordable housing plan

The City will undertake the following additional actions to reduce poverty which are coordinated with this Consolidated Plan:

- Continuing the City's Local Hire policies which include the Community Workforce Agreement (CWA) between the City of Berkeley and the Building trades (created in 2011) which applies to publicly funded construction projects estimated at \$500,000 or above, and, the First Source local hiring policy which applies to both public infrastructure projects estimated between \$100,000 -\$499,999 and private development over 7,500 square feet. These policies work towards creating a pathway into building and construction trades jobs for Berkeley residents.
- The YouthWorks employment program will continue its partnerships with the YMCA Teen Center, Public Health Division, Berkeley Public Library, Public Works Department and Parks, Recreation and Waterfront Department. YouthWorks targets low income, at-risk youth from and provides all youth with training regarding important workplace skills. City of Berkeley departments and organizations serve as worksites providing valuable work experience to Berkeley youth. YouthWorks provides positive and meaningful youth-focused activities, which address youth unemployment, crime and poverty, teach fundamental life and workplace skills and help them to explore, prepare for, transition, and ultimately succeed in the world of work. YouthWorks will continue to develop and coordinate new opportunities for Berkeley youth in the public service jobs.

SP-80 Monitoring – 91.230

Describe the standards and procedures that the jurisdiction will use to monitor activities carried out in furtherance of the plan and will use to ensure long-term compliance with requirements of the programs involved, including minority business outreach and the comprehensive planning requirements

<u>Monitoring Completed Developments</u>: The Housing Services Division of the Health, Housing and Community Services Department (HHCS) is responsible for monitoring affordable housing developments funded with Housing Trust Fund (HTF) money to ensure ongoing compliance with federal regulations under the HOME and CDBG programs and other local requirements. The HTF Program pools funds from various sources to achieve the City's General Plan and Consolidated Plan goals of developing and preserving long-term affordable housing. To achieve this purpose, the City provides loan and grants to qualified developers to undertake activities which create, preserve and expand the City's affordable housing stock. The federal and local requirements are incorporated in the development loan agreements and regulatory agreements associated with each project. Currently, there are a total of 54 HTF properties subject to a regulatory agreement. Of the 54 HTF properties, 46 are rental properties of which 17 have HOME-assisted units. The monitoring procedures are documented in the *City of Berkeley Monitoring Procedures for the HTF Program*.

<u>Monitoring During Construction</u>: Consistent with federal requirements and good lending practices, the City is very involved in monitoring funded developments during construction. Individual projects may require a varying degree of City staff involvement depending upon the project size, complexity of the construction activity, type of sponsor, and subrecipient's development expertise/process.

<u>Community Agency Services Contract Monitoring</u>: HHCS staff both prepare and monitor more than 50 community agency contracts for services annually. The City requires outcome reporting for all community agency contracts, and has drawn on outcome reporting information in the RFP process since November 2003.

<u>Community Facilities Improvements Monitoring</u>: The CDBG Coordinator reviews the contract between the non-profit and the general contractor to ensure that all local and federal requirements are passed on. The CDBG Coordinator is responsible for submitting the Semi-Annual Labor Enforcement Report (HUD 4710) and the Annual Contractor and Subcontractor Activity Report (HUD 2516). These reports include both information from the community facility improvement projects and information from any other construction activity undertaken by the HHCS.

<u>Senior and Disabled Home Rehabilitation Loans Monitoring</u>: The City's contracts include insurance and permitting requirements, payment instructions, the construction drawings and the scope of work detailing the work to be executed. The payment schedules and change orders document the procedure employed to implement payments, changes to the scope of work and time schedules. All pre 1978

properties must employ lead-safe work practice and are tested when the work is completed to ensure there has not been contamination during the construction process.

The program administrative staff processes the progress payments for work completed. The progress payments are based on 95 percent of the cost associated in the line item breakdown for the work completed. The progress payment includes the pay request, payment tabulation, lien waivers and approved permit signatures. All payments require the owner(s), Contractor, and the City's Project Manager/Inspector to approve the payment. The final five percent retainage payment is held for 31 days after the Notice of Completion has been recorded and any documentation that may be required to close out the contract. In order to refine the program, improve services, and ensure the program is meeting current needs, staff incorporate both participant feedback and improvements identified through routine program review into program procedures and Council approved guidelines.

Page 150 of 227

Expected Resources

AP-15 Expected Resources – 91.220(c)(1,2)

Introduction

Anticipated Resources

Program	Source of	Uses of Funds	Expe	ected Amour	nt Available Ye	ar 1	Expected	Narrative
	Funds		Annual Allocation: \$	Program Income: \$	Prior Year Resources: \$	Total: \$	Amount Available Remainder of ConPlan \$	Description
CDBG	public - federal	Acquisition Admin and Planning Economic Development						See below
		Housing Public Improvements Public Services	2,738,258	255,925	222,352	3,216,536	16,082,678	
HOME	public - federal	Acquisition Homebuyer assistance Homeowner rehab Multifamily rental new construction						See below
		Multifamily rental rehab New construction for ownership TBRA	778,383	20,000	0	798,383	3,991,915	

Program	Source of	Uses of Funds	Expe	ected Amour	nt Available Ye	ar 1	Expected	Narrative
	Funds		Annual Allocation: \$	Program Income: \$	Prior Year Resources: \$	Total: \$	Amount Available Remainder of ConPlan \$	Description
ESG	public - federal	Conversion and rehab for transitional housing Financial Assistance Overnight shelter Rapid re-housing (rental assistance)						See below
		Rental Assistance Services Transitional housing	234,480	0	0	234,480	1,171,770	

AP Table 63 - Expected Resources – Priority Table

Explain how federal funds will leverage those additional resources (private, state and local funds), including a description of how matching requirements will be satisfied

Many of the housing and community services programs described in the Consolidated Plan will continue to be delivered by nonprofit community based organizations. The City contracts with a wide range of housing and service providers using CDBG, HOME, ESG, Community Services Block Grant (CSBG), General Fund, and other sources of funding. These organizations leverage significant financial and in-kind support from individual community members, foundations, and private organizations that help meet the needs identified in this plan.

In addition to leveraging at the individual agency level, the City has historically matched the investment of CDBG, HOME, and ESG dollars with the investment of General Funds. In PY18 over three quarters of the funding for community agency programs came from General Funds. The City meets the HOME 25 percent match requirement. The City meets the dollar for dollar match requirements for the ESG program by allocating General Funds to various homeless services providers. Shelter programs alone receive over \$348,489 in City General Funds each year.

If appropriate, describe publically owned land or property located within the jurisdiction that may be used to address the needs identified in the plan

The City has long-term leases of City-owned property with non-profit organizations that address the needs identified. Programs operating in leased City-owned properties include:

- Dorothy Day House –Year-round and Emergency Winter Shelters and Community Resource Center
- BOSS' Harrison House Shelter for Homeless men, women and families;
- BOSS' Sankofa House emergency shelter for homeless families;
- Women's Daytime Drop-In Center's Bridget House transitional housing for homeless families; and
- Bay Area Community Services Pathways Stair Center.

The City also has long-term leases for affordable permanent housing at:

- Ocean View Gardens;
- UA Cooperative Housing; and
- William Byron Rumford Senior Plaza.

The City has committed more than \$27 million in local funding for the development of the City-owned Berkeley Way parking lot to address the needs identified in the plan. On September 9, 2014, after a Request for Qualifications process, the City Council approved the selection of a development team consisting of Bridge Housing, the Berkeley Food and Housing Project, and Leddy Maytum Stacy Architects (LMSA) as the preferred development team for the site. Since then the City has been working closely with the project team on a three-part project including homeless services and meal space, emergency shelter, permanent supportive housing, and affordable apartments. The project sponsors have secured all required funding and construction will begin in spring 2020.

The City is currently exploring the possible use of the City-owned Ashby BART station area are rights as well as the West Berkeley Services Center as possible future housing sites.

Discussion

Page 153 of 227

Annual Goals and Objectives

AP-20 Annual Goals and Objectives

Goals Summary Information

Goal Name	Start	End	Category	Geographic	Needs Addressed	Funding	Goal Outcome Indicator
	Year	Year		Area			
Improve affordable	2020	2024	Affordable	BERKELEY	Affordable	CDBG:	Rental units constructed: 3 to 4
Housing Supply and			Housing		Housing	\$1,476,057	Household Housing Unit
Quality							
							Rental units rehabilitated:
							16 Household Housing Unit
						\$690,430	
							Homeowner Housing Rehabilitated:
							33 Household Housing Unit
							_
Improve Public	2020	2024	Non-Housing	BERKELEY	Non-Housing	CDBG:	Public Facility or Infrastructure
Facilities and Public			Community		Community	\$1,142,827	Activities other than Low/Moderate
Services			Development		Development		Income Housing Benefit:
							400 Persons Assisted
							Public service activities other than
							Low/Moderate Income Housing
							Benefit:
							1,105 Persons Assisted
							,
	Improve affordable Housing Supply and Quality Improve Public Facilities and Public	YearImprove affordable2020Housing Supply and	YearYearImprove affordable20202024Housing Supply and11Quality11Improve Public20202024Facilities and Public11	YearYearImprove affordable20202024AffordableHousing Supply andImproveImproveImproveImproveValueImprove20202024Non-HousingImprove Public20202024Non-HousingFacilities and PublicImproveImproveImprove	YearYearAreaImprove affordable20202024AffordableBERKELEYHousing Supply and QualityImprove AffordableImprove AffordableImprove AffordableImprove AffordableImprove AffordableImprove Public20202024Non-HousingBERKELEYFacilities and PublicImprove AffordableImprove AffordableImprove AffordableBERKELEY	YearYearAreaImprove affordable20202024AffordableBERKELEYAffordableHousing Supply and QualityImprove AffordableImprove AffordableHousingHousingHousingImprove Public20202024Non-HousingBERKELEYNon-HousingImprove Public20202024Non-HousingBERKELEYNon-HousingFacilities and Public1Improve Public20202024Non-HousingCommunity	YearYearAreaImprove affordable20202024AffordableBERKELEYAffordableCDBG:Housing Supply and QualityHousingHousingHousingHousing\$1,476,057QualityImprove PublicImprove Public20202024Non-HousingBERKELEYNon-HousingImprove Public20202024Non-HousingBERKELEYNon-HousingCDBG:Facilities and Public20202024Non-HousingCDBG:CommunityCDBG:

OMB Control No: 2506-0117 (exp. 06/30/2018)

Sort Order	Goal Name	Start Year	End Year	Category	Geographic Area	Needs Addressed	Funding	Goal Outcome Indicator
3	Provide Homeless	2020	2024	Homeless	BERKELEY	Homelessness	ESG:	Tenant-based rental assistance /
	Prevention,						\$234,354	Rapid Rehousing: 10 Households
	Emergency Shelter,							Assisted
	Outreach and Rapid							
	Re-Housing							Emergency Shelter: TBD Households
								Assisted
								Outreach: 100 Households Assisted
								Prevention: TBD Households
								Assisted

Table 64 – Goals Summary

Goal Descriptions

1	Goal Name	Increase Affordable Housing Supply and Quality
	Goal Description	CDBG and HOME funds will be used for affordable housing acquisition and rehabilitation, and single family rehabilitation programs.
2	Goal Name	Improve Public Facilities and Public Services
	Goal Description	CDBG funds will be used to rehabilitate public facilities and homeless and fair housing public services.
3	Goal Name	Provide Homeless Prevention, Emergency Shelter, Outreach and Rapid Re-Housing
	Goal Description	ESG funds will be used to provide outreach, services emergency shelter and/or rapid re-Housing to literally homeless households.

Projects

AP-35 Projects - 91.220(d)

Introduction

With its CDBG, HOME, and ESG funds, the City of Berkeley will fund eligible projects in the following categories: housing development, rehabilitation and services projects, public services, public/community facility improvement projects, emergency shelter grant programs, program planning and administration, and the Housing Trust Fund.

Projects

#	Project Name
1	Housing Services
2	Single Family Rehabilitation Programs
3	Housing Trust Fund
4	Public Services
5	Community Facility Rehabilitation
6	Rapid Rehousing and HMIS Activities

Table 65 – Project Information

Describe the reasons for allocation priorities and any obstacles to addressing underserved needs

See sections NA and MA of the Consolidated Plan.

AP-38 Project Summary

Project Summary Information

1	Project Name	Housing Loan Services
	Target Area	BERKELEY
	Goals Supported	Increase Affordable Housing Supply and Quality
	Needs Addressed	Affordable Housing
	Funding	CDBG: \$70,008
	Description	City staff provide loan services to support single family rehabilitation, housing trust fund projects, and other federally funded housing related activities.
	Target Date	6/30/2021
	Estimate the number and type of families that will benefit from the proposed activities	The project will serve approximately 106 active housing rehabilitation loans.
	Location Description	Various locations within the City of Berkeley.
	Planned Activities	Services provided under this project will include accounting, processing loan payments and loan payoff demands, deeds of reconveyance, lien releases and loan subordination requests, collections, personal financial analysis, and structuring of temporary repayment agreements.
2	Project Name	Single Family Rehabilitation Programs
	Target Area	BERKELEY
	Goals Supported	Increase Affordable Housing Supply and Quality
	Needs Addressed	Affordable Housing
	Funding	CDBG: \$917, 708
	Description	Activities related to single family rehabilitation efforts will be funded under this project. These projects will cover health and safety improvements as well as accessibility improvements such as the installation of ramps/lifts for low income homeowners and renters.
	Target Date	6/30/2021
	Estimate the number and type of families that will benefit from the proposed activities	The project will benefit an estimated 44 low-income households annually.

Consolidated Plan

Page 157 of 227

	Location Description	Various locations within the City of Berkeley.
	Planned Activities	Activities include health and safety, accessibility, and energy efficiency improvements. CIL's program removes barriers to housing for 21 low- income, disabled residents by installing ramps, lifts and making other interior and exterior modifications to ensure accessibility of their homes. Habitat for Humanity provides home repairs, access modifications, and safety upgrades 18 low-income households focusing on essential health and safety of the home. City staff work with senior and/or disabled homeowners, providing loans of up to \$100,000 for the Senior & Disabled Home Rehabilitation Loan Program.
3	Project Name	Housing Trust Fund
	Target Area	BERKELEY
	Goals Supported	Increase Affordable Housing Supply and Quality
	Needs Addressed	Affordable Housing
	Funding	CDBG: \$488,341 HOME: \$690,430
	Description	Activities that provide funding for City staff in support of projects funded with City of Berkeley Housing Trust Fund dollars, includes funding for projects and CHDO operating funds.
	Target Date	6/30/2021
	Estimate the number and type of families that will benefit from the proposed activities	17 units (households) will be directly supported with federal funding during the five-year Consolidated Plan period for an average of 3-4 per year. During the same time period staff will also support the development of an additional 371 affordable units with local funds. These totals will include 34 senior units and 81 special needs (homeless and/or disabled units).
	Location Description	Citywide
	Planned Activities	City staff actively facilitate development, rehabilitation and/or preservation of affordable housing through working with developers, other city staff, lenders and other public agencies for the acquisition and rehabilitation of multi-family housing.
4	Project Name	Public Services
	Target Area	BERKELEY
	Goals Supported	Improve Public Facilities and Public Services
	Needs Addressed	Homelessness Non-Housing Community Development

Consolidated Plan

	Funding	CDBG: \$453,921
	Description	Services including homeless programs (daytime respite, men's shelter and Coordinated Entry System), and fair housing services are funded under this project.
	Target Date	6/30/2021
	Estimate the number and type of families that will benefit from the proposed activities	1,105 low-income and homeless households are expected to be served through these activities.
	Location Description	Citywide
	Planned Activities	Bay Area Community Services operates Berkeley's Coordinated Entry System which will screen, conduct intakes, and provide housing navigation services to approximately 920 people. Berkeley Food and Housing Program will provide emergency shelter to approximately 115 adult homeless men. Eden Council for Hope and Opportunity will provide outreach, training, fair housing counseling services to up to 70 households, investigation of an estimated 25 fair housing complaints, 10 tenant/landlord mediations, and 10 fair housing testing/audits with follow-up training for non-compliant property owners.
5	Project Name	Community Facility Rehabilitation
	Target Area	BERKELEY
	Goals Supported	Improve Public Facilities and Public Services
	Needs Addressed	Non-Housing Community Development
	Funding	CDBG: \$688,906
	Description	Activities that fund the rehabilitation of public facilities are funded under this project.
	Target Date	6/30/2021
	Estimate the number and type of families that will benefit from the proposed activities	It is projected that improved community facility improvements provided by the City of Berkeley administered program will benefit a minimum of 409 people. The number of beneficiaries may increase as new community facility projects are identified through the upcoming NOFA.
	Location Description	Various locations within the City of Berkeley.

	Planned Activities	Activities include improving community facilities by funding substantial rehabilitation to applicants of the City administered Community Facility Improvement Program. Additionally, the City of Berkeley's Adult Mental Health Clinic and the City's Public Health Clinic will both are planned to be completed, serving some of the City's lowest income and most vulnerable populations.
6	Project Name	Emergency Shelter, Outreach, Rapid Rehousing and HMIS Activities
	Target Area	BERKELEY
	Goals Supported	Provide Homeless Prevention, Emergency Shelter, Outreach and Rapid Re-Housing services
	Needs Addressed	Homelessness
	Funding	ESG: \$234,354
	Description	ESG funds will be used for Emergency Shelter, Outreach, Rapid Re- Housing and HMIS costs.
	Target Date	6/30/2021
	Estimate the number and type of families that will benefit from the proposed activities	10 households will be served with rapid rehousing financial assistance. 100 persons will be assisted with Street Outreach. No persons will be assisted with Emergency Shelter or Homeless Prevention activities during this year's plan.
	Location Description	Various locations.
	Planned Activities	ESG funds will be used to provide financial assistance and housing relocation and stabilization services to rapidly re-house approximately 10 households, and support approximately 100 people through street outreach and engagement activities.

AP-50 Geographic Distribution – 91.220(f)

Description of the geographic areas of the entitlement (including areas of low-income and minority concentration) where assistance will be directed

As discussed in MA-50, the City does not have areas of low income or minority concentration and therefore does not allocate federal funds geographically.

Geographic Distribution

Target Area	Percentage of Funds
BERKELEY	100

Table 66 - Geographic Distribution

Rationale for the priorities for allocating investments geographically

N/A

Discussion

Affordable Housing

AP-55 Affordable Housing – 91.220(g)

Introduction

This section includes HOME-funded units only. The City does not anticipate that any new construction will be completed in the year July 1, 2020 – June 30, 2021. As of this writing in November 2019, the City is working with six proposed development projects with a total of 386 permanent housing units and more than \$71 million in City funding, including \$1.8 million (three percent) in HOME funds. At least two developments will start construction in spring 2019, and are expected to be completed in the following program year (2021-2022), adding 177 units to the City's Housing Trust Fund portfolio, including a portion of HOME units.

One Year Goals for the Number of Households to be Supported		
Homeless	0	
Non-Homeless	0	
Special-Needs	0	
Total	0	

Table 67 - One Year Goals for Affordable Housing by Support Requirement

One Year Goals for the Number of Households Supported Through		
The Production of New Units	0	
Total	0	
Table 68 - One Year Goals for Affordable Housing by Support Type		

Discussion

AP-60 Public Housing – 91.220(h)

Introduction

The Berkeley Housing Authority (BHA) is not a department of the City of Berkeley. BHA Board members are appointed by the Mayor and confirmed by the City Council.

Actions planned during the next year to address the needs to public housing

N/A. The BHA no longer owns any public housing.

Actions to encourage public housing residents to become more involved in management and participate in homeownership

N/A

If the PHA is designated as troubled, describe the manner in which financial assistance will be provided or other assistance

N/A

Discussion

AP-65 Homeless and Other Special Needs Activities – 91.220(i)

Introduction

The City uses a variety of approaches to support homeless and other vulnerable populations.

Describe the jurisdictions one-year goals and actions for reducing and ending homelessness including

Reaching out to homeless persons (especially unsheltered persons) and assessing their individual needs

HRC staff will continue to conduct assessments through 211 referrals, during HRC drop-in hours, and at regularly scheduled service partner locations, and a street based locations throughout Berkeley. Street based outreach staff will continue to engage people and provide basic necessities, such as water and hygiene kits.

Eligible people will be matched to appropriate and available resources including physical and mental health services, housing navigation services, shelter, transitional housing programs, addiction services and SSI advocacy.

The HRC will provide housing navigation services tied to rapid-rehousing and flexible financial assistance to support additional people in moving to permanent housing. Housing navigators support participants in a variety of ways from housing problem solving to, assisting with identification documents to housing search activities.

Addressing the emergency shelter and transitional housing needs of homeless persons

The City will continue to provide funding for shelter and transitional housing as described in section MA-30.

The City funds multiple agencies to provide 298 year round shelter beds, 30 seasonal shelter beds and 27 transitional housing beds. After working hours, unfilled beds are filled through an evening Shelter Reservation Hotline. The Shelter Bed Hotline opens after 7:00 pm and makes available shelter beds operated by BFHP that were not filled after the daytime shelter bed reservation process. Sometimes people have a bed reserved but do not come in to the shelter in the evening. Before this program was implemented in 2009, these beds stayed vacant all night.

Helping homeless persons (especially chronically homeless individuals and families, families with children, veterans and their families, and unaccompanied youth) make the transition to permanent housing and independent living, including shortening the period of time that individuals and families experience homelessness, facilitating access for homeless individuals and families to affordable housing units, and preventing individuals and families who were

recently homeless from becoming homeless again

Housing Navigators focus on the highest need people, which are prioritized using the standardized assessment tool. They assist with collecting identification documentation needed to apply for housing opportunities, housing searches and linking participants to services that will help to retain housing. The City's Shelter Plus Care COACH Project will be expanded by 53 vouchers this year. These vouchers will be matched to the highest need people in North County through the county's HomeStretch process. The City's Aging Services Division will support enrolled participants with housing search and retention services, regardless of the age of the participant.

The North County HRC has flexible and rapid rehousing funds, which assist in reducing people's length of homelessness. The City allocates ESG, and City and County General Funds to support these efforts. While funding is available, providers report that the lack of available units with rents within HUD's Fair Market Rent (FMR) makes it difficult to rapidly re-house participants within the County. Often, participants are being housed in neighboring counties making it challenging to provide ongoing housing retention services. This has resulted in some delays in spending City of Berkeley ESG funds for rapid re-housing. Starting in PY19, the City of Berkeley has shifted a portion of its ESG allocation to fund the Pathway Stair Center and HRC outreach. Also, the HRC has incorporated more shared housing opportunities through the use of larger units. This has provided people with limited income and a willingness to share housing more opportunities to be permanently housed.

Helping low-income individuals and families avoid becoming homeless, especially extremely low-income individuals and families and those who are: being discharged from publicly funded institutions and systems of care (such as health care facilities, mental health facilities, foster care and other youth facilities, and corrections programs and institutions); or, receiving assistance from public or private agencies that address housing, health, social services, employment, education, or youth needs

The City uses General Funds to fund services that prevent people who are not literally homeless but are at imminent risk of homelessness per the HUD Homeless definition (Category 2) from becoming homeless. Prevention assistance may include support to a household to retain its current housing or to move to other housing without having to become literally homeless. While the ESG regulations allow for federal funds to be provided to those categorized as "at-risk" but not necessarily at "imminent risk", Berkeley uses its ESG funds for rapidly rehousing people who are literally homeless.

Berkeley funds prevention assistance for people who meet "immediate risk" criteria defined as:

"An individual or family who will imminently lose their primary nighttime residence, provided that:

- the primary nighttime residences will be lost within 14 days of the day of application for homeless assistance;
- No subsequent residence has been identified; and,

Consolidated Plan

• the individual or family lacks the resources of support networks, e.g., family, friends, faith-based or other social networks, needed to obtain other permanent housing."

Alameda County has mental health, foster youth, health care, and corrections discharge policies intended to prevent discharges of individuals from these systems into homelessness, described in detail in the Consolidated Plan.

The City is working with local hospitals to share information about the North County HRC and available homeless services in Berkeley to reduce discharges to local daytime drop-in centers and shelters that can't support the needs of medically fragile people with severe disabling conditions. The City will continue to participate in countywide and regional efforts to reduce discharges into homelessness.

Discussion

The City of Berkeley supports a wide range of homeless programs, including emergency/crisis drop in centers and shelters, transitional housing, permanent supportive housing, prevention and rapid rehousing services. All contracted service providers report outcomes based on the countywide outcome standards developed by EveryOne Home, in order to inform future adjustments to the service system.

AP-75 Barriers to affordable housing – 91.220(j) Introduction:

N/A

Actions it planned to remove or ameliorate the negative effects of public policies that serve as barriers to affordable housing such as land use controls, tax policies affecting land, zoning ordinances, building codes, fees and charges, growth limitations, and policies affecting the return on residential investment

As stated in section MA-40, the following are considered potential constraints in Berkeley: accessory dwelling unit (ADU) requirements, infill development regulations and permit review process. While the City's accessory dwelling unit requirements meet state law, they may be a constraint to development of additional units; therefore, the 2015 *Housing Element* includes a housing program to evaluate the regulations and consider changes to development standards for ADUs, a process that is currently underway. Additionally, while the zoning ordinance includes five multi-family zoning districts and the City has seen a number multi-family development projects, Housing Policy H-34 of the 2015 *Housing Element* encourages the review of infill development regulations in residential districts to identify and change possible constraints.

The permit process in Berkeley may be considered a constraint to housing production, although based on the amount of affordable and market-rate development that has been approved and the density of those projects, it does not appear to have deterred new development. However, Policy H-34 calls for the City to continue to improve and streamline the development review process and to evaluate regulations to identify and reduce unnecessary impediments to housing development and affordable housing projects.

With the passage of California Senate Bill 35 Berkeley, like all California cities, has an expedited path to planning and environmental approvals for affordable housing developments meeting certain Stateestablished criteria. In 2018, the City approved land use entitlements for three City-funded projects under the SB35 rules: 2012 Berkeley Way, 1601 Oxford and 2001 Ashby.

Discussion:

AP-85 Other Actions - 91.220(k)

Introduction:

The City of Berkeley uses a range of strategies to address the housing, homeless, and community development goals identified in the Consolidated Plan. This section discusses actions planned to foster and maintain affordable housing, to reduce lead-based paint hazards, to reduce the number of poverty-level families in Berkeley, and to coordinate activities in these areas with other entities.

Actions planned to address obstacles to meeting underserved needs

One of Berkeley's major obstacles to meeting underserved needs is the limited amount of federal, state, and local resources available given the diversity of needs in the community and high cost of housing in the Bay Area. The City of Berkeley will continue to pursue new State and Federal resources as available to meet underserved needs.

Actions planned to foster and maintain affordable housing

The City has several on-going programs which foster and maintain affordable housing in Berkeley:

- Rent Stabilization Program. In 1980, Berkeley residents passed the Rent Stabilization and Eviction for Good Cause Ordinance. The Ordinance regulates most residential rents in Berkeley, provides tenants with increased protection against unwarranted evictions and is intended to maintain affordable housing and preserve community diversity.
- Affordable Housing Mitigation Fee (AHMF). This fee requires developers of new market rate rental housing to pay a fee into the Housing Trust Fund or to provide affordable apartments instead. Resulting units are affordable both to people with incomes less than 50 percent of Area Median and less than 80 percent. The Council adopted a formula for increasing the rate over time.
- Condominium Conversion Ordinance (CCO). The CCO governs the conversion of rental apartments and tenancy-in-common buildings to condominiums, and other types of mutual or cooperative housing. A mitigation fee for production of permanently affordable housing will be collected.
- Commercial Linkage Fee. The Affordable Housing Mitigation Program was approved on April 20, 1993. It imposed fees on commercial new construction in which the newly constructed gross floor area is over 7,500 square feet.
- Housing Trust Fund (HTF). The City of Berkeley created its HTF in 1990 to help develop and preserve below-market-rate housing. The HTF program pools funds for affordable housing construction from a variety of sources with different requirements, makes them available through one single application process to local developers, then monitors development and operation of the funded housing.
- Inclusionary Housing Ordinance for ownership housing. The ordinance requires developers of

market rate ownership housing to include affordable ownership units or pay a fee. On November 19, 2013, City Council approved completing a nexus study to determine the appropriate fee applicable to new for-sale housing.

- Mortgage Credit Certificate. MCC is a federal income tax credit that provides qualified low
 income homebuyers a tax credit worth up to 15 percent of their annual mortgage interest paid
 on their home loan. MCC recipients adjust their federal income tax withholding, which increases
 their take-home pay, making monthly mortgage payments more affordable. The City
 participates in the Alameda County MCC program.
- Senior and Disabled Loan Rehab Program. HHCS administers the program as an effort to preserve the City's housing stock and to assist low- and moderate-income senior and disabled homeowners, funded by CDBG and CalHOME. The applicants receive a zero interest loan, secured by a deed of trust on their home, which is repaid when title to the property changes hands, normally as a result of the sale of the property or inheritance by the owner's heirs.

Actions planned to reduce lead-based paint hazards

The City will continue to comply with the Environmental Protection Agency's Renovation, Repair, and Painting Program in its Senior and Disabled Rehabilitation Loan Program. Similarly, organizations working with the City of Berkeley on single family rehabilitation will work with the City and Alameda County Lead Poisoning Prevention Programs to increase awareness of lead issues among their clients and incorporate lead safe work practices into their activities.

The City of Berkeley Public Health Division and the Alameda County Lead Poisoning Prevention Program will work together to increase awareness and knowledge about lead poisoning prevention in Berkeley including providing lead-safe painting classes, in-home consultations, garden soil lead testing kits, presentations, educational materials, and other services.

The City of Berkeley Childhood Lead Poisoning Prevention Program collaborates with the Berkeley Health, Housing & Community Services Department's State lead-certified Risk Assessor/Inspector, Project Designer, and Project Monitor. Berkeley's program also provides case management services to families with children who have elevated blood lead levels. Services range from Public Health Nursing case management for children with blood lead levels above 15 $\mu g/dL$ to health education for children with levels between 5-14 $\mu g/dL$.

The Alameda County Healthy Homes Department (ACHHD) also has a HUD Lead Hazard Control grant to remediate lead hazards in qualifying Berkeley housing units that are vacant, or occupied by a low income household with either a child under 6, a pregnant woman, or a child under 6 years who visits twice a week for at least three hours each time. Since July 1, 2015, ACHHD has completed lead evaluations at 52 pre-1978 low-income housing units and has made 49 housing units lead-safe at 21 properties. The ACHHD was recently awarded a new 42-month lead hazard control grant which is expected to begin January 1st, 2020. The ACHHD will market to and expects to enroll eligible Berkeley properties into the program which will complete 144 units County-wide over the grant period.

Consolidated Plan

ACHHD provides lead safety and healthy housing training. Since July 1, 2015, the ACHHD has provided lead safety training to 23 individuals with the City of Berkeley, associated with Berkeley-based non-profits, or with residential properties or housing-related businesses in Berkeley including Community Energy Services Corp, Berkeley Mission Homes, and the Northern California Land Trust. In addition, broader healthy housing training, which included lead safety, was provided to 6 City of Berkeley staff. The ACHHD plans to continue to make lead safety training opportunities available for City of Berkeley staff, organizations, and property owners.

The ACHHD's outreach and education activities promote lead safety, regulatory compliance, and participation in ACHHD lead hazard control grant programs to property owners, property managers. The ACHHD coordinates lead poisoning prevention outreach activities with the City of Berkeley Public Health. Outreach partners and locations for property owner presentations, staff trainings, and literature distribution have included the Berkeley Rent Stabilization Board and Permit Office, the Berkeley Housing Authority, Tool Lending Library, North Berkeley Senior Center, YMCA, Berkeley Apartment Owners Association, the East Bay Rental Housing Association which is in Oakland but serves Berkeley property owners, the Ecology Center, and local paint and hardware stores. The ACHHD participates in local collaborations and with partners including the Berkeley Tobacco Prevention Coalition, Bay Area Lead Programs, Berkeley Black Infant Health, Kerry's Kids, Rebuilding Together East Bay North, Habitot, and the Safe Kids Coalition.

Actions planned to reduce the number of poverty-level families

The City funds a wide variety of social service programs designed to assist households with poverty level incomes. These programs include childcare and a range of services for special needs populations, which are outlined in other sections of this Consolidated Plan. This section will highlight the City's strategies to increase livable wage employment opportunities by supporting related community services and working with public and private regional partners. Strategies include:

- Funding and refinement of anti-poverty programs provided by community-based organizations and by the City. Federally funded community agency contracts are outlined in the Annual Action Plan.
- Continue implementation of the City of Berkeley's Living Wage Ordinance.
- Foster regional coordination on economic development to benefit low income Berkeley residents.
- Linking homelessness and homelessness prevention programs, such as the coordinated entry system, to employment training and placement opportunities.

The City has contracted with the a number of workforce development programs to provide training,

education and job placement for low income, under-employed, and unemployed residents:

- Inter-City Services provides employment, training, and education and continues to serve veterans as funded under the Governor's 15% Discretionary pool of Workforce Investment Act (WIOA) funds.
- Biotech Partners operates the Biotech Academy at Berkeley High School, targeting youth from under-represented populations in the fields of science and technology (African American, Latino, South East Asian, female and low income youth) and who may be at risk of not graduating from high school.
- The Bread Project provides training in culinary arts and bakery production, and includes the formerly incarcerated as their target population. They operate a social enterprise (wholesale bakery) that creates opportunities for trainees to obtain crucial on-the-job experience.
- Rising Sun Center for Opportunity (formerly known as Rising Sun Energy Center) Green Energy Training Services (GETS) provides pre-apprenticeship classroom and hands-on training in the Building and Construction trades which serves as a pathway for careers in construction including green and clean technologies. Rising Sun also operates the California Youth Energy Services (CYES) program funded by the CA Public Utilities Commission, providing summer jobs for youth conducting residential energy audits.
- Berkeley Youth Alternatives (BYA) receives WIOA funding through Alameda County Workforce Development Board (ACWDB) to provide workforce development services to in-school and outof-school youth. The area of workforce development is a focus area for increased coordination, including establishing methods to maximize and leverage resources. BYA, utilizing city funds, provides training to disadvantaged youth in all aspects of park and landscape maintenance in addition to summer and after-school programs for children and youth.
- UC Theatre Concert Careers Pathways (UCCCP) is a nine-month program for young people ages 17-25, providing workshops and paid internships for participants to learn all aspects of live music venue production.
- Continuing the City's Local Hire policies which include the Community Workforce Agreement (CWA) between the City of Berkeley and the Building trades (created in 2011) which applies to publicly funded construction projects estimated at \$500,000 or above, and, the First Source local hiring policy which applies to both public infrastructure projects estimated between \$100,00 -\$499,999 and private development over 7,500 square feet. develop the
- The YouthWorks employment program continued its partnerships with City and nonprofit agencies. YouthWorks targets low income, at-risk youth and provides all youth with workplace skills training. City of Berkeley departments and local community agencies serve as worksites providing valuable work experience to Berkeley youth 14-25 years old.
- The City's Recreation Division of the Park, Recreation & Waterfront Department partners with the Berkeley Unified School District and YouthWorks on the Achievers Program, which provides leadership development, career exploration and peer-led tutoring. This program is also used as a stepping stone for entry into the City's YouthWorks program.

• Funded through the City's Public Works Department, the Downtown Streets Team, a non-profit organization, homeless and low-income persons volunteer to beautify commercial districts while engaging in case management and employment services.

The City's anti-poverty strategy continues to be closely tied to the funding of approximately 50 community agencies to provide services as described above to enable people in poverty to attain self-sufficiency, support at-risk youth to succeed in school and graduate, and protect the health and safety of low income people. The City also funds anti-poverty programs with general funds for job training and creation/job placement agencies.

Actions planned to develop institutional structure

During the next year, the City of Berkeley will continue to coordinate the housing and community services activities within the department through regular senior staff meetings and coordination on specific topics. The City's Health & Human Services and its Housing Departments merged in PY12. Since that time, senior leadership of all Divisions meets weekly to share information on Division activities which promotes closer coordination. For example, in PY2019, the Housing & Community Services Division and the Aging Services Division collaborated to hire two new staff who will provide supportive services to house homeless residents who are assisted through Continuum of Care Rental Assistance administered by the Housing & Community Services Division. The Division leadership will continue to seek opportunities to increase coordination during PY20.

Actions planned to enhance coordination between public and private housing and social service agencies

City staff will also continue to participate in the implementation of EveryOne Home, the countywide plan to end homelessness. EveryOne Home spearheads Alameda County's Continuum of Care. Staff will continue to participate in the initiative's Leadership Board, which includes most public funders of housing and homeless services in the county, as well as leadership from key community based organizations. Leadership Board membership helps coordination efforts across the county. Staff also participates in other committees composed of other funders (such as Alameda County Behavioral Health Care Services and the Social Services Agency) as well as many community based organizations.

Recent countywide collaboration efforts include the implementation and ongoing refinement of the Coordinated Entry System, issuance of an updated countywide strategic report by EveryOne Home, coordination and approval of countywide performance measures aligned with HUD priorities; and implementation of the countywide Whole Person Care funds to support the development and operations of regional housing resource centers.

City staff continue to collaborate with service agencies, from legal advocacy assistance, to disability rights organizations for unit modifications, the VA for VASH vouchers, and the Berkeley Housing Authority (BHA) for Mainstream Voucher allocations. Additionally with Project-based voucher

Consolidated Plan

BERKELEY

allocations and through work with owners of Below Market Rate units, BHA has partnered with both non-profit and for-profit developers of housing in Berkeley, to house those participating in our programs.

Discussion:

The majority of Berkeley's activities furthering the goals of the Consolidated Plan are provided by community agency partners. This will continue to be the case in PY20.

Page 173 of 227

Program Specific Requirements

AP-90 Program Specific Requirements – 91.220(I)(1,2,4)

Introduction:

Community Development Block Grant Program (CDBG) Reference 24 CFR 91.220(I)(1)

Projects planned with all CDBG funds expected to be available during the year are identified in the Projects Table. The following identifies program income that is available for use that is included in projects to be carried out.

1. The total amount of program income that will have been received before the start of	
the next program year and that has not yet been reprogrammed	\$255 <i>,</i> 925
2. The amount of proceeds from section 108 loan guarantees that will be used during the	
year to address the priority needs and specific objectives identified in the grantee's	
strategic plan.	0
3. The amount of surplus funds from urban renewal settlements	0
4. The amount of any grant funds returned to the line of credit for which the planned use	
has not been included in a prior statement or plan	0
5. The amount of income from float-funded activities	0
Total Program Income:	\$255,925

Other CDBG Requirements

1. The amount of urgent need activities	0
2. The estimated percentage of CDBG funds that will be used for activities that benefit persons of low and moderate income. Overall Benefit - A consecutive period of one, two or three years may be used to determine that a minimum overall benefit of 70 percent of CDBG funds is used to benefit persons of low and moderate income. Specify the years covered that include this Annual Action Plan.	87.00%

HOME Investment Partnership Program (HOME) Reference 24 CFR 91.220(I)(2)

1. A description of other forms of investment being used beyond those identified in Section 92.205 is as follows:

The City of Berkeley uses no forms of investment other than ones described in §92.205(b)

(Refinancing Costs).

2. A description of the guidelines that will be used for resale or recapture of HOME funds when used for homebuyer activities as required in 92.254, is as follows:

No homeownership or tenant-based rental assistance activities are anticipated for PY20.

3. A description of the guidelines for resale or recapture that ensures the affordability of units acquired with HOME funds? See 24 CFR 92.254(a)(4) are as follows:

No homeownership activities are anticipated for PY20.

4. Plans for using HOME funds to refinance existing debt secured by multifamily housing that is rehabilitated with HOME funds along with a description of the refinancing guidelines required that will be used under 24 CFR 92.206(b), are as follows:

The City of Berkeley's HTF Guidelines apply to any project using HOME funds to refinance existing debt. Per the Guidelines, Project owners submit funding requests to the City, or reply to the City's Requests for Proposals for funding, with the following information, among other things:

a) <u>As a condition precedent to funding, Owners must demonstrate an extension of affordability</u> <u>term</u>. For new HOME funds invested in the Project, the minimum affordability term is the term required by 24 CFR 92 et seq., but, typically, the required extension of affordability is 55 years.

b) <u>As a condition precedent to funding, Owners must demonstrate that the refinancing preserves</u> the affordable Project through rehabilitation.

- 1. Minimum rehab costs/unit must correspond to at least the value identified in a current physical needs assessment to ensure that the long-term needs of the Project can be met.
- 2. Typical rehab/unit costs are no less than \$10,000/unit, the minimum rehab value required by the California Debt Limit Allocation Committee Regulations.

c) Owners indicate if their refinancing request includes new construction that adds net new units to the Project

d) Owners provide extensive Project data, including audited financial statements, cash flows, rent rolls, services plans, PNAs, and rehabilitation proformas to demonstrate that:

- 1. The project is sound financially and disinvestment has not occurred
- 2. The long-term needs of the Project and residents will be met by the rehab

3. The proposed rehab is financially feasible, includes no barriers to refinancing existing mortgage loans, does not include the refinancing of any existing federal or federally-insured loans, and leverages other non-federal funds to the greatest extent possible

Emergency Solutions Grant (ESG) Reference 91.220(I)(4)

1. Include written standards for providing ESG assistance (may include as attachment)

The City's standards for providing ESG assistance are attached as Attachment 1: Alameda County Priority Home Partnership City of Berkeley Manual.

2. If the Continuum of Care has established centralized or coordinated assessment system that meets HUD requirements, describe that centralized or coordinated assessment system.

The Alameda County Continuum of Care has established its coordinated entry system (CES). The CES has regional Housing Resource Centers that provide a range of services and resources. Each HRC conducts assessments using a standardized tool that prioritizes individuals and families based on need. The people with the highest needs are matched to appropriate and available services and resources including housing navigation, emergency shelter, transitional housing, rapid rehousing and permanent supportive housing.

3. Identify the process for making sub-awards and describe how the ESG allocation available to private nonprofit organizations (including community and faith-based organizations).

The City of Berkeley was allocated \$227,398 in ESG funding for PY19. Funds will be used primarily for rapid rehousing and street outreach. Funds may be used, however, for shelter activities depending on community needs. The City of Berkeley will utilize the maximum amount possible for administration (Seven and a half percent of the grant) and allocate funds to support the County-wide Homeless Management Information System, known as InHouse.

ESG funds were allocated to the North County HRC through the FY20-24 Community Agency Request for Proposals (RFP) allocation process. Bay Area Community Services successfully competed to operate the HRC and will therefore be awarded the ESG funding.

4. If the jurisdiction is unable to meet the homeless participation requirement in 24 CFR 576.405(a), the jurisdiction must specify its plan for reaching out to and consulting with homeless or formerly homeless individuals in considering policies and funding decisions regarding facilities and services funded under ESG.

The policy-making entity for the City of Berkeley which makes decisions regarding the facilities, services, and other programs to receive funding under the Emergency Solutions Grant (ESG) is the

Berkeley City Council. The Berkeley City Council is elected by the citizens of Berkeley. The City cannot mandate that a homeless or formerly homeless individual be on the City Council. Therefore, the City must develop and implement a plan to consult with homeless or formerly homeless individuals in making policies and decisions regarding programs that receiving funding under ESG.

5. Describe performance standards for evaluating ESG.

The performance standards to be applied to ESG activities is attached as an image labeled Outcome Measures. These standards were developed in 2009-2010 through the leadership of EveryOne Home (the Continuum of Care) and partially funded by City of Berkeley General Funds. This matrix presents outcome standards for each type of program in the Continuum of Care. Most were established as a percentage of the average outcomes achieved by all County programs (for example, the average permanent housing placement rate of all emergency shelters) and will be adjusted over time to ensure continued improvement.

Rapid Re-Housing		Target
How Much?	Service Population: Unduplicated count of individuals served (HUD Element, APR Q5a)	observe
-	Service Population: Proportion of chronically homeless individuals served (HUD Element, APR Q5a)	observe
-	Service Population: Unduplicated count of households served(HUD Element, Annual Performance Report/APR Q8a)	observe
	Service Population: Proportion of chronically homeless households served (HUD Element, APR Q26a)	observe
How Well?	Data Quality: Data entry within 3 days (HUD Element, APR Q6e)	100%
	Data Quality: Completion. Adult participants with income info. recorded in HUD Element at entry and annual or exit assessments (HUD Element, APR Q18)	90%
	Average length of time from enrollment to move in (HUD Element, Apr Q22c)	60% within 2 months
With What Impact?	Are participants growing their income? (HUD Element, APR Q19a3)	50%

BERKELEY

Systemwide Performance Targets for Rapid Re-Housing Services

Consolidated Plan

Are participants accessing mainstream benefits? (HUD Element, APR Q20b)	85%
Are participants enrolled in health insurance?(HUD Element, APR Q21)	85%
Are we successfully moving people into permanent housing? (HUD Element, APR Q23a&b)	80%
Exits to Homelessness: What proportion of people exit to homeless destinations? (HUD Element APR Q23a&b)	<5%

Together Priority Home Partnership and the Housing Retention program make up the housing retention and rapid rehousing segment of the City's continuum of services. The City will continue to work with EveryOne Home and community agencies to ensure that prevention and rapid rehousing funds are fully utilized and play an important role in ending homelessness in Berkeley.

Appendix - Alternate/Local Data Sources

1 Data Source Name

Berkeley Housing Authority

List the name of the organization or individual who originated the data set.

Berkeley Housing Authority

Provide a brief summary of the data set.

The table was updated with the most current data available from PIC (PIH Information Center)

What was the purpose for developing this data set?

Provide the year (and optionally month, or month and day) for when the data was collected.

December 2019

Briefly describe the methodology for the data collection.

Describe the total population from which the sample was taken.

Describe the demographics of the respondents or characteristics of the unit of measure, and the number of respondents or units surveyed.

		Attachment 1				
	A	nnual Action Plan for PY20				
City of Berkeley CDBG, ESG and HOME Projects for 7/1/2020 - 6/30/2021						
Proj. #	Agency	Project Name	P۱	20 Allocation		
CDBG						
1	Center for Independent Living	Residential Access	\$	159,660		
2	Habitat for Humanity	Housing Rehabilitation Grant Program	\$	250,000		
3	HHCSD*	Loan Services	\$	70,008		
4	HHCSD	Senior and Disabled Rehab Program	\$	358,048		
5	HHCSD	Rehab Loans	\$	150,000		
6	HHCSD	Housing Development: M/F Rehab	\$	488,341		
		Subtotal Housing Projects	\$	1,476,057		
7	Bay Area Community Services	Coordinated Entry System	\$	248,419		
8	Berkeley Food and Housing Project	Men's Overnight Sheleter	\$	170,502		
9	Eden Housing for Hope and Oppor.	Fair Housing	\$	35,000		
		Subtotal Public Services Projects	\$	453,921		
10	HHCSD	Community Facility Improvements	\$	152,908		
11	HHCSD	PY20 (FY21) Community Facility Improvement				
		NOFA	\$	535,998		
		Subtotal Public Facilities Projects	\$	688,906		
12	HHCSD	CDBG Planning and Administration	\$	597,652		
		Subtotal Planning & Admin Projects	\$	597,652		
		**GRAND TOTAL ALL CDBG PROJECTS	\$	3,216,536		
ESG						
13	Berkeley CES Provider - BACS	Rapid Re-Housing Project	\$	69,489		
14	Berkeley CES Provider - BACS	Emergency Shelter/Street Outreach	\$	140,612		
15	HHCSD	Homeless Management Information System	\$	6,676		
16	HHCSD	Program Planning and Administration	\$	17,577		
		GRAND TOTAL ALL ESG PROJECTS	\$	234,354		
HOME						
17	HHCSD	HOME Administration	\$	79,838		
18	CHDO Operating Funds	CHDO Operating Funds	\$	28,115		
19	HHCSD	Housing Trust Fund	\$	690,430		
		***GRAND TOTAL ALL HOME PROJECTS	\$	798,383		
Notes:	* HHCSD = City of Berkeley Health, I	Housing & Community Services Department				
	**Assumes \$255,925 in Program Income and \$222,352 in unused carry over funds.					
	***Assumes \$20,000 in Program Inco	ome				

Attachment 3



COUNTY OF ALAMEDA

REGIONAL ANALYSIS OF IMPEDIMENTS TO FAIR HOUSING CHOICE

January 2020

Prepared By:

Michael Baker

INTERNATIONAL

Michael Baker International 2729 Prospect Park Drive, Suite 220 Rancho Cordova, CA 95670

TABLE OF CONTENTS

Section I		
Cover She	eet: Final Submission – 2020-2025	l-1
Section II		
Executive	Summary	II-1
Section III		
Commun	ity Engagement Process	
Section IV		
Assessme	nt of Past Goals, Actions, and Strategies	IV-1
Section V		
Assessme	nt of Past Goals, Actions, and Strategies	V-1
Section VI		
Assessme	nt of Past Goals, Actions, and Strategies	VI-1
Append	dix	
Attachme	nt 1	APX-1
Attachme	nt 2	АРХ-28
Attachme	nt 3	АРХ-35
LIST OF 7		
Table III-1	Participating Jurisdiction Outreach Efforts	
Table III-2	Organizations that Attended Stakeholder Meetings	
Table III-3	Public Comments	
Table IV-1	Analysis of 2015 Consortium Goals	
Table IV-2	Analysis of 2015 Berkeley Goals	
Table IV-3	Analysis of 2015 Oakland Goals	IV-24

Table V-1	Population Growth and Percent Change	V-2
Table V-2	Demographic Trends, Alameda County and Region, 1990, 2000, 2010, 202	17 V-3
Table V-3	Tenure and Average Household Size, 2000 and 2017	V-10
Table V-4	Homeownership and Rental Rates by Race/Ethnicity, Jurisdictions	
	and Region	V-12
Table V-5	Racial/Ethnic Dissimilarity Trends, Jurisdictions and Region	V-15
Table V-6	Contributing Factors of Segregation	V-44
Table V-7	Demographics of R/ECAPs	V-49
Table V-8	Contributing Factors of R/ECAPs	V-51
Table V-9	Opportunity Indicators, by Race/Ethnicity, Alameda County and Region	V-53
Table V-10	Contributing Factors of Disparities in Access to Opportunity	V-95
Table V-11	Housing Market Trends, Alameda County and Cities	V-99
Table V-12	2019 Point-In-Time Counts by City	V-104
Table V-13	Demographics of Households with Disproportionate Housing Needs	V-106
Table V-14	Alameda County Housing Policies and Programs Analysis	V-118
Table V-15	Mortgage Approvals by Race/Ethnicity, 2011–2017	V-124
Table V-16	Contributing Factors of Disproportionate Housing Needs	V-125
Table V-17	Publicly Assisted Housing Units by Program by Jurisdiction	V-126
Table V-18	Public Supported Households by Race/Ethnicity	V-127
Table V-19	People with a Disability in Publicly Supported Housing Units	V-128
	Publicly Supported Housing by Program Category: Units by	
	Number of Bedrooms and Number of Children	V-129
Table V-21	Contributing Factors of Publicly Supported Housing	V-138
Table V-22	Percent of People with Disabilities by Type of Disability	V-139
Table V-23	Percent of Seniors with a Disability	V-140
Table V-24	Contributing Factors of Disability and Access Issues	V-152
Table V-25	Fair Housing Organization Contacts	V-155
Table V-26	Fair Housing Complaints Forwarded to Fair Housing and	
	Equal Opportunity, 2015–2016	V-157
Table V-27	Fair Housing Complaints Forwarded to Department of Fair Employment and Housing, 2015–2019.	V-157
Tahle V-28	Contributing Factors of Fair Housing Issues	
I ADIE VI-I	Fair Housing Goals	v-Z

LIST OF FIGURES

Figure III-1	Comparison of Survey Responses to Alameda County Demographics: AgeIII-8
Figure III-2	Comparison of Survey Responses to Alameda County Demographics: GenderIII-9
Figure III-3	Comparison of Survey Responses to Alameda County Demographics: Household SizeIII-9
Figure III-4	Comparison of Survey Responses to Alameda County Demographics: RaceIII-10
Figure III-5	Comparison of Survey Responses to Alameda County Demographics: Income Less Than \$10,000III-10
Figure V-1	Race/Ethnicity Trends, 1990, North
Figure V-2	Race/Ethnicity Trends, 1990, South
Figure V-3	Race/Ethnicity Trends, 1990, East
Figure V-4	Race/Ethnicity Trends, 2000, North
Figure V-5	Race/Ethnicity Trends, 2000, South
Figure V-6	Race/Ethnicity Trends, 2000, East
Figure V-7	Race/Ethnicity Trends, 2010, North V-23
Figure V-8	Race/Ethnicity Trends, 2010, South
Figure V-9	Race/Ethnicity Trends, 2010, East
Figure V-10	National Origin, 2010, NorthV-27
Figure V-11	National Origin, 2010, SouthV-28
Figure V-12	National Origin, 2010, East V-29
Figure V-13	Limited English Proficiency, 2010, North
Figure V-14	Limited English Proficiency, 2010, SouthV-31
Figure V-15	Limited English Proficiency, 2010, East V-32
Figure V-16	Housing Tenure, Renters, 2010V-34
Figure V-17	Housing Tenure, Renters, 2017V-35
Figure V-18	Housing Tenure, Owners, 2010 V-36
Figure V-19	Housing Tenure, Owners, 2017 V-37
Figure V-20	Displacement and Gentrification, 2015 V-38
Figure V-21	Areas of White Population Increase and Asian Population Decline between 2010 and 2017

Figure V-22	Areas of White Population Increase and Black Population Decline between 2010 and 2017	. V-41
Figure V-23	Areas of White Population Increase and	
	Hispanic Population Decline between 2010 and 2017	
Figure V-24	R/ECAPs in Alameda County, 1990	
Figure V-25	R/ECAPs in Alameda County, 2000	. V-47
Figure V-26	R/ECAPs in Alameda County, 2010	. V-48
Figure V-27	Resources Map, by Census Tracts	
Figure V-28	Race/Ethnicity and Poverty, 2010, North	. V-58
Figure V-29 -	Race/Ethnicity and Poverty, 2010, South	. V-59
Figure V-30	Race/Ethnicity and Poverty, 2010, East	. V-60
Figure V-31	National Origin and Poverty, 2010, North	. V-61
Figure V-32	National Origin and Poverty, 2010, South	. V-62
Figure V-33	National Origin and Poverty, 2010, East	. V-63
Figure V-34	Resident Perceptions on Access to Low Poverty Indicators	. V-64
Figure V-35	Resident Perceptions on Access to Low Poverty Indicators	. V-65
Figure V-36	Race/Ethnicity and School Proficiency, 2010, North	. V-67
Figure V-37	Race/Ethnicity and School Proficiency, 2010, South	. V-68
Figure V-38	Race/Ethnicity and School Proficiency, 2010, East	. V-69
Figure V-39	National Origin and School Proficiency, 2010, North	. V-70
Figure V-40	National Origin and School Proficiency, 2010, South	. V-71
Figure V-41	National Origin and School Proficiency, 2010, East	. V-72
Figure V-42	Resident Perceptions on Access to Good Schools	. V-73
Figure V-43	Race/Ethnicity and Labor Market, 2010, North	. V-75
Figure V-44	Race/Ethnicity and Labor Market, 2010, South	. V-76
Figure V-45	Race/Ethnicity and Labor Market, 2010, East	. V-77
Figure V-46	National Origin and Labor Market, 2010, North	. V-78
Figure V-47	National Origin and Labor Market, 2010, South	. V-79
Figure V-48	National Origin and Labor Market, 2010, East	. V-80
Figure V-49	Resident Perceptions on Access to Jobs	. V-81
Figure V-50	System Map – North Alameda County	. V-82
Figure V-51	AC Transit System Map – Central Alameda County	. V-83
Figure V-52	AC Transit System Map –South Alameda County	. V-84
Figure V-53	Bay Area Rapid Transit Weekday System Map	. V-85

Figure V-54	Livermore-Amador Valley Transit Authority System Map V-86
Figure V-55	Resident Perceptions on Access to Transportation V-87
Figure V-56	Race/Ethnicity and Environmental Health, 2010, North V-88
Figure V-57	Race/Ethnicity and Environmental Health, 2010, South V-89
Figure V-58	Race/Ethnicity and Environmental Health, 2010, East V-90
Figure V-59	National Origin and Environmental Health, 2010, North V-91
Figure V-60	National Origin and Environmental Health, 2010, South V-92
Figure V-61	National Origin and Environmental Health, 2010, East V-93
Figure V-62	Resident Perceptions on Access to Environmental Health V-94
Figure V-63	Alameda County Median Home Sales Price (unadjusted for inflation) V-97
Figure V-64	Alameda County Median Monthly Rental Price (unadjusted for inflation) V-98
Figure V-65	Location of Affordable Rental Housing (% Rental Units Affordable to 50% AMI), 2010, North
Figure V-66	Location of Affordable Rental Housing
5	(% Rental Units Affordable to 50% AMI), 2010, South V-102
Figure V-67	Location of Affordable Rental Housing (% Rental Units Affordable to 50% AMI), 2010, EastV-103
Figure V-68	Race/Ethnicity and Households with Burden, 2010, North V-110
Figure V-69	Race/Ethnicity and Households with Burden, 2010, South V-111
Figure V-70	Race/Ethnicity and Households with Burden, 2010, East
Figure V-71	National Origin and Households with Burden, 2010, North V-113
Figure V-72	National Origin and Households with Burden, 2010, South V-114
Figure V-73	National Origin and Households with Burden, 2010, East V-115
Figure V-74	Publicly Supported Housing and Race/Ethnicity, 2010, North V-131
Figure V-75	
Figure V-76	Publicly Supported Housing and Race/Ethnicity, 2010, East V-133
Figure V-77	Publicly Supported Housing and Race/Ethnicity: Percent Voucher Units, 2010, North
Figure V-78	Publicly Supported Housing and Race/Ethnicity: Percent Voucher Units, 2010, South
Figure V-79	Publicly Supported Housing and Race/Ethnicity: Percent Voucher Units, 2010, East
Figure V-80	Disability by Type: Hearing, Vision, and Cognitive Disabilities, 2013 NorthV-141

Page 186 of 227

Figure V-81	Disability by Type: Hearing, Vision, and Cognitive Disabilities, 2013, South	/-142
Figure V-82	Disability by Type: Hearing, Vision, and	
	Cognitive Disabilities, 2013, East	/-143
Figure V-83	Disability by Type: Ambulatory, Self-Care, and Independent Living Disabilities, 2013, North	/-144
Figure V-84	Disability by Type: Ambulatory, Self-Care, and Independent Living Disabilities, 2013, South	/_1/5
		1-142
Figure V-85	Disability by Type: Ambulatory, Self-Care, and Independent Living Disabilities, 2013, East	/-146
Figure V-86	Disability by Age Group, 2013, North	/-147
Figure V-87	Disability by Age Group, 2013, South	/-148
Figure V-88	Disability by Age Group, 2013, East	/-149
Figure V-89	Resident Perceptions on Access to Opportunity Indicators for Those with	
J	Disabilities	/-151
Figure V-90	Bases of Complaints Received, 2015-2019	/-158
Figure V-91	Location of Alleged Discrimination, 2015-2019	/-158
Figure V-92	Resolution of Fair Housing Cases, 2015-2019	/-159

Section I Cover Sheet Final Submission - 2020–2025

Program Participants

County of Alameda

City of Alameda

City of Albany

City of Berkeley

City of Dublin

City of Emeryville

City of Fremont

City of Hayward

City of Livermore

City of Newark

City of Oakland

City of Piedmont

City of Pleasanton

City of San Leandro

City of Union City

Housing Authority of the City of Alameda

Housing Authority of the County of Alameda

Berkeley Housing Authority

Livermore Housing Authority

Oakland Housing Authority

Regional Analysis of Impediments to Fair Housing Choice

SIGNATURES

Section II

Executive Summary

This report reflects a countywide effort to increase fair housing choices for residents across the county. The County of Alameda, as lead agency, and multiple participating jurisdictions—the cities of Alameda, Albany, Berkeley, Dublin, Emeryville, Fremont, Hayward, Livermore, Newark, Oakland, Piedmont, Pleasanton, San Leandro, and Union City; the housing authorities for the cities of Alameda, Berkeley, Livermore, and Oakland; and the Housing Authority of the County of Alameda—have formed a regional collaborative for the purpose of completing an Analysis of Impediments to Fair Housing rules to affirmatively further fair housing.

The US Department of Housing and Urban Development (HUD) requires that an analysis of impediments be conducted every five years as part of a five-year Consolidated Plan process, which regional members plan to complete by June 30, 2020.

This section summarizes the findings of the analysis and includes an overview of the public engagement process and fair housing findings, including the primary issues and contributing factors, and identification of future goals and priorities that address these findings. To support this summary, an explanation of the Assessment of Fair Housing requirements and prevalent definitions used in this Regional Analysis of Impediments are provided.

Definitions

Below are terms frequently used throughout this report:

The **Affirmatively Furthering Fair Housing (AFFH) Tool** is a web mapping tool prepared by HUD to assist participating jurisdictions in affirmatively furthering fair housing. It includes data tables that break down the demographics of each participating jurisdiction, such as race and ethnicity, national origin, poverty, and language proficiency. The tool also includes maps displaying the population densities of people of different races, the locations of publicly supported housing, and the level of access of each racial group to resources within a participating jurisdiction.

Alameda County includes all participating jurisdictions, as defined below.

Consortium includes the geographic areas covered by HOME Consortium members, which are Urban County and Entitlement Cities, excluding Berkeley and Oakland. The Housing Authorities' service areas are covered by these geographies.

Entitlement Cities are the cities of Alameda, Berkeley, Fremont, Hayward, Livermore, Oakland, Pleasanton, San Leandro, and Union City.

Participating jurisdictions include all the entities in this regional collaboration: County of Alameda; the cities of Alameda, Albany, Berkeley, Dublin, Emeryville, Fremont, Hayward, Livermore, Newark, Oakland, Piedmont, Pleasanton, San Leandro, and Union City; and the Housing Authority of the County of Alameda, Housing

Authority of the City of Alameda, Berkeley Housing Authority, Livermore Housing Authority, and Oakland Housing Authority. Data presented within this document may say Alameda County when referring to the geographic area of the Alameda County which includes all these participating jurisdiction geographies.

Racially/Ethnically Concentrated Area of Poverty (R/ECAP) is a neighborhood (census tract) that has a poverty rate of 40 percent or more and a racial or ethnic concentration where 50 percent or more of the tract is composed of minority residents.

Region refers to the Alameda County Core Base Statistical Area (CBSA) that is used in comparative analysis. Jurisdictions included in the Alameda County CBSA are Alameda, Contra Costa, San Francisco, and San Mateo.

Urban County: Albany, Dublin, Emeryville, Newark, Piedmont, and unincorporated county.

What is Affirmatively Furthering Fair Housing?

This Regional Analysis of Impediments is prepared for the purpose of implementing fair housing rules to affirmatively further fair housing. Affirmatively furthering fair housing means to take meaningful actions that address significant disparities in housing needs and access to opportunities, replace segregated living patterns with integrated and balanced living patterns, transform R/ECAPs into areas of opportunity, and foster and maintain compliance with civil rights and fair housing laws.

In 2015, HUD required HUD program participants (participating jurisdictions) to comply with the new AFFH rule and to develop an Assessment of Fair Housing (AFH) pursuant to 24 CFR Section 5.154. An AFH includes robust community input, an analysis of housing data, and identification of fair housing issues and contributing factors to set fair housing priorities and goals. In 2018, HUD reversed the AFH requirement and in response, the California legislature passed Assembly Bill 686, which upholds the 2015 requirements for HUD program participants in California. As required by California Assembly Bill 686, this Regional Analysis of Impediments report follows the 2015 AFFH rule for completing an AFH.

Methodology

The previous Regional Analysis of Impediments was prepared in 2015 for the Alameda County HOME Consortium. The local housing authorities participated as stakeholders in the previous analysis. The cities of Oakland and Berkeley individually prepared separate Analysis of Impediments reports.

This report is a combined update of the 2015 Alameda HOME Consortium, City of Berkeley, and City of Oakland Analyses of Impediments. The following steps were taken to update the report:

- Analyze current publicly available data regarding the Alameda County demographics and housing;
- Engage with community members and stakeholders via public meetings and correspondence;
- Identify impediments to fair housing choice for Alameda County residents; and
- Develop strategies and actions for removing impediments and affirmatively furthering fair housing choice.

Analysis of demographic and housing trends was completed using data from numerous sources, including the US Census Bureau's 1990, 2000, and 2010 Decennial Census data, American Community Survey (ACS) 2012–2017 data, the Urban Displacement Project 2015 report, and the HUD AFFH Tool.

The community engagement process involved three community meetings and three stakeholder meetings as well as a survey. The process is further discussed in the Community Participation Process section below and in Section III.

Impediments to fair housing choice were identified through an analysis of the collected data and community engagement findings. Regional goals were then developed to address these impediments, and sub-goals were adopted by each participating jurisdiction to further these regional goals.

Community Participation Process

Alameda County's community engagement process consisted of a seven-page survey, three community engagement meetings, and three stakeholders meetings. Engagement materials were distributed to service organizations who then distributed it to their served populations. The survey was available in Dari, English, Spanish, Tagalog, Traditional Chinese, and Vietnamese. Residents of the participating jurisdictions as well as specific populations were targeted for engagement, including: racial and ethnic minorities, people experiencing homelessness, people with disabilities, people residing in R/ECAPs, and people with limited English proficiency. Stakeholders from a variety of organizations were contacted as well, including organizations that provide housing, housing services, homeless services, youth services, nonprofit social services, services for seniors, services for disabled persons, and HIV/AIDS services, as well as government agencies, advocates, emergency service providers, educational organizations, and economic development organizations.

Summary of Findings

What are the primary fair housing issues in Alameda County?

Housing affordability and availability are the largest issues found to affect the residents participating in the community engagement process. This finding is further supported by data provided by HUD through the AFFH Tool, the ACS, and from local resources, including Association of Bay Area Governments and local transit authorities, among others. See Section V, Fair Housing Analysis, of this Regional Analysis of Impediments for the in-depth analysis supporting these primary fair housing issues.

The fair housing issues found to affect many residents in the participating jurisdictions include:

- Across the County, white residents make up the majority of homeowners but only approximately a third of the County's population. See Table V-4 Homeownership and Rental Rates by Race/Ethnicity, Jurisdictions and Region.
- Segregation between white residents and minority residents has increased in the last decade. See Table V-5 Racial/Ethnic Dissimilarity Trends, Jurisdictions and Region.
- The County's black resident population has decreased by nearly 7 percent since 1990. Black residents are primarily located in Oakland and Berkeley, but the percentage of black residents in these areas

has decreased by 19 percent and 10 percent, respectively, since 1990. See Table V-2 - Demographic Trends, Alameda County and Region, 1990, 2000, 2010, 2017.

- Overall, minority residents are being displaced from areas with a traditionally large minority population. Some specific minority majority cities, however, are seeing increases in minority populations. See Figure V-20 Displacement and Gentrification, 2015.
- Areas with higher levels of minority residents have less access to proficient schools, jobs, and environmental health. See Table V-9 - Opportunity Indicators, by Race/Ethnicity, Alameda County and Region.
- Median rents have risen an average of \$1,000 (unadjusted for inflation) since 2010, representing an increase of 55 percent in a 9-year period. See Figure V-64 - Alameda County Median Monthly Rental Price.
- The average home sales prices have increased from approximately \$300,000 to nearly \$900,000 in less than 20 years (unadjusted for inflation). See Figure V-63 Alameda County Median Home Sales Price.
- The wage needed to rent an average housing unit in the County is \$44.79 an hour or \$93,000 a year.
- Homelessness has increased by 42 percent since 2017. See Table V-12 2019 Point-In-Time Counts by City.
- Minority households, especially black and Hispanic households, have the highest rate of disproportionate housing needs, which includes having incomplete kitchen facilities, incomplete plumbing facilities, more than 1 person per room, and households with a cost burden greater than 30 percent. See Table V-13 - Demographics of Households with Disproportionate Housing Needs.
- Overall, the rate of mortgage approvals has gone up in the last seven years, but the disparities in the rate of approval across race and ethnicity has stayed relatively the same. Black applicants continue to have the lowest approval rate at 59.1 percent and Hispanic applicants the second lowest at 61.5 percent compared to white applicants at 70 percent. See Table V-15 Mortgage Approvals by Race/Ethnicity, 2011–2017.
- Based on community feedback, Housing Choice Voucher holders and those with disabilities often find it difficult to find an appropriate housing unit. Some find it difficult to find an appropriately sized unit that will take their voucher and others experienced that the vouchers will not cover the rent of an appropriately sized unit.
- Disability, race, and familial status are the most common bases of housing discrimination complaints forwarded to the California Department of Fair Employment and Housing and the Office of Fair Housing and Equal Opportunity. See Table V-26 - Fair Housing Complaints Forwarded to Fair Housing and Equal Opportunity, 2015–2016 and Table V-27- Fair Housing Complaints Forwarded to Department of Fair Employment and Housing, 2015–2019.

Contributing Factors to Primary Fair Housing Issues

In accordance with the AFFH rule, this Regional Analysis of Impediments has identified contributing factors from the HUD-provided list in the AFFH Rule Guidebook that create, perpetuate, or increase the severity of one or more fair housing issues. Participating jurisdictions identified additional contributing factors, which are *italicized* below.

- Contributing factors affecting segregation
 - o Displacement of residents due to economic pressures
 - Location and type of affordable housing
 - Historical discrimination against people of color
 - Limited supply of affordable housing within neighborhoods
- Contributing factors affecting R/ECAPs
 - Displacement of residents due to economic pressures
 - o Lack of private investments in specific neighborhoods
 - Lack of public investment in specific neighborhoods, including services or amenities
 - Location and type of affordable housing
 - Lack of local taxation to support social services and affordable housing
 - o Limited supply of affordable housing within neighborhoods
- Contributing factors affecting access to opportunity
 - Access to financial services
 - Lack of private investments in specific neighborhoods
 - Location of employers
 - o Location of proficient schools and school assignment policies
 - o Location and type of affordable housing
 - Limited supply of affordable housing in areas with access to opportunity
- Contributing factors affecting disproportionate housing needs
 - The availability of affordable units in a range of sizes
 - o Displacement of residents due to economic pressures
 - o Lack of private investments in specific neighborhoods
 - Land use and zoning laws
 - Lending discrimination
 - High cost of developing affordable housing
 - o Limited supply of affordable housing within neighborhoods
- Contributing factors affecting publicly supported housing
 - Land use and zoning laws
 - Community opposition
 - Source of income discrimination

- o Lack of federal, state, and local funding for publicly supported housing
- Contributing factors affecting disability and access
 - o Access to publicly supported housing for persons with disabilities
 - Lack of affordable housing for individuals who need supportive services
 - o Lack of assistance for housing accessibility modifications
 - Location of accessible housing
 - Limited supply of affordable housing within neighborhoods
- Contributing factors affecting fair housing
 - o Lack of local private (nonprofit) fair housing outreach and enforcement
 - o Lack of local public (local, state, federal) fair housing enforcement
 - Lack of resources for fair housing agencies and organizations
 - Lack of federal, state, and local funding to support affordable housing

Goals and Strategies

In response to the fair housing needs identified in Section V of this Regional Analysis of Impediments, along with community and stakeholder feedback, the participating jurisdictions committed to nine regional policies and developed supporting activities for each policy that specifically address fair housing needs. These policies and activities maintain and expand on existing programs and activities and introduce new actions to address fair housing needs in the region. A review of the previous 2015 Regional Analysis of Impediments goals resulted in continuing to work on those goals and incorporating them into these new policies and activities. These new policies and activities will be incorporated into the jurisdictions' five-year consolidated plans, annual plans, and additional plans, such as housing elements, that relate to these activities. Detailed descriptions of each policy and activity, including the contributing factors, responsible party(s), metrics and milestones, and time frame for achievement, are provided in Section VI.

Creating new affordable housing units has typically been a difficult goal for participating jurisdictions because of increasing need for and limited amount of public dollars to support these activities. However, recent California legislation, such as the Building Homes and Jobs Act (SB 2), Housing for a Healthy California program (AB 74), and other housing funding laws, plus HUD's recent increase of HEAP funds and the No Place Like Home for permanent supportive housing funds, is creating new potential opportunities for funding that could be allocated toward fair housing challenges in each community. As set forth in Goal 9.b, participating jurisdictions are committed to vetting those opportunities.

To address issues with fair housing, participating jurisdictions will strive to do the following:

Regional Policy 1: Promote fair housing enforcement and outreach.

Activity 1.a: The participating jurisdictions will continue to contract with fair housing service providers to educate home seekers, landlords, property managers, real estate agents, and lenders regarding fair housing law and recommended practices, including the importance of reasonable

accommodation under ADA; to mediate conflicts between home seekers, landlords, property managers, real estate agents, and lenders; and to continue fair housing testing and audits.

Activity 1.b: Participating jurisdictions will seek ways to increase resident access to fair housing services, such as improved marketing of services, improved landlord education, and improved tenant screening services to avoid owner bias.

Activity 1.c: Participating jurisdictions will advocate for local federal/state laws that would improve fair housing protections for those experiencing barriers to accessing housing.

Activity 1.d: Participating jurisdictions will continue to fund housing placement services for people with disabilities to assist them in finding accessible housing (i.e. CRIL, DCARA, County's online application/website).

Activity 1.e: Participating jurisdictions will provide financial assistance to clinics that provide free or reduced-costs legal services for low-income rental households facing barriers to affordable housing.

Regional Policy 2: Maintain, improve, and implement local policy that supports affordable housing and fair housing.

Activity 2.a: Participating jurisdictions with an existing rental stabilization program will take actions to continue to maintain the program and make improvements, as needed.

Activity 2.b: Participating jurisdictions will promote new fair housing laws, including AB 1482, upon adoption, and to the extent required by the new laws.

Activity 2.c: Participating jurisdictions will periodically review their existing inclusionary housing inlieu fees and/or housing impact fees and jobs-housing linkage fee programs if applicable, to maximize number of units in a manner consistent with current housing market conditions and applicable law.

Activity 2.d: The participating jurisdictions will continue to pursue modifications of current zoning and other local policies regulating housing development that pose a direct or indirect constraint on the production of affordable housing.

Activity 2.e: Participating jurisdictions will continue to aim to implement the programs described in their Housing Elements within the current Housing Element planning period.

Activity 2.f: Participating jurisdictions will continue to incorporate these Regional Analysis of Impediments' goals into their 5 -Year Consolidated and Annual Action Plans.

Activity 2.g: The participating jurisdictions will continue to prepare a Consolidated Annual Performance and Evaluation Report (CAPER) that evaluates the progress towards these Regional Analysis of Impediments' goals.

Activity 2.h: As needed, participating jurisdictions will work together to continue to commission market-based surveys of current market-rate rents in the Oakland-Fremont HUD FMR Area (Alameda and Contra Costa Counties) in an effort to seek adjustment to HUD FMR standards for the area; and will advocate to HUD for the revision of FMR calculations/methodology.

Regional Analysis of Impediments to Fair Housing Choice

Activity 2.i: Other Activities (see Section VI for details)

Regional Policy 3: Promote and implement new fair housing laws that protect recipients of rental subsidies from discrimination by landlords.

Activity 3.a: Educate tenants and landlords on new fair housing laws.

Activity 3.b: Participating jurisdictions will explore creating incentives for landlords to rent to Section 8 voucher holders, such as a leasing bonus, damage claim reimbursement, security deposit and utility assistance.

Activity 3.c: Other Activities (see Section VI for details)

Regional Policy 4: Preserve and rehabilitate existing affordable housing stock.

Activity 4.a: Participating jurisdictions will explore a low-cost loan program for landlords unable to make needed repairs or accessibility modifications in order to avoid displacement of lower-income tenants in substandard units.

Activity 4.b: Participating jurisdictions will research establishing citywide code inspection program of all rental units or continue to maintain existing program.

Activity 4.c: Participating jurisdictions will provide rehabilitation assistance loans for lower-income units.

Activity 4.d: The participating jurisdictions will continue to financially support programs that rehabilitate existing units for accessibility.

Activity 4.e: Other Activities (see Section VI for details)

Regional Policy 5: Increase the number of affordable housing units.

Activity 5.a: Participating jurisdictions will prioritize the production of affordable housing units in sizes appropriate for the population and based on family size.

Activity 5.b: The participating jurisdictions will continue all existing programs to support development of local affordable housing units through a variety of strategies such as applications for state and federal funding, entitlement assistance, outreach to the community and other stakeholders, direct financial support, and site identification and acquisition assistance. This support will include development of units that serves specialized populations as defined by the funding source, Housing Element, Consolidated Plan, or Analysis of Impediments, such as transitional and supportive housing, and housing for seniors, persons with disabilities, persons experiencing homelessness, and persons living with HIV/AIDS or severe mental illness.

Activity 5.c: Participating jurisdictions will explore revisions to building codes or processes that reduce the costs and/or allow greater number of accessory dwelling units, tiny homes, or smaller houses.

Regional Policy 6: Increase homeownership among low- and moderate-income households.

Activity 6.a: Participating jurisdictions will create a shared list of lenders countywide that can help buyers access below-market-rate loans (homes) and locally sponsored down payment and mortgage assistance programs; promote this list of lenders to interested residents.

Activity 6.b: As resources are available, the participating jurisdictions will allocate funds for homeownership programs that support low- and moderate-income households, including but not limited to down payment assistance, first time home buyer, Mortgage Credit Certificate, below market rate (BMR) homeownership programs, and financial literacy and homebuyer education classes; and will promote any existing programs through marketing efforts.

Regional Policy 7: Maintain and expand supportive services for lower-income households.

Activity 7.a: Participating jurisdictions will continue to support or will explore new programs that provide financial support for job training programs to lower-income individuals.

Activity 7.b: Participating jurisdictions will continue to provide financial support for homeless services.

Activity 7.c: Participating jurisdictions will continue to support access to resources (such as for those with disabilities, language barriers, cultural barriers).

Regional Policy 8: Maintain and expand awareness of affordable housing opportunities and services through marketing efforts.

Activity 8.a: Participating jurisdictions will continue to assist in advertising the availability of subsided rental units via the jurisdictions' websites and or apps, the 2-1-1 information and referral phone service, and other media outlets.

Activity 8.b: The participating jurisdictions will explore the creation of a countywide affordable housing database.

Activity 8.c: The participating jurisdictions will continue promoting 211's affordable housing database with current information.

Activity 8.d: Increase marketing efforts of affordable housing units to people that typically face barriers and discrimination in fair housing choice, such as persons with disabilities, people of color, low-income families, seniors, new immigrants, people experiencing homelessness.

Activity 8.e: Participating jurisdictions will continue to provide program materials in multiple languages.

Regional Goal 9: Continue to find ways to finance affordable housing, community development, and economic development activities.

Activity 9.a: Participating jurisdictions will explore financially supporting economic development activities and initiatives in Racially/Ethnically Concentrated Areas of Poverty (R/ECAPs).

Activity 9.b: Participating jurisdictions will pursue local, state, and federal funding sources as they become available (i.e. Program 811).

APPENDIX

Attachment 1 Summary of Goals and Activities by Jurisdiction

Alameda Urban County Goals

- Regional Policy 1: Promote fair housing enforcement and outreach.
 - Activity 1.a: The participating jurisdictions will continue to contract with fair housing service providers to educate home seekers, landlords, property managers, real estate agents, and lenders regarding fair housing law and recommended practices, including the importance of reasonable accommodation under ADA; to mediate conflicts between home seekers, landlords, property managers, real estate agents, and lenders; and to continue fair housing testing and audits.
 - Activity 1.b: Participating jurisdictions will seek ways to increase resident access to fair housing services, such as improved marketing of services, improved landlord education, and improved tenant screening services to avoid owner bias.
 - Activity 1.c: Participating jurisdictions will advocate for local federal/state laws that would improve fair housing protections for those experiencing barriers to accessing housing.
 - Activity 1.d: Participating jurisdictions will continue to fund housing placement services for people with disabilities to assist them in finding accessible housing (i.e., CRIL, DCARA, County's online application/website).
 - Activity 1.e: Participating jurisdictions will provide financial assistance to clinics that provide free or reduced-costs legal services for low-income rental households facing barriers to affordable housing.
- Regional Policy 2: Maintain, improve, and implement local policy that supports affordable housing and fair housing.
 - Activity 2.b: Participating jurisdictions will promote new fair housing laws, including AB 1482, upon adoption, and to the extent required by the new laws.
 - Activity 2.c: Participating jurisdictions will periodically review their existing inclusionary housing in-lieu fees and/or housing impact fees and jobs-housing linkage fee programs if applicable, to maximize number of units in a manner consistent with current housing market conditions and applicable law.
 - Activity 2.d: The participating jurisdictions will continue to pursue modifications of current zoning and other local policies regulating housing development that pose a direct or indirect constraint on the production of affordable housing.
 - Activity 2.e: Participating jurisdictions will continue to aim to implement the programs described in their Housing Elements within the current Housing Element planning period.
 - Activity 2.f: Participating jurisdictions will continue to incorporate these Regional AI goals into their 5-Year Consolidated and Annual Action Plans.

- Activity 2.g: The participating jurisdictions will continue to prepare a Consolidated Annual Performance and Evaluation Report (CAPER) that evaluates the progress towards these Regional AI goals.
- Activity 2.h: As needed, participating jurisdictions will work together to continue to commission market-based surveys of current market-rate rents in the Oakland-Fremont HUD FMR Area (Alameda and Contra Costa Counties) in an effort to seek adjustment to HUD FMR standards for the area; and will advocate to HUD for the revision of FMR calculations/methodology.
- Regional Policy 3: Promote and implement new fair housing laws that protect recipients of rental subsidies from discrimination by landlords.
 - Activity 3.a: Educate tenants and landlords on new fair housing laws.
 - Activity 3.b: Participating jurisdictions will explore creating incentives for landlords to rent to Section 8 voucher holders, such as a leasing bonus, damage claim reimbursement, security deposit and utility assistance.
- Regional Policy 4: Preserve and rehabilitate existing affordable housing stock.
 - Activity 4.a: Participating jurisdictions will explore a low-cost loan program for landlords unable to make needed repairs or accessibility modifications in order to avoid displacement of lower-income tenants in substandard units.
 - Activity 4.b: Participating jurisdictions will research establishing citywide code inspection program of all rental units or continue to maintain existing program.
 - Activity 4.c: Participating jurisdictions will provide rehabilitation assistance loans for lowerincome units.
 - Activity 4.e: Other Activities The City of Emeryville work proactively to retain existing subsidized affordable housing units that are at risk of converting to market rate.
- Regional Policy 5: Increase the number of affordable housing units.
 - Activity 5.a: Participating jurisdictions will prioritize the production of affordable housing units in sizes appropriate for the population and based on family size.
 - Activity 5.b: The participating jurisdictions will continue all existing programs to support development of local affordable housing units through a variety of strategies such as applications for state and federal funding, entitlement assistance, outreach to the community and other stakeholders, direct financial support, and site identification and acquisition assistance. This support will include development of units that serves specialized populations as defined by the funding source, Housing Element, Consolidated Plan, or AI, such as transitional and supportive housing, and housing for seniors, persons with disabilities, persons experiencing homelessness, and persons living with HIV/AIDS or severe mental illness.
 - Activity 5.c: Participating jurisdictions will explore revisions to building codes or processes that reduce the costs and/or allow greater number of accessory dwelling units, tiny homes, or smaller houses.
- Regional Policy 6: Increase homeownership among low- and moderate-income households.

- Activity 6.a: Participating jurisdictions will create a shared list of lenders countywide that can help buyers access below-market-rate loans (homes) and locally sponsored down payment and mortgage assistance programs; promote this list of lenders to interested residents.
- Activity 6.b: As resources are available, the participating jurisdictions will allocate funds for homeownership programs that support low- and moderate-income households, including but not limited to down payment assistance, first time home buyer, Mortgage Credit Certificate, below market rate (BMR) homeownership programs, and financial literacy and homebuyer education classes; and will promote any existing programs through marketing efforts.
- Regional Policy 7: Maintain and expand supportive services for lower-income households.
 - Activity 7.a: Participating jurisdictions will continue to support or will explore new programs that provide financial support for job training programs to lower-income individuals.
 - Activity 7.b: Participating jurisdictions will continue to provide financial support for homeless services.
 - Activity 7.c: Participating jurisdictions will continue to support access to resources (such as for those with disabilities, language barriers, cultural barriers).
- Regional Policy 8: Maintain and expand awareness of affordable housing opportunities and services through marketing efforts.
 - Activity 8.a: Participating jurisdictions will continue to assist in advertising the availability of subsided rental units via the jurisdictions' websites and or apps, the 2-1-1 information and referral phone service, and other media outlets.
 - Activity 8.b: The participating jurisdictions will explore the creation of a countywide affordable housing database.
 - Activity 8.c: The participating jurisdictions will continue promoting 211's affordable housing database with current information.
 - Activity 8.d: Increase marketing efforts of affordable housing units to people that typically face barriers and discrimination in fair housing choice, such as persons with disabilities, people of color, low-income families, seniors, new immigrants, people experiencing homelessness.
 - Activity 8.e: Participating jurisdictions will continue to provide program materials in multiple languages.
- Regional Goal 9: Continue to find ways to finance affordable housing, community development, and economic development activities.
 - Activity 9.a: Participating jurisdictions will explore financially supporting economic development activities and initiatives in Racially/Ethnically Concentrated Areas of Poverty (R/ECAPs).
 - Activity 9.b: Participating jurisdictions will pursue local, state, and federal funding sources as they become available (i.e., Program 811).

City of Alameda Goals

- Regional Policy 1: Promote fair housing enforcement and outreach.
 - Activity 1.a: The participating jurisdictions will continue to contract with fair housing service providers to educate home seekers, landlords, property managers, real estate agents, and lenders regarding fair housing law and recommended practices, including the importance of reasonable accommodation under ADA; to mediate conflicts between home seekers, landlords, property managers, real estate agents, and lenders; and to continue fair housing testing and audits.
- Regional Policy 2: Maintain, improve, and implement local policy that supports affordable housing and fair housing.
 - Activity 2.a: Participating jurisdictions with an existing rental stabilization program will take actions to continue to maintain the program and make improvements, as needed.
 - Activity 2.f: Participating jurisdictions will continue to incorporate these Regional AI goals into their 5-Year Consolidated and Annual Action Plans.
 - Activity 2.g: The participating jurisdictions will continue to prepare a Consolidated Annual Performance and Evaluation Report (CAPER) that evaluates the progress towards these Regional AI goals.
- Regional Policy 3: Promote and implement new fair housing laws that protect recipients of rental subsidies from discrimination by landlords.
 - Activity 3.c: Other Activities Create a prosecution division within the City Attorney's Office to enforce the city ordinance regarding source of income protections and other fair housing violations. Maintain data on education activities.
- Regional Policy 4: Preserve and rehabilitate existing affordable housing stock.
 - Activity 4.c: Participating jurisdictions will provide rehabilitation assistance loans for lower-income units.
 - Activity 4.d: The participating jurisdictions will continue to financially support programs that rehabilitate existing units for accessibility.
- Regional Policy 5: Increase the number of affordable housing units.
 - Activity 5.b: The participating jurisdictions will continue all existing programs to support development of local affordable housing units through a variety of strategies such as applications for state and federal funding, entitlement assistance, outreach to the community and other stakeholders, direct financial support, and site identification and acquisition assistance. This support will include development of units that serves specialized populations as defined by the funding source, Housing Element, Consolidated Plan, or AI, such as transitional and supportive housing, and housing for seniors, persons with disabilities, persons experiencing homelessness, and persons living with HIV/AIDS or severe mental illness.
- Regional Policy 6: Increase homeownership among low- and moderate-income households.
 - Activity 6.b: As resources are available, the participating jurisdictions will allocate funds for homeownership programs that support low- and moderate-income households, including but not limited to down payment assistance, first time home buyer, Mortgage Credit

Certificate, below market rate (BMR) homeownership programs, and financial literacy and homebuyer education classes; and will promote any existing programs through marketing efforts.

- Regional Policy 7: Maintain and expand supportive services for lower-income households.
 - Activity 7.a: Participating jurisdictions will continue to support or will explore new programs that provide financial support for job training programs to lower-income individuals.
 - Activity 7.b: Participating jurisdictions will continue to provide financial support for homeless services.
 - Activity 7.c: Participating jurisdictions will continue to support access to resources (such as for those with disabilities, language barriers, cultural barriers).
- Regional Policy 8: Maintain and expand awareness of affordable housing opportunities and services through marketing efforts.
 - Activity 8.e: Participating jurisdictions will continue to provide program materials in multiple languages.
- Regional Goal 9: Continue to find ways to finance affordable housing, community development, and economic development activities.
 - Activity 9.a: Participating jurisdictions will explore financially supporting economic development activities and initiatives in Racially/Ethnically Concentrated Areas of Poverty (R/ECAPs).

City of Berkeley Goals

- Regional Policy 1: Promote fair housing enforcement and outreach.
 - Activity 1.a: The participating jurisdictions will continue to contract with fair housing service providers to educate home seekers, landlords, property managers, real estate agents, and lenders regarding fair housing law and recommended practices, including the importance of reasonable accommodation under ADA; to mediate conflicts between home seekers, landlords, property managers, real estate agents, and lenders; and to continue fair housing testing and audits.
 - Activity 1.b: Participating jurisdictions will seek ways to increase resident access to fair housing services, such as improved marketing of services, improved landlord education, and improved tenant screening services to avoid owner bias.
- Regional Policy 2: Maintain, improve, and implement local policy that supports affordable housing and fair housing.
 - Activity 2.a: Participating jurisdictions with an existing rental stabilization program will take actions to continue to maintain the program and make improvements, as needed.
 - Activity 2.b: Participating jurisdictions will promote new fair housing laws, including AB 1482, upon adoption, and to the extent required by the new laws.
 - Activity 2.c: Participating jurisdictions will periodically review their existing inclusionary housing in-lieu fees and/or housing impact fees and jobs-housing linkage fee programs if applicable, to maximize number of units in a manner consistent with current housing market conditions and applicable law.

- Activity 2.d: The participating jurisdictions will continue to pursue modifications of current zoning and other local policies regulating housing development that pose a direct or indirect constraint on the production of affordable housing.
- Activity 2.e: Participating jurisdictions will continue to aim to implement the programs described in their Housing Elements within the current Housing Element planning period.
- Activity 2.f: Participating jurisdictions will continue to incorporate these Regional AI goals into their 5-Year Consolidated and Annual Action Plans.
- Activity 2.g: The participating jurisdictions will continue to prepare a Consolidated Annual Performance and Evaluation Report (CAPER) that evaluates the progress towards these Regional AI goals.
- Activity 2.h: As needed, participating jurisdictions will work together to continue to commission market-based surveys of current market-rate rents in the Oakland-Fremont HUD FMR Area (Alameda and Contra Costa Counties) in an effort to seek adjustment to HUD FMR standards for the area; and will advocate to HUD for the revision of FMR calculations/methodology.
- Regional Policy 3: Promote and implement new fair housing laws that protect recipients of rental subsidies from discrimination by landlords.
- Regional Policy 4: Preserve and rehabilitate existing affordable housing stock.
 - Activity 4.b: Participating jurisdictions will research establishing citywide code inspection program of all rental units or continue to maintain existing program.
 - Activity 4.c: Participating jurisdictions will provide rehabilitation assistance loans for lowerincome units.
 - Activity 4.d: The participating jurisdictions will continue to financially support programs that rehabilitate existing units for accessibility.
- Regional Policy 5: Increase the number of affordable housing units.
 - Activity 5.b: The participating jurisdictions will continue all existing programs to support development of local affordable housing units through a variety of strategies such as applications for state and federal funding, entitlement assistance, outreach to the community and other stakeholders, direct financial support, and site identification and acquisition assistance. This support will include development of units that serves specialized populations as defined by the funding source, Housing Element, Consolidated Plan, or AI, such as transitional and supportive housing, and housing for seniors, persons with disabilities, persons experiencing homelessness, and persons living with HIV/AIDS or severe mental illness.
- Regional Policy 6: Increase homeownership among low- and moderate-income households.
 - Activity 6.b: As resources are available, the participating jurisdictions will allocate funds for homeownership programs that support low- and moderate-income households, including but not limited to down payment assistance, first time home buyer, Mortgage Credit Certificate, below market rate (BMR) homeownership programs, and financial literacy and homebuyer education classes; and will promote any existing programs through marketing efforts.
- Regional Policy 7: Maintain and expand supportive services for lower-income households.

- Activity 7.a: Participating jurisdictions will continue to support or will explore new programs that provide financial support for job training programs to lower-income individuals.
- Activity 7.b: Participating jurisdictions will continue to provide financial support for homeless services.
- Regional Policy 8: Maintain and expand awareness of affordable housing opportunities and services through marketing efforts.
 - Activity 8.a: Participating jurisdictions will continue to assist in advertising the availability of subsided rental units via the jurisdictions' websites and or apps, the 2-1-1 information and referral phone service, and other media outlets.
 - Activity 8.c: The participating jurisdictions will continue promoting 211's affordable housing database with current information.
 - Activity 8.d: Increase marketing efforts of affordable housing units to people that typically face barriers and discrimination in fair housing choice, such as persons with disabilities, people of color, low-income families, seniors, new immigrants, people experiencing homelessness.
 - Activity 8.e: Participating jurisdictions will continue to provide program materials in multiple languages.
- Regional Goal 9: Continue to find ways to finance affordable housing, community development, and economic development activities.
 - Activity 9.a: Participating jurisdictions will explore financially supporting economic development activities and initiatives in Racially/Ethnically Concentrated Areas of Poverty (R/ECAPs).

City of Fremont Goals

- Regional Policy 1: Promote fair housing enforcement and outreach.
 - Activity 1.a: The participating jurisdictions will continue to contract with fair housing service providers to educate home seekers, landlords, property managers, real estate agents, and lenders regarding fair housing law and recommended practices, including the importance of reasonable accommodation under ADA; to mediate conflicts between home seekers, landlords, property managers, real estate agents, and lenders; and to continue fair housing testing and audits.
 - Activity 1.b: Participating jurisdictions will seek ways to increase resident access to fair housing services, such as improved marketing of services, improved landlord education, and improved tenant screening services to avoid owner bias.
 - Activity 1.d: Participating jurisdictions will continue to fund housing placement services for people with disabilities to assist them in finding accessible housing (i.e., CRIL, DCARA, County's online application/website).
- Regional Policy 2: Maintain, improve, and implement local policy that supports affordable housing and fair housing.
 - Activity 2.a: Participating jurisdictions with an existing rental stabilization program will take actions to continue to maintain the program and make improvements, as needed.

- Activity 2.b: Participating jurisdictions will promote new fair housing laws, including AB 1482, upon adoption, and to the extent required by the new laws.
- Activity 2.c: Participating jurisdictions will periodically review their existing inclusionary housing in-lieu fees and/or housing impact fees and jobs-housing linkage fee programs if applicable, to maximize number of units in a manner consistent with current housing market conditions and applicable law.
- Activity 2.e: Participating jurisdictions will continue to aim to implement the programs described in their Housing Elements within the current Housing Element planning period.
- Activity 2.f: Participating jurisdictions will continue to incorporate these Regional AI goals into their 5-Year Consolidated and Annual Action Plans.
- Activity 2.g: The participating jurisdictions will continue to prepare a Consolidated Annual Performance and Evaluation Report (CAPER) that evaluates the progress towards these Regional AI goals.
- Activity 2.h: As needed, participating jurisdictions will work together to continue to commission market-based surveys of current market-rate rents in the Oakland-Fremont HUD FMR Area (Alameda and Contra Costa Counties) in an effort to seek adjustment to HUD FMR standards for the area; and will advocate to HUD for the revision of FMR calculations/methodology.
- Regional Policy 3: Promote and implement new fair housing laws that protect recipients of rental subsidies from discrimination by landlords.
 - Activity 3.a: Educate tenants and landlords on new fair housing laws.
- Regional Policy 4: Preserve and rehabilitate existing affordable housing stock.
 - Activity 4.c: Participating jurisdictions will provide rehabilitation assistance loans for lowerincome units.
 - Activity 4.d: The participating jurisdictions will continue to financially support programs that rehabilitate existing units for accessibility.
- Regional Policy 5: Increase the number of affordable housing units.
 - Activity 5.b: The participating jurisdictions will continue all existing programs to support development of local affordable housing units through a variety of strategies such as applications for state and federal funding, entitlement assistance, outreach to the community and other stakeholders, direct financial support, and site identification and acquisition assistance. This support will include development of units that serves specialized populations as defined by the funding source, Housing Element, Consolidated Plan, or AI, such as transitional and supportive housing, and housing for seniors, persons with disabilities, persons experiencing homelessness, and persons living with HIV/AIDS or severe mental illness.
- Regional Policy 6: Increase homeownership among low- and moderate-income households.
 - Activity 6.b: As resources are available, the participating jurisdictions will allocate funds for homeownership programs that support low- and moderate-income households, including but not limited to down payment assistance, first time home buyer, Mortgage Credit Certificate, below market rate (BMR) homeownership programs, and financial literacy and

homebuyer education classes; and will promote any existing programs through marketing efforts.

- Regional Policy 7: Maintain and expand supportive services for lower-income households.
 - Activity 7.a: Participating jurisdictions will continue to support or will explore new programs that provide financial support for job training programs to lower-income individuals.
 - Activity 7.b: Participating jurisdictions will continue to provide financial support for homeless services.
 - Activity 7.c: Participating jurisdictions will continue to support access to resources (such as for those with disabilities, language barriers, cultural barriers).
- Regional Policy 8: Maintain and expand awareness of affordable housing opportunities and services through marketing efforts.
 - Activity 8.a: Participating jurisdictions will continue to assist in advertising the availability of subsided rental units via the jurisdictions' websites and or apps, the 2-1-1 information and referral phone service, and other media outlets.
 - Activity 8.c: The participating jurisdictions will continue promoting 211's affordable housing database with current information.
 - Activity 8.d: Increase marketing efforts of affordable housing units to people that typically face barriers and discrimination in fair housing choice, such as persons with disabilities, people of color, low-income families, seniors, new immigrants, people experiencing homelessness.
 - Activity 8.e: Participating jurisdictions will continue to provide program materials in multiple languages.
- Regional Goal 9: Continue to find ways to finance affordable housing, community development, and economic development activities.
 - Activity 9.b: Participating jurisdictions will pursue local, state, and federal funding sources as they become available (i.e., Program 811).

City of Hayward Goals

- Regional Policy 1: Promote fair housing enforcement and outreach.
 - Activity 1.a: The participating jurisdictions will continue to contract with fair housing service providers to educate home seekers, landlords, property managers, real estate agents, and lenders regarding fair housing law and recommended practices, including the importance of reasonable accommodation under ADA; to mediate conflicts between home seekers, landlords, property managers, real estate agents, and lenders; and to continue fair housing testing and audits.
 - Activity 1.b: Participating jurisdictions will seek ways to increase resident access to fair housing services, such as improved marketing of services, improved landlord education, and improved tenant screening services to avoid owner bias.
 - Activity 1.e: Participating jurisdictions will provide financial assistance to clinics that provide free or reduced-costs legal services for low-income rental households facing barriers to affordable housing.

- Regional Policy 2: Maintain, improve, and implement local policy that supports affordable housing and fair housing.
 - Activity 2.a: Participating jurisdictions with an existing rental stabilization program will take actions to continue to maintain the program and make improvements, as needed.
 - Activity 2.b: Participating jurisdictions will promote new fair housing laws, including AB 1482, upon adoption, and to the extent required by the new laws.
 - Activity 2.d: The participating jurisdictions will continue to pursue modifications of current zoning and other local policies regulating housing development that pose a direct or indirect constraint on the production of affordable housing.
 - Activity 2.e: Participating jurisdictions will continue to aim to implement the programs described in their Housing Elements within the current Housing Element planning period.
 - Activity 2.f: Participating jurisdictions will continue to incorporate these Regional AI goals into their 5-Year Consolidated and Annual Action Plans.
 - Activity 2.g: The participating jurisdictions will continue to prepare a Consolidated Annual Performance and Evaluation Report (CAPER) that evaluates the progress towards these Regional AI goals.
 - Activity 2.h: As needed, participating jurisdictions will work together to continue to commission market-based surveys of current market-rate rents in the Oakland-Fremont HUD FMR Area (Alameda and Contra Costa Counties) in an effort to seek adjustment to HUD FMR standards for the area; and will advocate to HUD for the revision of FMR calculations/methodology.
- Regional Policy 3: Promote and implement new fair housing laws that protect recipients of rental subsidies from discrimination by landlords.
 - Activity 3.a: Educate tenants and landlords on new fair housing laws.
- Regional Policy 4: Preserve and rehabilitate existing affordable housing stock.
 - Activity 4.b: Participating jurisdictions will research establishing citywide code inspection program of all rental units or continue to maintain existing program.
 - Activity 4.d: The participating jurisdictions will continue to financially support programs that rehabilitate existing units for accessibility.
- Regional Policy 5: Increase the number of affordable housing units.
 - Activity 5.a: Participating jurisdictions will prioritize the production of affordable housing units in sizes appropriate for the population and based on family size.
 - Activity 5.b: The participating jurisdictions will continue all existing programs to support development of local affordable housing units through a variety of strategies such as applications for state and federal funding, entitlement assistance, outreach to the community and other stakeholders, direct financial support, and site identification and acquisition assistance. This support will include development of units that serves specialized populations as defined by the funding source, Housing Element, Consolidated Plan, or AI, such as transitional and supportive housing, and housing for seniors, persons with disabilities, persons experiencing homelessness, and persons living with HIV/AIDS or severe mental illness.

- Activity 5.c: Participating jurisdictions will explore revisions to building codes or processes that reduce the costs and/or allow greater number of accessory dwelling units, tiny homes, or smaller houses.
- Regional Policy 6: Increase homeownership among low- and moderate-income households.
 - Activity 6.b: As resources are available, the participating jurisdictions will allocate funds for homeownership programs that support low- and moderate-income households, including but not limited to down payment assistance, first time home buyer, Mortgage Credit Certificate, below market rate (BMR) homeownership programs, and financial literacy and homebuyer education classes; and will promote any existing programs through marketing efforts.
- Regional Policy 7: Maintain and expand supportive services for lower-income households.
 - Activity 7.a: Participating jurisdictions will continue to support or will explore new programs that provide financial support for job training programs to lower-income individuals.
 - Activity 7.b: Participating jurisdictions will continue to provide financial support for homeless services.
- Regional Policy 8: Maintain and expand awareness of affordable housing opportunities and services through marketing efforts.
 - Activity 8.a: Participating jurisdictions will continue to assist in advertising the availability of subsided rental units via the jurisdictions' websites and or apps, the 2-1-1 information and referral phone service, and other media outlets.
 - Activity 8.c: The participating jurisdictions will continue promoting 211's affordable housing database with current information.
 - Activity 8.d: Increase marketing efforts of affordable housing units to people that typically face barriers and discrimination in fair housing choice, such as persons with disabilities, people of color, low-income families, seniors, new immigrants, people experiencing homelessness.
 - Activity 8.e: Participating jurisdictions will continue to provide program materials in multiple languages.
- Regional Goal 9: Continue to find ways to finance affordable housing, community development, and economic development activities.
 - Activity 9.b: Participating jurisdictions will pursue local, state, and federal funding sources as they become available (i.e., Program 811).

City of Livermore Goals

- Regional Policy 1: Promote fair housing enforcement and outreach.
 - Activity 1.a: The participating jurisdictions will continue to contract with fair housing service providers to educate home seekers, landlords, property managers, real estate agents, and lenders regarding fair housing law and recommended practices, including the importance of reasonable accommodation under ADA; to mediate conflicts between home seekers, landlords, property managers, real estate agents, and lenders; and to continue fair housing testing and audits.

- Activity 1.b: Participating jurisdictions will seek ways to increase resident access to fair housing services, such as improved marketing of services, improved landlord education, and improved tenant screening services to avoid owner bias.
- Activity 1.d: Participating jurisdictions will continue to fund housing placement services for people with disabilities to assist them in finding accessible housing (i.e., CRIL, DCARA, County's online application/website).
- Regional Policy 2: Maintain, improve, and implement local policy that supports affordable housing and fair housing.
 - Activity 2.b: Participating jurisdictions will promote new fair housing laws, including AB 1482, upon adoption, and to the extent required by the new laws.
 - Activity 2.c: Participating jurisdictions will periodically review their existing inclusionary housing in-lieu fees and/or housing impact fees and jobs-housing linkage fee programs if applicable, to maximize number of units in a manner consistent with current housing market conditions and applicable law.
 - Activity 2.d: The participating jurisdictions will continue to pursue modifications of current zoning and other local policies regulating housing development that pose a direct or indirect constraint on the production of affordable housing.
 - Activity 2.e: Participating jurisdictions will continue to aim to implement the programs described in their Housing Elements within the current Housing Element planning period.
 - Activity 2.f: Participating jurisdictions will continue to incorporate these Regional AI goals into their 5-Year Consolidated and Annual Action Plans.
 - Activity 2.g: The participating jurisdictions will continue to prepare a Consolidated Annual Performance and Evaluation Report (CAPER) that evaluates the progress towards these Regional AI goals.
- Regional Policy 3: Promote and implement new fair housing laws that protect recipients of rental subsidies from discrimination by landlords.
 - Educate tenants and landlords on new fair housing laws.
- Regional Policy 4: Preserve and rehabilitate existing affordable housing stock.
 - Activity 4.c: Participating jurisdictions will provide rehabilitation assistance loans for lower-income units.
- Regional Policy 5: Participating jurisdictions will prioritize the production of affordable housing units in sizes appropriate for the population and based on family size.
 - Activity 5.b: The participating jurisdictions will continue all existing programs to support development of local affordable housing units through a variety of strategies such as applications for state and federal funding, entitlement assistance, outreach to the community and other stakeholders, direct financial support, and site identification and acquisition assistance. This support will include development of units that serves specialized populations as defined by the funding source, Housing Element, Consolidated Plan, or AI, such as transitional and supportive housing, and housing for seniors, persons with disabilities, persons experiencing homelessness, and persons living with HIV/AIDS or severe mental illness.
- Regional Policy 6: Increase homeownership among low- and moderate-income households.

- Activity 6.b: As resources are available, the participating jurisdictions will allocate funds for homeownership programs that support low- and moderate-income households, including but not limited to down payment assistance, first time home buyer, Mortgage Credit Certificate, below market rate (BMR) homeownership programs, and financial literacy and homebuyer education classes; and will promote any existing programs through marketing efforts.
- Regional Policy 7: Participating jurisdictions will continue to support or will explore new programs that provide financial support for job training programs to lower-income individuals.
 - Activity 7.b: Participating jurisdictions will continue to provide financial support for homeless services.
- Regional Policy 8: Maintain and expand awareness of affordable housing opportunities and services through marketing efforts.
 - Activity 8.d: Increase marketing efforts of affordable housing units to people that typically face barriers and discrimination in fair housing choice, such as persons with disabilities, people of color, low-income families, seniors, new immigrants, people experiencing homelessness.
 - Activity 8.e: Participating jurisdictions will continue to provide program materials in multiple languages.

City of Oakland Goals

- Regional Policy 1: Promote fair housing enforcement and outreach.
 - Activity 1.a: The participating jurisdictions will continue to contract with fair housing service providers to educate home seekers, landlords, property managers, real estate agents, and lenders regarding fair housing law and recommended practices, including the importance of reasonable accommodation under ADA; to mediate conflicts between home seekers, landlords, property managers, real estate agents, and lenders; and to continue fair housing testing and audits.
 - Activity 1.b: Participating jurisdictions will seek ways to increase resident access to fair housing services, such as improved marketing of services, improved landlord education, and improved tenant screening services to avoid owner bias.
 - Activity 1.e: Participating jurisdictions will provide financial assistance to clinics that provide free or reduced-costs legal services for low-income rental households facing barriers to affordable housing.
- Regional Policy 2: Maintain, improve, and implement local policy that supports affordable housing and fair housing.
 - Activity 2.a: Participating jurisdictions with an existing rental stabilization program will take actions to continue to maintain the program and make improvements, as needed.
 - Activity 2.d: The participating jurisdictions will continue to pursue modifications of current zoning and other local policies regulating housing development that pose a direct or indirect constraint on the production of affordable housing.
 - Activity 2.e: Participating jurisdictions will continue to aim to implement the programs described in their Housing Elements within the current Housing Element planning period.

- Activity 2.f: Participating jurisdictions will continue to incorporate these Regional AI goals into their 5-Year Consolidated and Annual Action Plans.
- Activity 2.g: The participating jurisdictions will continue to prepare a Consolidated Annual Performance and Evaluation Report (CAPER) that evaluates the progress towards these Regional AI goals.
- Activity 2.h: As needed, participating jurisdictions will work together to continue to commission market-based surveys of current market-rate rents in the Oakland-Fremont HUD FMR Area (Alameda and Contra Costa Counties) in an effort to seek adjustment to HUD FMR standards for the area; and will advocate to HUD for the revision of FMR calculations/methodology.
- Regional Policy 3: Promote and implement new fair housing laws that protect recipients of rental subsidies from discrimination by landlords.
 - Activity 3.a: Educate tenants and landlords on new fair housing laws.
- Regional Policy 4: Preserve and rehabilitate existing affordable housing stock.
 - Activity 4.a: Participating jurisdictions will explore a low-cost loan program for landlords unable to make needed repairs or accessibility modifications in order to avoid displacement of lower-income tenants in substandard units.
 - Activity 4.b: Participating jurisdictions will research establishing citywide code inspection program of all rental units or continue to maintain existing program.
 - Activity 4.c: Participating jurisdictions will provide rehabilitation assistance loans for lower-income units.
 - Activity 4.d: The participating jurisdictions will continue to financially support programs that rehabilitate existing units for accessibility.
- Regional Policy 5: Increase the number of affordable housing units.
 - Activity 5.a: Participating jurisdictions will prioritize the production of affordable housing units in sizes appropriate for the population and based on family size.
 - Activity 5.b: The participating jurisdictions will continue all existing programs to support development of local affordable housing units through a variety of strategies such as applications for state and federal funding, entitlement assistance, outreach to the community and other stakeholders, direct financial support, and site identification and acquisition assistance. This support will include development of units that serves specialized populations as defined by the funding source, Housing Element, Consolidated Plan, or AI, such as transitional and supportive housing, and housing for seniors, persons with disabilities, persons experiencing homelessness, and persons living with HIV/AIDS or severe mental illness.
 - Activity 5.c: Participating jurisdictions will explore revisions to building codes or processes that reduce the costs and/or allow greater number of accessory dwelling units, tiny homes, or smaller houses.
- Regional Policy 6: Increase homeownership among low- and moderate-income households.
 - Activity 6.a: Participating jurisdictions will create a shared list of lenders countywide that can help buyers access below-market-rate loans (homes) and locally sponsored down payment and mortgage assistance programs; promote this list of lenders to interested residents.

- Activity 6.b: As resources are available, the participating jurisdictions will allocate funds for homeownership programs that support low- and moderate-income households, including but not limited to down payment assistance, first time home buyer, Mortgage Credit Certificate, below market rate (BMR) homeownership programs, and financial literacy and homebuyer education classes; and will promote any existing programs through marketing efforts.
- Regional Policy 7: Maintain and expand supportive services for lower-income households.
 - Activity 7.a: Participating jurisdictions will continue to support or will explore new programs that provide financial support for job training programs to lower-income individuals.
 - Activity 7.b: Participating jurisdictions will continue to provide financial support for homeless services.
- Regional Policy 8: Maintain and expand awareness of affordable housing opportunities and services through marketing efforts.
 - Activity 8.a: Participating jurisdictions will continue to assist in advertising the availability of subsided rental units via the jurisdictions' websites and or apps, the 2-1-1 information and referral phone service, and other media outlets.
 - Activity 8.e: Participating jurisdictions will continue to provide program materials in multiple languages.
- Regional Goal 9: Continue to find ways to finance affordable housing, community development, and economic development activities.
 - Activity 9.a: Participating jurisdictions will explore financially supporting economic development activities and initiatives in Racially/Ethnically Concentrated Areas of Poverty (R/ECAPs).
 - Activity 9.b: Participating jurisdictions will pursue local, state, and federal funding sources as they become available (i.e., Program 811).

City of Pleasanton Goals

- Regional Policy 1: Promote fair housing enforcement and outreach.
 - Activity 1.a: The participating jurisdictions will continue to contract with fair housing service providers to educate home seekers, landlords, property managers, real estate agents, and lenders regarding fair housing law and recommended practices, including the importance of reasonable accommodation under ADA; to mediate conflicts between home seekers, landlords, property managers, real estate agents, and lenders; and to continue fair housing testing and audits.
 - Activity 1.b: Participating jurisdictions will seek ways to increase resident access to fair housing services, such as improved marketing of services, improved landlord education, and improved tenant screening services to avoid owner bias
 - Activity 1.d: Participating jurisdictions will continue to fund housing placement services for people with disabilities to assist them in finding accessible housing (i.e., CRIL, DCARA, County's online application/website).
- Regional Policy 2: Maintain, improve, and implement local policy that supports affordable housing and fair housing.

- Activity 2.b: Participating jurisdictions will promote new fair housing laws, including AB 1482, upon adoption, and to the extent required by the new laws.
- Activity 2.e: Participating jurisdictions will continue to aim to implement the programs described in their Housing Elements within the current Housing Element planning period.
- Activity 2.f: Participating jurisdictions will continue to incorporate these Regional AI goals into their 5-Year Consolidated and Annual Action Plans.
- Activity 2.g: The participating jurisdictions will continue to prepare a Consolidated Annual Performance and Evaluation Report (CAPER) that evaluates the progress towards these Regional AI goals.
- Activity 2.h: As needed, participating jurisdictions will work together to continue to commission market-based surveys of current market-rate rents in the Oakland-Fremont HUD FMR Area (Alameda and Contra Costa Counties) in an effort to seek adjustment to HUD FMR standards for the area; and will advocate to HUD for the revision of FMR calculations/methodology.
- Regional Policy 3: Promote and implement new fair housing laws that protect recipients of rental subsidies from discrimination by landlords.
 - Activity 3.a: Educate tenants and landlords on new fair housing laws.
- Regional Policy 4: Preserve and rehabilitate existing affordable housing stock.
 - Activity 4.c: Participating jurisdictions will provide rehabilitation assistance loans for lower-income units.
- Regional Policy 5: Increase the number of affordable housing units.
 - Activity 5.a.: Participating jurisdictions will prioritize the production of affordable housing units in sizes appropriate for the population and based on family size.
- Regional Policy 6: Increase homeownership among low- and moderate-income households
 - Activity 6.b: As resources are available, the participating jurisdictions will allocate funds for homeownership programs that support low- and moderate-income households, including but not limited to down payment assistance, first time home buyer, Mortgage Credit Certificate, below market rate (BMR) homeownership programs, and financial literacy and homebuyer education classes; and will promote any existing programs through marketing efforts.
- Regional Policy 7: Maintain and expand supportive services for lower-income households.
 - Activity 7.b: Participating jurisdictions will continue to provide financial support for homeless services.
 - Activity 7.d: Participating jurisdictions will continue to support access to resources (such as for those with disabilities, language barriers, cultural barriers).
- Regional Policy 8: Maintain and expand awareness of affordable housing opportunities and services through marketing efforts.
 - Activity 8.a: Participating jurisdictions will continue to assist in advertising the availability of subsided rental units via the jurisdictions' websites and or apps, the 2-1-1 information and referral phone service, and other media outlets.
 - Activity 8.c: The participating jurisdictions will continue promoting 211's affordable housing database with current information.

- Regional Policy 9: Continue to find ways to finance affordable housing, community development, and economic development activities.
 - Activity 9.b: Participating jurisdictions will pursue local, state, and federal funding sources as they become available (i.e., Program 811).

City of San Leandro Goals

- Regional Policy 1: Promote fair housing enforcement and outreach.
 - Activity 1.a: The participating jurisdictions will continue to contract with fair housing service providers to educate home seekers, landlords, property managers, real estate agents, and lenders regarding fair housing law and recommended practices, including the importance of reasonable accommodation under ADA; to mediate conflicts between home seekers, landlords, property managers, real estate agents, and lenders; and to continue fair housing testing and audits.
 - Activity 1.b: Participating jurisdictions will seek ways to increase resident access to fair housing services, such as improved marketing of services, improved landlord education, and improved tenant screening services to avoid owner bias.
 - Activity 1.d: Participating jurisdictions will continue to fund housing placement services for people with disabilities to assist them in finding accessible housing (i.e., CRIL, DCARA, County's online application/website).
 - Activity 1.e: Participating jurisdictions will provide financial assistance to clinics that provide free or reduced-costs legal services for low-income rental households facing barriers to affordable housing.
- Regional Policy 2: Maintain, improve, and implement local policy that supports affordable housing and fair housing.
 - Activity 2.a: Participating jurisdictions with an existing rental stabilization program will take actions to continue to maintain the program and make improvements, as needed.
 - Activity 2.b: Participating jurisdictions will promote new fair housing laws, including AB 1482, upon adoption, and to the extent required by the new laws.
 - Activity 2c: Participating jurisdictions will periodically review their existing inclusionary housing in-lieu fees and/or housing impact fees and jobs-housing linkage fee programs if applicable, to maximize number of units in a manner consistent with current housing market conditions and applicable law.
 - Activity 2.d: The participating jurisdictions will continue to pursue modifications of current zoning and other local policies regulating housing development that pose a direct or indirect constraint on the production of affordable housing.
 - Activity 2.e: Participating jurisdictions will continue to aim to implement the programs described in their Housing Elements within the current Housing Element planning period.
 - Activity 2.f: Participating jurisdictions will continue to incorporate these Regional AI goals into their 5-Year Consolidated and Annual Action Plans.
 - Activity 2.g: Participating jurisdictions will continue to incorporate these Regional AI goals into their 5-Year Consolidated and Annual Action Plans.

- Activity 2.h: As needed, participating jurisdictions will work together to continue to commission market-based surveys of current market-rate rents in the Oakland-Fremont HUD FMR Area (Alameda and Contra Costa Counties) in an effort to seek adjustment to HUD FMR standards for the area; and will advocate to HUD for the revision of FMR calculations/methodology.
- Regional Policy 3: Promote and implement new fair housing laws that protect recipients of rental subsidies from discrimination by landlords.
 - Activity 3.a: Educate tenants and landlords on new fair housing laws.
- Regional Policy 4: Preserve and rehabilitate existing affordable housing stock.
 - Activity 4.c: Participating jurisdictions will provide rehabilitation assistance loans for lower-income units.
- Regional Policy 5: Increase the number of affordable housing units.
 - Activity 5.c: Participating jurisdictions will explore revisions to building codes or processes that reduce the costs and/or allow greater number of accessory dwelling units, tiny homes, or smaller houses.
- Regional Policy 6: Increase homeownership among low- and moderate-income households.
 - Activity 6.b: As resources are available, the participating jurisdictions will allocate funds for homeownership programs that support low- and moderate-income households, including but not limited to down payment assistance, first time home buyer, Mortgage Credit Certificate, below market rate (BMR) homeownership programs, and financial literacy and homebuyer education classes; and will promote any existing programs through marketing efforts.
- Regional Policy 7: Maintain and expand supportive services for lower-income households.
 - Activity 7.b: Participating jurisdictions will continue to provide financial support for homeless services.
- Regional Policy 8: Maintain and expand awareness of affordable housing opportunities and services through marketing efforts.
 - Activity 8.c: The participating jurisdictions will continue promoting 211's affordable housing database with current information.

City of Union City

- Regional Policy 1: Promote fair housing enforcement and outreach.
 - Activity 1.a: The participating jurisdictions will continue to contract with fair housing service providers to educate home seekers, landlords, property managers, real estate agents, and lenders regarding fair housing law and recommended practices, including the importance of reasonable accommodation under ADA; to mediate conflicts between home seekers, landlords, property managers, real estate agents, and lenders; and to continue fair housing testing and audits.
 - Activity 1.b: Participating jurisdictions will seek ways to increase resident access to fair housing services, such as improved marketing of services, improved landlord education, and improved tenant screening services to avoid owner bias.

- Activity 1.d: Participating jurisdictions will continue to fund housing placement services for people with disabilities to assist them in finding accessible housing (i.e., CRIL, DCARA, County's online application/website).
- Regional Policy 2: Maintain, improve, and implement local policy that supports affordable housing and fair housing.
 - Activity 2.b: Participating jurisdictions will promote new fair housing laws, including AB 1482, upon adoption, and to the extent required by the new laws.
 - Activity 2.c: Participating jurisdictions will periodically review their existing inclusionary housing in-lieu fees and/or housing impact fees and jobs-housing linkage fee programs if applicable, to maximize number of units in a manner consistent with current housing market conditions and applicable law.
 - Activity 2.e: Participating jurisdictions will continue to aim to implement the programs described in their Housing Elements within the current Housing Element planning period.
 - Activity 2.f: Participating jurisdictions will continue to incorporate these Regional AI goals into their 5-Year Consolidated and Annual Action Plans.
 - Activity 2.g: The participating jurisdictions will continue to prepare a Consolidated Annual Performance and Evaluation Report (CAPER) that evaluates the progress towards these Regional AI goals.
 - Activity 2.h: As needed, participating jurisdictions will work together to continue to commission market-based surveys of current market-rate rents in the Oakland-Fremont HUD FMR Area (Alameda and Contra Costa Counties) in an effort to seek adjustment to HUD FMR standards for the area; and will advocate to HUD for the revision of FMR calculations/methodology.
- Regional Policy 3: Promote and implement new fair housing laws that protect recipients of rental subsidies from discrimination by landlords.
 - Activity 3.a: Educate tenants and landlords on new fair housing laws.
- Regional Policy 4: Preserve and rehabilitate existing affordable housing stock.
 - Activity 4.c: Participating jurisdictions will provide rehabilitation assistance loans for lowerincome units.
 - Activity 4.d: The participating jurisdictions will continue to financially support programs that rehabilitate existing units for accessibility.
- Regional Policy 5: Increase the number of affordable housing units.
 - Activity 5.a: Participating jurisdictions will prioritize the production of affordable housing units in sizes appropriate for the population and based on family size.
 - Activity 5.b: The participating jurisdictions will continue all existing programs to support development of local affordable housing units through a variety of strategies such as applications for state and federal funding, entitlement assistance, outreach to the community and other stakeholders, direct financial support, and site identification and acquisition assistance. This support will include development of units that serves specialized populations as defined by the funding source, Housing Element, Consolidated Plan, or AI, such as transitional and supportive housing, and housing for seniors, persons with disabilities,

persons experiencing homelessness, and persons living with HIV/AIDS or severe mental illness.

- Regional Policy 6: Increase homeownership among low- and moderate-income households.
 - Activity 6.a: Participating jurisdictions will create a shared list of lenders countywide that can help buyers access below-market-rate loans (homes) and locally sponsored down payment and mortgage assistance programs; promote this list of lenders to interested residents.
 - Activity 6.b: As resources are available, the participating jurisdictions will allocate funds for homeownership programs that support low- and moderate-income households, including but not limited to down payment assistance, first time home buyer, Mortgage Credit Certificate, below market rate (BMR) homeownership programs, and financial literacy and homebuyer education classes; and will promote any existing programs through marketing efforts.
- Regional Policy 7: Maintain and expand supportive services for lower-income households
 - Activity 7.a: Participating jurisdictions will continue to support or will explore new programs that provide financial support for job training programs to lower-income individuals.
 - Activity 7.b: Participating jurisdictions will continue to provide financial support for homeless services.
 - Activity 7.c: Participating jurisdictions will continue to support access to resources (such as for those with disabilities, language barriers, cultural barriers)
- Regional Policy 8: Maintain and expand awareness of affordable housing opportunities and services through marketing efforts.
 - Activity 8.a: Participating jurisdictions will continue to assist in advertising the availability of subsided rental units via the jurisdictions' websites and or apps, the 2-1-1 information and referral phone service, and other media outlets.
 - Activity 8.b: The participating jurisdictions will explore the creation of a countywide affordable housing database.
 - Activity 8.c: The participating jurisdictions will continue promoting 211's affordable housing database with current information.
 - Activity 8.d: Increase marketing efforts of affordable housing units to people that typically face barriers and discrimination in fair housing choice, such as persons with disabilities, people of color, low-income families, seniors, new immigrants, people experiencing homelessness.
- Regional Policy 9: Continue to find ways to finance affordable housing, community development, and economic development activities.
 - Activity 9.b: Participating jurisdictions will pursue local, state, and federal funding sources as they become available (i.e., Program 811).

Livermore Housing Authority Goals

- Regional Policy 1: Promote fair housing enforcement and outreach.
 - Activity 1.b: Participating jurisdictions will seek ways to increase resident access to fair housing services, such as improved marketing of services, improved landlord education, and improved tenant screening services to avoid owner bias.
- Regional Policy 2: Maintain, improve, and implement local policy that supports affordable housing and fair housing.
 - Activity 2.b: Participating jurisdictions will promote new fair housing laws, including AB 1482, upon adoption, and to the extent required by the new laws.
- Regional Policy 3: Promote and implement new fair housing laws that protect recipients of rental subsidies from discrimination by landlords.
 - Activity 3.b: Participating jurisdictions will explore creating incentives for landlords to rent to Section 8 voucher holders, such as a leasing bonus, damage claim reimbursement, security deposit and utility assistance.
- Regional Policy 5: Increase the number of affordable housing units.
 - Activity 5.a: Participating jurisdictions will prioritize the production of affordable housing units in sizes appropriate for the population and based on family size.
 - Activity 5.b: The participating jurisdictions will continue all existing programs to support development of local affordable housing units through a variety of strategies such as applications for state and federal funding, entitlement assistance, outreach to the community and other stakeholders, direct financial support, and site identification and acquisition assistance. This support will include development of units that serves specialized populations as defined by the funding source, Housing Element, Consolidated Plan, or AI, such as transitional and supportive housing, and housing for seniors, persons with disabilities, persons experiencing homelessness, and persons living with HIV/AIDS or severe mental illness.
- Regional Policy 6: Increase homeownership among low- and moderate-income households.
 - Activity 6.a: Participating jurisdictions will create a shared list of lenders countywide that can help buyers access below-market-rate loans (homes) and locally sponsored down payment and mortgage assistance programs; promote this list of lenders to interested residents.
- Regional Policy 7: Maintain and expand supportive services for lower-income households.
 - Activity 7.a: Participating jurisdictions will continue to support or will explore new programs that provide financial support for job training programs to lower-income individuals.
 - Activity 7.b: Participating jurisdictions will continue to provide financial support for homeless services.
- Regional Policy 8: Maintain and expand awareness of affordable housing opportunities and services through marketing efforts.
 - Activity 8.a: Participating jurisdictions will continue to assist in advertising the availability of subsided rental units via the jurisdictions' websites and or apps, the 2-1-1 information and referral phone service, and other media outlets.

- Regional Goal 9: Continue to find ways to finance affordable housing, community development, and economic development activities.
 - Activity 9.b: Participating jurisdictions will pursue local, state, and federal funding sources as they become available (i.e., Program 811).

Housing Authority of the City of Alameda

- Regional Policy 1: Promote fair housing enforcement and outreach.
 - Activity 1.a: The participating jurisdictions will continue to contract with fair housing service providers to educate home seekers, landlords, property managers, real estate agents, and lenders regarding fair housing law and recommended practices, including the importance of reasonable accommodation under ADA; to mediate conflicts between home seekers, landlords, property managers, real estate agents, and lenders; and to continue fair housing testing and audits.
- Regional Policy 2: Maintain, improve, and implement local policy that supports affordable housing and fair housing.
 - Activity 2.f: Participating jurisdictions will continue to incorporate these Regional AI goals into their 5-Year Consolidated and Annual Action Plans.
- Regional Policy 3: Promote and implement new fair housing laws that protect recipients of rental subsidies from discrimination by landlords.
 - Activity 3.b: Participating jurisdictions will explore creating incentives for landlords to rent to Section 8 voucher holders, such as a leasing bonus, damage claim reimbursement, security deposit and utility assistance.
- Regional Policy 4: Preserve and rehabilitate existing affordable housing stock.
 - Activity 4.c: Participating jurisdictions will provide rehabilitation assistance loans for lower-income units.
- Regional Policy 5: Increase the number of affordable housing units.
 - Activity 5.a: Participating jurisdictions will prioritize the production of affordable housing units in sizes appropriate for the population and based on family size.
- Regional Policy 6: Increase homeownership among low- and moderate-income households.
 - Activity 6.b: As resources are available, the participating jurisdictions will allocate funds for homeownership programs that support low- and moderate-income households, including but not limited to down payment assistance, first time home buyer, Mortgage Credit Certificate, below market rate (BMR) homeownership programs, and financial literacy and homebuyer education classes; and will promote any existing programs through marketing efforts.
- Regional Policy 7: Maintain and expand supportive services for lower-income households.
 - Activity 7.b: Participating jurisdictions will continue to provide financial support for homeless services.
- Regional Policy 8: Maintain and expand awareness of affordable housing opportunities and services through marketing efforts.
 - Activity 8.d: Participating jurisdictions will continue to provide program materials in multiple languages.

- Regional Goal 9: Continue to find ways to finance affordable housing, community development, and economic development activities.
 - Activity 9.b: Participating jurisdictions will pursue local, state, and federal funding sources as they become available (i.e., Program 811).

Housing Authority of the County of Alameda (HACA) Goals

- Regional Policy 1: Promote fair housing enforcement and outreach.
 - Activity 1.a: The participating jurisdictions will continue to contract with fair housing service providers to educate home seekers, landlords, property managers, real estate agents, and lenders regarding fair housing law and recommended practices, including the importance of reasonable accommodation under ADA; to mediate conflicts between home seekers, landlords, property managers, real estate agents, and lenders; and to continue fair housing testing and audits.
- Regional Policy 2: Maintain, improve, and implement local policy that supports affordable housing and fair housing.
 - Activity 2.f: Participating jurisdictions will continue to incorporate these Regional AI goals into their 5-Year Consolidated and Annual Action Plans.
 - Activity 2.h: As needed, participating jurisdictions will work together to continue to commission market-based surveys of current market-rate rents in the Oakland-Fremont HUD FMR Area (Alameda and Contra Costa Counties) in an effort to seek adjustment to HUD FMR standards for the area; and will advocate to HUD for the revision of FMR calculations/methodology.
- Regional Policy 3: Promote and implement new fair housing laws that protect recipients of rental subsidies from discrimination by landlords.
 - Activity 3.a: Educate tenants and landlords on new fair housing laws.
- Regional Policy 4: Preserve and rehabilitate existing affordable housing stock.
 - Activity 4.d: The participating jurisdictions will continue to financially support programs that rehabilitate existing units for accessibility.
- Regional Policy 5: Increase the number of affordable housing units.
 - Activity 5.b: The participating jurisdictions will continue all existing programs to support development of local affordable housing units through a variety of strategies such as applications for state and federal funding, entitlement assistance, outreach to the community and other stakeholders, direct financial support, and site identification and acquisition assistance. This support will include development of units that serves specialized populations as defined by the funding source, Housing Element, Consolidated Plan, or AI, such as transitional and supportive housing, and housing for seniors, persons with disabilities, persons experiencing homelessness, and persons living with HIV/AIDS or severe mental illness.
- Regional Policy 6: Increase homeownership among low- and moderate-income households.
 - Activity 6.b: As resources are available, the participating jurisdictions will allocate funds for homeownership programs that support low- and moderate-income households, including but not limited to down payment assistance, first time home buyer, Mortgage Credit

Certificate, below market rate (BMR) homeownership programs, and financial literacy and homebuyer education classes; and will promote any existing programs through marketing efforts.

- Regional Policy 7: Maintain and expand supportive services for lower-income households.
 - Activity 7.a: Participating jurisdictions will continue to support or will explore new programs that provide financial support for job training programs to lower-income individuals.
 - Activity 7.b: Participating jurisdictions will continue to provide financial support for homeless services.
- Regional Policy 8: Maintain and expand awareness of affordable housing opportunities and services through marketing efforts.
 - Activity 8.a: Participating jurisdictions will continue to assist in advertising the availability of subsided rental units via the jurisdictions' websites and or apps, the 2-1-1 information and referral phone service, and other media outlets.
 - Activity 8.e: Participating jurisdictions will continue to provide program materials in multiple languages.
- Regional Goal 9: Continue to find ways to finance affordable housing, community development, and economic development activities.
 - Activity 9.b: Participating jurisdictions will pursue local, state, and federal funding sources as they become available (i.e., Program 811).

Berkeley Housing Authority Goals

- Regional Policy 1: Promote fair housing enforcement and outreach.
 - Activity 1.a: The participating jurisdictions will continue to contract with fair housing service providers to educate home seekers, landlords, property managers, real estate agents, and lenders regarding fair housing law and recommended practices, including the importance of reasonable accommodation under ADA; to mediate conflicts between home seekers, landlords, property managers, real estate agents, and lenders; and to continue fair housing testing and audits.
- Regional Policy 2: Maintain, improve, and implement local policy that supports affordable housing and fair housing.
 - Activity 2.f: Participating jurisdictions will continue to incorporate these Regional AI goals into their 5-Year Consolidated and Annual Action Plans.
 - Activity 2.h: As needed, participating jurisdictions will work together to continue to commission market-based surveys of current market-rate rents in the Oakland-Fremont HUD FMR Area (Alameda and Contra Costa Counties) in an effort to seek adjustment to HUD FMR standards for the area; and will advocate to HUD for the revision of FMR calculations/methodology.
- Regional Policy 3: Promote and implement new fair housing laws that protect recipients of rental subsidies from discrimination by landlords.
 - Activity 3.a: Educate tenants and landlords on new fair housing laws.

- Activity 3.b: Participating jurisdictions will explore creating incentives for landlords to rent to Section 8 voucher holders, such as a leasing bonus, damage claim reimbursement, security deposit and utility assistance.
- Regional Policy 5: Increase the number of affordable housing units.
 - Activity 5.b: The participating jurisdictions will continue all existing programs to support development of local affordable housing units through a variety of strategies such as applications for state and federal funding, entitlement assistance, outreach to the community and other stakeholders, direct financial support, and site identification and acquisition assistance. This support will include development of units that serves specialized populations as defined by the funding source, Housing Element, Consolidated Plan, or AI, such as transitional and supportive housing, and housing for seniors, persons with disabilities, persons experiencing homelessness, and persons living with HIV/AIDS or severe mental illness.
- Regional Policy 7: Maintain and expand supportive services for lower-income households.
 - Activity 7.a: Participating jurisdictions will continue to support or will explore new programs that provide financial support for job training programs to lower-income individuals.
 - Activity 7.b: Participating jurisdictions will continue to provide financial support for homeless services.
- Regional Policy 8: Maintain and expand awareness of affordable housing opportunities and services through marketing efforts.
 - Activity 8.a: Participating jurisdictions will continue to assist in advertising the availability of subsided rental units via the jurisdictions' websites and or apps, the 2-1-1 information and referral phone service, and other media outlets.
 - Activity 8.e: Participating jurisdictions will continue to provide program materials in multiple languages.
- Regional Goal 9: Continue to find ways to finance affordable housing, community development, and economic development activities.
 - Activity 9.b: Participating jurisdictions will pursue local, state, and federal funding sources as they become available (i.e., Program 811).

Oakland Housing Authority Goals

- Regional Policy 1: Promote fair housing enforcement and outreach.
 - Activity 1.a: The participating jurisdictions will continue to contract with fair housing service providers to educate home seekers, landlords, property managers, real estate agents, and lenders regarding fair housing law and recommended practices, including the importance of reasonable accommodation under ADA; to mediate conflicts between home seekers, landlords, property managers, real estate agents, and lenders; and to continue fair housing testing and audits.
- Regional Policy 2: Maintain, improve, and implement local policy that supports affordable housing and fair housing.

- Activity 2.d: The participating jurisdictions will continue to pursue modifications of current zoning and other local policies regulating housing development that pose a direct or indirect constraint on the production of affordable housing.
- Activity 2.e: Participating jurisdictions will continue to aim to implement the programs described in their Housing Elements within the current Housing Element planning period.
- Activity 2.f: Participating jurisdictions will continue to incorporate these Regional AI goals into their 5-Year Consolidated and Annual Action Plans.
- Activity 2.h: As needed, participating jurisdictions will work together to continue to commission market-based surveys of current market-rate rents in the Oakland-Fremont HUD FMR Area (Alameda and Contra Costa Counties) in an effort to seek adjustment to HUD FMR standards for the area; and will advocate to HUD for the revision of FMR calculations/methodology.
- Activity 2.i: Other Activities OHA plans to implement a relocation assistance program for housing choice voucher participants that are forced to vacate their homes, due to failed housing quality standard inspections. Eligible residents may be approved for a moving allowance to assist with costs using Uniform Relocation Allowances. Residents will be informed through the briefing process and during abatement communications of this benefit. Metrics will be compiled at fiscal year-end for number of families assisted and reported through the Annual Moving to Work (MTW) report, a HUD requirement.
- Regional Policy 3: Promote and implement new fair housing laws that protect recipients of rental subsidies from discrimination by landlords.
 - Activity 3.b: Participating jurisdictions will explore creating incentives for landlords to rent to Section 8 voucher holders, such as a leasing bonus, damage claim reimbursement, security deposit and utility assistance.
- Regional Policy 4: Preserve and rehabilitate existing affordable housing stock.
 - Activity 4.a: Participating jurisdictions will explore a low-cost loan program for landlords unable to make needed repairs or accessibility modifications in order to avoid displacement of lower-income tenants in substandard units.
 - Activity 4.c: Participating jurisdictions will provide rehabilitation assistance loans for lower-income units.
- Regional Policy 5: Increase the number of affordable housing units.
 - Activity 5.a: Participating jurisdictions will prioritize the production of affordable housing units in sizes appropriate for the population and based on family size.
 - Activity 5.b: The participating jurisdictions will continue all existing programs to support development of local affordable housing units through a variety of strategies such as applications for state and federal funding, entitlement assistance, outreach to the community and other stakeholders, direct financial support, and site identification and acquisition assistance. This support will include development of units that serves specialized populations as defined by the funding source, Housing Element, Consolidated Plan, or AI, such as transitional and supportive housing, and housing for seniors, persons with disabilities, persons experiencing homelessness, and persons living with HIV/AIDS or severe mental illness.

- Regional Policy 6: Increase homeownership among low- and moderate-income households.
 - Activity 6.b: As resources are available, the participating jurisdictions will allocate funds for homeownership programs that support low- and moderate-income households, including but not limited to down payment assistance, first time home buyer, Mortgage Credit Certificate, below market rate (BMR) homeownership programs, and financial literacy and homebuyer education classes; and will promote any existing programs through marketing efforts.
- Regional Policy 7: Maintain and expand supportive services for lower-income households.
 - Activity 7.a: Participating jurisdictions will continue to support or will explore new programs that provide financial support for job training programs to lower-income individuals.
 - $\circ~$ Activity 7.c: Emergency assistance for clothing, food and transportation.
- Regional Policy 8: Maintain and expand awareness of affordable housing opportunities and services through marketing efforts.
 - Activity 8.a: Participating jurisdictions will continue to assist in advertising the availability of subsided rental units via the jurisdictions' websites and or apps, the 2-1-1 information and referral phone service, and other media outlets.
 - Activity 8.d: Increase marketing efforts of affordable housing units to people that typically face barriers and discrimination in fair housing choice, such as persons with disabilities, people of color, low-income families, seniors, new immigrants, people experiencing homelessness.
 - Activity 8.e: Participating jurisdictions will continue to provide program materials in multiple languages.
- Regional Policy 9: Continue to find ways to finance affordable housing, community development, and economic development activities.
 - Activity 9.a: Participating jurisdictions will explore financially supporting economic development activities and initiatives in Racially/Ethnically Concentrated Areas of Poverty (R/ECAPs).
 - Activity 9.b: Participating jurisdictions will pursue local, state, and federal funding sources as they become available (i.e., Program 811).

CITY OF BERKELEY NOTICE OF PUBLIC HEARING and

REQUEST FOR COMMENTS ON ITS CONSOLIDATED PLAN (2020-2025) including the First Year ANNUAL ACTION PLAN and REGIONAL ANALYSIS OF IMPEDIMENTS TO FAIR HOUSING

Beginning Friday, March 27, 2020, the public is invited to review and comment on the City of Berkeley's Consolidated Plan for Housing and Community Development that covers the period July 1, 2020 through June 30, 2025 including the City of Berkeley's FY 2021 Annual Action Plan, which covers the period July 1, 2020 through June 30, 2021, and the Regional Analysis of Impediments to Fair Housing.

The City of Berkeley, and all jurisdictions receiving certain types of federal funds, are required to submit a Consolidated Plan and subsequent Annual Action Plans, as well as an Analysis of Impediments to Fair Housing to the US Department of Housing and Urban Development (HUD). The Consolidated Plan outlines the City's needs and goals in the areas of Housing, Homelessness, Community Development, and Non-Homeless Special Needs, to act as a framework for the use of federal funds in these areas. The City of Berkeley's Annual Action Plan presents the City's plan for funding housing and community services. In FY 2021, the first year of the five-year Consolidated Plan, the Annual Action plan contemplates funding allocations of approximately \$3 million in Community Development Block Grant (CDBG) funds, approximately \$227,000 in Emergency Solutions Grant (ESG) funds; and approximately \$757,000 in HOME Investment Partnership Program (HOME) funds. The Analysis of Impediments to Fair Housing is a planning document built on public participation and intergovernmental consultation and informs the Consolidated Plan and associated Annual Action Plans. The period for public comment on this report closes Friday, May 1, 2020, at 5:00 p.m. The City must complete the reports and submit them to HUD, including City responses to all written public comments, by no later than 5:00 p.m., on Friday, May 15, 2020.

A **public hearing** will be held on the Consolidated Plan that includes the FY 2021 Annual Action Plan with the proposed CDBG, ESG and HOME allocations for funding, and the Regional Analysis of Impediments to Fair Housing on **April 28, 2020, 6 p.m. in the School District Board Room, 1231 Addison Street, Berkeley, CA 94702.** A copy of the agenda material for this public hearing will be posted on the City's website at www.cityofberkeley.info.

The draft Consolidated Plan including the FY 2021 Annual Action Plan and the Regional Analysis of Impediments to Fair Housing will be available for public review and written comment at the Health, Housing and Community Services Department on the second floor at 2180 Milvia Street and at the Berkeley Public Library Reference Desk at 2090 Kittredge Street, 2nd floor, during normal business hours, and on the web at <u>http://www.cityofberkeley.info/ContentDisplay.aspx?id=12160</u> beginning March 27, 2020. For more information or to submit written comments, contact Rhianna Babka (email: rbabka@cityofberkeley.info) at the Health, Housing and Community Services Department

2180 Milvia Street, 2nd Floor, Berkeley, 94704. Written comments must be received by no later than May 1, 2020, at 5:00 p.m.

A partir del viernes, 27 de marzo de 2020, la ciudadanía está invitada a revisar y dar comentarios en el Plan Consolidado para Vivienda y Desarrollo Comunitario. Este Plan cubre el periodo de trabajo a partir del 1 de julio de 2020 hasta el 30 de junio de 2025. Este plan también incluye el Plan de Acción Anual de la Ciudad de Berkeley que cubre el periodo a partir del 1 de julio de 2020 hasta el 30 de junio de 2021 y el Análisis Regional de Obstáculos en la Equidad de Vivienda.

La Ciudad de Berkeley y todas las jurisdicciones que reciben ciertos tipos de fondos federales tienen como requisito presentar un Plan Consolidado y Planes de Acción Anual como también el Análisis Regional de Obstáculos en la Equidad de Vivienda al departamento de Vivienda y Desarrollo Urbano (HUD siglas en inglés). El Plan Consolidado enumera las necesidades y metas en las áreas de vivienda, indigencia, desarrollo comunitario y necesidades especiales que sirve como referencia para el uso de fondos federales en estas áreas. El Plan de Acción Anual de la Ciudad de Berkeley presenta la propuesta para financiar servicios comunitarios y de vivienda. En el año fiscal 2021 (FY), el cual es el primer año de los cinco años del Plan Consolidado, el Plan de Acción Anual considera la distribución de fondos de aproximadamente \$3 millones que serán recibidos por medio de la Beca de Desarrollo del Bloque Comunitario (CDBG siglas en inglés). Aproximadamente \$227,000 de la Beca de Soluciones de Emergencias (ESG siglas en inglés) y aproximadamente \$757,000 para el Programa de Asociación para la Inversión en Viviendas HOME (HOME siglas en inglés). El Análisis Regional de Obstáculos en la Equidad de Vivienda es un documento de planificación preparado con la participación del público y consultas entre agencias intergubernamentales el cual sirve para la preparación del Plan Consolidado y los Planes Anuales de Acción subsecuentes. El público puede presentar comentarios para la producción de este informe hasta el 1 de mayo de 2020, a las 5:00 pm. La Ciudad necesita completar los informes y entregarlos a HUD el 15 de mayo de 2020 hasta las 5:00 pm. Los informes incluirán todos los comentarios escritos que la Ciudad reciba.

Una **audiencia pública** para discutir el Plan Consolidado, el Plan de Acción Anual y la distribución de fondos monetarios de CDBG, ESG y HOME propuestos para el año fiscal 2021 se llevará a cabo el **día martes 28 de abril de 2020 en el School District Board Room ubicado en la Calle Addison 1231, Berkeley, Ca 94702.** Durante la audiencia pública también se discutirá el Análisis Regional de Obstáculos en la Equidad de Vivienda.

A partir del viernes 27 de marzo de 2020, el borrador del Plan Consolidado, el Plan de Acción Anual para el año fiscal 2021 y el Análisis Regional de Obstáculos en la Equidad de Vivienda estarán disponibles al público en los escritorios de referencia de la Biblioteca Pública de Berkeley localizada en Calle Kittredge 2090, y en el escritorio de recepción del Departamento de Salud, Vivienda y Servicios Comunitarios de la ciudad de Berkeley localizado en la Calle Milvia 2180, 2do Piso, durante las horas de oficina. También está disponible al público por medio del Internet en la página electrónica <u>http://www.cityofberkeley.info/ContentDisplay.aspx?id=12160.</u>

Para más información o para presentar comentarios escritos, favor contactar a Rhianna Babka, (correo electrónico: <u>rbabka@cityofberkeley.info</u>) en el Departamento de Salud, Vivienda y Servicios Comunitarios localizado en la dirección 2180 Calle Milvia, 2do piso, Berkeley, CA 94704. **Los comentarios escritos serán recibidos hasta el 1 de mayo, hasta las 5:00 pm.** Para asistencia en español, favor contactar a Roxana Andrade, (510) 981-5402 o <u>Randrade@cityofberkeley.info</u>.

由二零二零年三月二十七日開始,伯克萊市政府邀請公衆人鬥對伯克萊的房屋及社區服務部發表的 綜合計劃書和年度活動計劃書加以檢び評論。該綜合計劃書蓋括五個財政年度(由二零 二零年七月一日至二零二五年六月三十日),概述市政府針對房屋的需求而制定的運用聯 邦經費計劃;年度活動計劃書則為經費分配的提議,包括社區發展經費(CDBG)-三百萬 元,緊急庇護經費(ESG)-二十二萬七千元,房屋發展經費(HOME)-七十五萬七千 元。市政府必須在二零二零年五月一日下午五時前向聯邦政府呈交此等計劃書及評論。 市民如有諮詢或呈交書面評論,請聯络房屋及社區服務部 Rhianna Babka 小姐,電郵地 址:rbabka@cityofberkeley.info

書面評論必须在二零二零年五月一日下午五時前送到房屋及社區服務部, 地址 2180 Milvia St., 2nd Floor, Berkeley, CA 94704.

市政府將于二零二零年四月二十八日下午六時舉行公聽會,討論綜合計劃書,年度活動計劃書,及二零二零年 CDBG, ESG,與 HOME 經費分配提議.

公聽會議地址: 1231 Addison Street, Berkeley

公聽會議程將于在市政府 罔頁發表, 市民可登入罔頁閱覽. 罔址:

www.cityofberkeley.info

如需要中文協助,請聯络,電話 (510)981 5423 或 電郵: www.cityofberkeley.info

Published March 21, 2020