

Office of the City Manager

ACTION CALENDAR December 5, 2023

To: Honorable Mayor and Members of the City Council

From: Dee Williams-Ridley, City Manager

Submitted by: Carianna Arredondo, Assistant to the City Manager, City Manager's Office

Subject: Reimagining Public Safety Status Report

### RECOMMENDATION

- 1. Review and discuss the provided status report from the City Manager with the goal of demonstrating transparency and facilitating informed council discussion towards the advancement of the Reimagining Public Safety initiative in Berkeley.
- 2. Provide comments on the Gun Violence Prevention program model report for Berkeley with the goal of facilitating informed council discussion.

### FISCAL IMPACTS OF RECOMMENDATION

No direct financial impacts associated with the subject of these reports.

### CURRENT SITUATION AND ITS EFFECTS

The Reimagining Public Safety initiative is a Strategic Plan Priority Project, advancing our goal to create a resilient, safe, connected, and prepared city.

The Reimagining Public Safety initiative stands as a pivotal project, dedicated to transforming public safety in an equitable and community-centered way; this initiative involves a comprehensive and inclusive process that unfolds in three main phases:

- Phase 1 (2020-2022) Community Process and Research
- Phase 2 (2022-2024) Continued Analysis and Implementation
- Phase 3 (2024-2026) Continued Implementation and Expansion

### Phase 1 (2020-2022)

On July 14, 2020, City Council adopted an omnibus package to re-imagine public safety and policing in the City of Berkeley. The omnibus package consisted of numerous elements including, *but not limited to* the following:

• **Community/Consultant Engagement Process**. Engaging a qualified firm(s) or individual(s) to lead a robust, inclusive, and transparent community engagement

process with the goal of achieving a new and transformative model of positive, equitable and community-centered safety for Berkeley.

- **Specialized Care Unit Development**. Analyzing and developing a pilot program to re-assign non-criminal police service calls to a Specialized Care Unit.
- **Community Crisis Response (CCR) Bridge Services.** While the SCU Development process and foundational work is taking place, establishing Bridge Services to address immediate needs to strengthen non-police relationships and supports on the ground for individuals on the verge of crisis.
- **Priority Dispatch Development.** Creating plans and protocols for calls for service to be routed and assigned to alternative preferred responding entities and consider placing dispatch in the Fire Department or elsewhere outside the Police Department.
- City Auditor Analysis. Having the City Auditor perform an analysis of City's emergency 9-1-1 calls-for-service and responses, as well as analysis of the Berkeley Police Department's (BPD) budget.
- *Fair and Impartial Policing Implementation.* Completing the implementation of Fair and Impartial Policing recommendations and policy proposals.
- **BerkDOT Development.** Pursuing the creation of a Berkeley Department of Transportation ("BerkDOT") to ensure a racial justice lens in traffic enforcement and the development of transportation policy, programs and infrastructure, and identify and implement approaches to reduce and/or eliminate the practice of pretextual stops based on minor traffic violations.
- *Violence Intervention Program Implementation.* Fully implementing the Ceasefire violence intervention program.

Subsequent to City Council's adoption of the omnibus motion, the City established a multi-department working group to oversee and implement various components of the package. The working group consisted of the following:

- City Manager;
- Deputy City Managers;
- City Attorney;
- Fire Chief;
- Health, Housing and Community Services (HHCS) Director;
- Human Resources Director;
- Police Chief; and
- Public Works Director

The City Manager, leadership team, and city staff actively engaged in comprehensive consultations and strategic planning sessions. Upon the establishment of the Reimagining Public Safety Task Force in January 2021, City department's responsible for executing Reimagining Public Safety directives, engaged with the Reimagining Public Safety Task Force to shed light on the comprehensive understanding of their

operations. Through these informative interactions, the Task Force was better positioned to form recommendations. Working in tandem with the Mayor's office and City Council, the RPS Task Force served as a central pillar of the City's community engagement strategy, ensuring that diverse perspectives are considered.

Following a community-driven process in Phase 1, based on input from community members, the Reimagining Public Safety Task Force, and recommendations from the National Institute for Criminal Justice Reform and other field experts, council developed a framework and direction on Reimagining Public Safety that would lead the city to carry forward it's work into the next phase. Many Phase 1 initiatives are still underway and have been carried forward into Phase 2.

### Phase 2 (2022-2024)

Currently *in progress*, Phase 2 comprises a series of pivotal initiatives and deliverables, including:

- **Staffing Investments** in the Department of Health, Housing and Community Services (HHCS), Police, Public Works, and the City Manager's office to support with implementing the priority recommendations of this initiative;
- *Identifying Consultant Costs* related to assessments, covering areas such as dispatch needs, crisis response, staffing and beat structure, as well as the development of BerkDOT; and,
- **Community Investments** dedicated to strengthening community resilience through violence prevention initiatives, engagement programs and mental health services, and providing support for individuals affected by gender-based violence, among other programmatic elements.

As the city progresses through Phase 2 of the Reimagining Public Safety initiative, diligently advancing the groundwork established in Phase 1, the integrated and interdepartmental approach has remained a cornerstone of our efforts. This approach ensures that city departments leading the execution of our Reimagining Public Safety deliverables work cohesively and in alignment with the directives set by the council. In addition, the City's community-centric process continues to encompass engagement with commissions, boards, committees, ad-hoc groups, and various working groups to strategically inform and guide our work.

#### BACKGROUND

The dialogue surrounding public safety in the United States shifted in 2020. National events starkly highlighted that trust in law enforcement and public safety mechanisms had been deeply eroded for many, especially within marginalized communities. The tragic and unjust deaths of George Floyd, Breonna Taylor, and many others underscored the pressing need to address systemic inequities and to deeply reconsider the tenets of public safety. On June 6, 2020, over 7,000 Berkeley residents marched in the streets to call for transformative change in law enforcement. The City of Berkeley,

aware of its role and responsibilities in this national context, promptly heeded this call for introspection and reform.

The following provides a chronology of the City of Berkeley's systemic actions in its initiative to Reimagine Public Safety, and includes key dates and context related to our progress with Gun Violence Prevention program development:

On July 14, 2020, in Resolution No. 69,501-N.S., City Council passed an omnibus motion, which included a package of items providing direction for the development of a new paradigm of public safety in Berkeley. As part of the items that were adopted, City Council adopted Item 18c ("Referral to City Manager to Re-imagine Policing Approaches to Public Safety Using a Process of Robust Community Engagement, to Develop a Path Forward to Transforming Public Safety and Policing in Berkeley") and Item 18d ("Transform Community Safety and Initiate a Robust Community Engagement"), which directs the City Manager to engage a gualified firm(s) or individual(s) to lead a robust, inclusive, and transparent community engagement process with the goal of achieving a new and transformative model of positive, equitable and community-centered safety for Berkeley. Subsequent to the adoption of the omnibus package, the City established a multidepartment working group to oversee and implement various components of the package. The working group consisted of the following: City Manager; Deputy City Managers; City Attorney; Fire Chief; Health, Housing and Community Services (HHCS) Director; Human Resources Director; Police Chief; and Public Works Director.

**On December 15, 2020**, the City Council authorized the City Manager to enter into a contract with the National Institute of Criminal Justice Reform (NICJR) to conduct research, analysis, and use its expertise to develop reports and recommendations for community safety and police reform as well as plan, develop, and lead an inclusive and transparent community engagement process to help the City achieve a new and transformative model of positive, equitable and community-centered safety for Berkeley

**On January 19, 2021**, the City Council adopted revisions to the enabling legislation for the Reimagining Public Safety Task Force Per the Enabling Legislation, the Task Force's work centered on providing input to and making recommendations to NICJR and City Staff on a set of recommended programs, structures and initiatives incorporated into a final report and implementation plan developed by NICJR to guide future decision making in upcoming budget processes for FY 2022-23 and, as a second phase produced, in the FY 2024-2026 budget process. The Public Safety / Police Re-Imagining and community engagement process was led initially by Deputy City Manager David White and then Deputy City Manager LaTanya Bellow who provided overall project management support to the team.

**On November 9, 2021**, the Berkeley City Council unanimously approved a budget referral for \$200,000 in consulting costs to begin developing a multi-jurisdictional Gun Violence Intervention (GVI) program, also known as "Operation Ceasefire," in Berkeley.

**On March 10, 2022**, the culmination of research analysis, and community dialogue was manifested in the comprehensive reports from NICJR, the Reimagining Public Safety Task Force, and Resource Development Associates work on the Specialized Care Unit (SCU) design. During the council work session, these reports were shared, providing a detailed overview of suggested programs, structural changes, and new initiatives aimed to establish a community-centric safety paradigm. NICJR's approach and recommendations were rooted in the principles of *Reduce, Improve*, and *Reinvest*. The report from the Reimagining Public Safety Task Force offered a response to NICJR's recommendations, including a historical context on public safety issues and steps to address community-centric approaches in Berkeley. Additionally, the session included three reports specifically related to the design and implementation of the Specialized Care Unity (SCU).

**On April 21, 2022**, the City Manager provided Council with a report and presentation of the work accomplished in Phase 1 of the Reimagining Public Safety initiative. The report submitted included recommendations for advancing various critical initiatives within the Reimagining Public Safety framework. This encompassed proposals for transforming Berkeley's police force, enhancing priority dispatch, developing BerkDOT, and establishing a Specialized Care Unit (SCU). The report also included budget recommendations for these initiatives and highlighted important factors for Council to consider in the City's efforts to move forward with implementation.

**On May 5, 2022**, a special council meeting was convened, wherein the Mayor's final framework for the next steps of the Reimagining Public Safety initiative was formally adopted. Included in this package was an additional \$200,000 for Ceasefire. This framework was the culmination of years of diligent work from community members, officials and staff. The key decisions made were as follows:

- Refer up to \$5.3 Million to the FY 2023-2024 Budget Process for staff and/or consulting services and community investments to complete the Priority Reimagining Public Safety Initiatives.
- 2. Direct the City Manager to prioritize over the next two years the programmatic recommendations for Phase 1 of Reimagining Implementation.
- 3. Direct the City Manager to initiate a design process for an innovative and comprehensive public safety agency or Department of Community Safety within the City of Berkeley administration, and return with recommendations to the City Council by May 2024 to align with the FY 25-26 Biennial Budget process.
- 4. Except where resources may allow for expedited implementation, refer additional reforms to the FY 2025-2026 Biennial Budget.

**On May 25, 2022**, the Berkeley Police Department launched a Transparency Hub dashboard, that includes data and analysis designed to support the Ceasefire process. BPD continues to build automated data visualization tools for violence prevention program stakeholders to track relevant statistics through the duration of the program.

**On May 31, 2022**, City Council approved a recommendation, submitted by Councilmember Taplin, to refer \$1,000,000 to the budget process to provide full staffing for a Berkeley Ceasefire program. Upon approval, Councilmember Taplin hosted a series of Berkeley Ceasefire D2 Ad-hoc advisory sessions.

**On June 28, 2022**, the City Council adopted the FY 2023-2024 city budget which included key Reimagining Public Safety Tier 1 items.

**On November 28, 2022**, the Berkeley Police Department expanded its partnership with UC Berkeley to include a collaboration with the Goldman School of Public Policy to design a Gun Violence Prevention program evaluation plan including the definition of success metrics and independent analysis thereof.

**On May 12, 2023**, the Gun Violence Prevention report, that explores details of assessments and analysis on Violence Prevention Models as it relates to implementation in Berkeley, was completed.

**On August 21, 2023**, the Assistant to the City Manager, serving as the Reimagining Public Safety (RPS) Project Coordinator was hired and began collaborating with the City's Reimagining Public Safety project team to provide a comprehensive update on RPS initiatives and the City's progress with Gun Violence Prevention program implementation.

<u>ENVIRONMENTAL SUSTAINABILITY AND CLIMATE IMPACTS</u> There are no identifiable environmental effects, climate impacts, or sustainability opportunities associated with the subject of this report.

### RATIONALE FOR RECOMMENDATION

To improve transparency and provide a progress update related to the City of Berkeley's Reimagining Public Safety efforts, based on the guidelines set forth in Resolution No. 69,501-N.S. and recommendations approved during the special council meeting held on May 5, 2022.

#### ALTERNATIVE ACTIONS CONSIDERED

Staff does not recommend any alternative actions at this time.

### CONTACT PERSON

Carianna Arredondo, Assistant to the City Manager, City Manager's Office, 510-981-6903

Attachments:

- 1: Reimagining Public Safety Status Update 2020-23
- 2: Reimagining Public Safety Status Update 2020-23 Companion Appendix
  - For Gun Violence Prevention Program Report, See Appendix N

# **REIMAGINING PUBLIC SAFETY**






Status Update and Report Out City Manager's Office Fall 2023

# **TABLE OF CONTENTS**

EXECUTIVE SUMMARY	4
Introduction	5
Timeline of Phase 1 Actions and Commitments	6
Progress Overview	8
Phase 1	8
Phase 2	13
Considerations	20
Next Steps	21
PRIORITY REIMAGINING PUBLIC SAFETY INITIATIVES	22
OVERVIEW	23
Staffing Investments	24
Reimagining Public Safety Project Coordinator	24
Diversity, Equity, and Inclusion Officer	25
Grant Assistance	27
Specialized Care Unit Implementation	29
Staffing Positions (Reimagining Public Safety Community Service Officers & Dispatchers)	31
Fair and Impartial Policing	
Wellness Practices	
Vision Zero Program Coordinator	
Constultant Costs	
BerkDOT Development	
Behavioral Health, Crisis Response, and Crisis-related Services Needs and Capacity Assessment	
Staffing Assessment	41
Transportation Fines & Fees Analysis	42
Department of Community Safety Design and Implementation	43
Dispatch Needs Assessment	44
Community Investments	48
Violence Prevention and Youth Services (Voices Against Violence & BYA Counseling Center)	48
Gun Violence Prevention (Berkeley Ceasefire)	
Hearing Officer-Alternatives to Sanctions/Fines	51
Expand Downtown Streets Teams	

## EXECUTIVE SUMMARY

Community Crisis Response Services (Bridge Services)	53
Youth Peers Mental Health, Behavioral, and Crisis Response	55
Respite from Gender Violence	56
Language Equity	57
APPENDIX	58



# **EXECUTIVE SUMMARY**

This section provides an overview of Berkeley's work towards Reimagining Public Safety, highlighting key milestones and the city's commitment to creating an equitable and effective model for all residents.

Page 11 of 151

# Introduction

The dialogue surrounding public safety in the United States shifted in 2020. National events starkly highlighted that trust in law enforcement and public safety mechanisms had been deeply eroded for many, especially within marginalized communities. The tragic and unjust deaths of George Floyd, Breonna Taylor, and many others underscored the pressing need to address systemic inequities and to deeply reconsider the tenets of public safety. On June 6, 2020, over 7,000 Berkeley residents marched in the streets to call for transformative change in law enforcement. The City of Berkeley, aware of its role and responsibilities in this national context, promptly heeded this call for introspection and reform.


This report delineates the systematic and strategic steps -- grounded in equity, transparency, and community engagement -- taken by the City of Berkeley since 2020 to reimagine and recalibrate its approach to public safety.

As Berkeley progresses in its mission, the City remains committed to fashioning a public safety paradigm that is both reflective of community aspiration and is robustly equipped to address emergent challenges through holistic measures. With a blend of strategic financial investments, stakeholder collaboration, and a dedication to innovation, Berkeley is diligently working to set a standard for community-focused public safety.

This report and status update on Reimagining Public Safety underscores the City of Berkeley's dedication to serving its residents. It provides a comprehensive review of the City's progress and efforts thus far towards the Reimagining Public Safety initiative. The City remains determined to develop a comprehensive, fair, and inclusive approach to public safety that benefits every member of the community. The City remains committed to these efforts and will continue to collaborate with the community and engage with experts in the field towards designing and implementing a new public safety model that aligns with an expansive approach towards public safety, encompassing areas from traditional policing to mental health and crisis intervention, and disaster preparedness (e.g., managing climate change).

## ---

# Timeline of Phase I Actions and Commitments



The table presented on the following page provides a chronology of the City of Berkeley's systemic actions in its initiative to Reimagine Public Safety. This timeline highlights significant milestones, serving as a testament to the work, due diligence, and unwavering commitment of both city officials and vibrant community. It sheds light on process, emphasizing the importance of community engagement, fostering cross departmental collaboration, liaising with pivotal stakeholders and subject matter experts, all converging towards a judicious allocation of resources. Such planning and execution ensure that strategies are not only envisioned, but also effectively operationalized with the community's best interests in mind.



### Page 13 of 151

-

Phase I: Community Process and Research		
Dete	n References	
Date June 16, 2020	Milestone Description A rapid response to the evolving national dialogue was evidenced with the introduction of the "Urgency Item: Safety for All," a directive that set the stage for the Omnibus motion, and comprehensive deliberations on public safety.	Annotated Agenda
July 14, 2020	With the approval of the Omnibus motion, Berkeley signaled its intention to undertake substantive and meaningful reforms.	<ul> <li>See <u>Action Calendar</u>: Items 18a-18e</li> <li><u>Annotated Agenda</u></li> </ul>
December 15, 2020	Recognizing the need for expert input, a partnership and contract with the National Institute of Criminal Justice Reform (NICJR) was established.	<ul> <li>See <u>Consent Calendar</u>: Item 7</li> <li><u>Annotated Agenda</u></li> </ul>
January 19, 2021	Institutionalizing community and stakeholder engagement, the Reimagining Public Safety Task Force was instituted, ensuring that diverse voices were actively included in the reimagining process.	<ul> <li>See <u>Consent Calendar</u>: Item 18</li> <li><u>Annotated Agenda</u></li> </ul>
March 10, 2022	The culmination of research analysis, and community dialogue was manifested in the comprehensive reports from NICJR, the Task Force, and Specialized Care Unit (SCU).	<ul> <li>See <u>Action Calendar</u>: Item I-2</li> <li><u>Annotated Agenda</u></li> </ul>
April 21, 2022	A presentation by the City Manager's Office served as a synthesis of the work done, offering an in-depth view of Berkeley's roadmap and strategic vision.	<ul> <li>See <u>Action Calendar</u>: Item I</li> <li><u>Annotated Agenda</u></li> </ul>
May 5, 2022	<ul> <li>The Mayor presented a plan to the City Council from which a final framework was adopted: <ol> <li>Allocating up to \$5.3 million for FY 2023-2024, aimed at reinforcing staff/consultant resources, and critical community investments to complete the Reimagining Public Safety Initiatives.</li> <li>Prioritization of Phase I programmatic recommendations for the next two years (2022-2024).</li> <li>A mandate for designing an innovative and comprehensive public safety agency or Department of Community Safety within the City of Berkeley administration, and return with recommendations to the City Council by May 2024 to align with the FY 2025-2026 Biennial Budget process.</li> </ol> </li> <li>Forward-looking plans for further reforms, designated for inclusion in the FY 2025-2026 Biennial Budget.</li> </ul>	<ul> <li>See <u>Action Calendar</u>: Item Ia-Ic</li> <li><u>Annotated Agenda</u></li> </ul>
June 28, 2022	The Biennial Budget adoption was emblematic of Berkeley's strategic foresight, weaving in financial judiciousness with transformative public safety objectives.	<ul> <li>See <u>Action Calendar</u>: Item 44</li> <li><u>Annotated Agenda</u></li> </ul>

# **Progress Overview**

### Phase I

### **Community Process and Research**

On July 14, 2020, in Resolution No. 69,501-N.S., City Council passed a package of items providing direction for the development of a new paradigm of public safety in Berkeley. As part of the items that were adopted, City Council adopted Item <u>18c</u> ("Referral to City Manager to Re-imagine Policing Approaches to Public Safety Using a Process of Robust Community Engagement, to Develop a Path Forward to Transforming Public Safety and Policing in Berkeley") and Item 18d ("Transform Community Safety and Initiate a Robust Community Engagement"), which directs the City Manager to engage a qualified firm(s) or individual(s) to lead a robust, inclusive, and transparent community engagement process with the goal of achieving a new and transformative model of positive, equitable and community centered safety for Berkeley.

## Partnerships & Collaborations

As outlined in the City Manager's April 2022 report, the City has embraced a holistic and integrated community engagement process. This initiative aims to lead the community toward a transformative model of equity and communitycentered safety (See Companion Appendix A, pp. 2-17 of City Manager's Report).

### National Institute for Criminal Justice Reform (NICJR) Partnership and Community Engagement

**On December 15th 2020**, the City Council authorized a contract with NICJR to enhance community safety and police reform strategies. NICJR, selected due to their recognized expertise and alignment with Berkeley's ethos, worked hand-in-hand with City teams, stakeholders, and community to ensure comprehensive strategies for Reimagining efforts.

### Reimagining Public Safety Task Force and Departmental Presentations

On January 19, 2021, the City Council adopted revisions to the enabling legislation for the Reimagining Public Safety (RPS) Task Force. The RPS Task Force's work centered on providing input and making recommendations to NICIR and City Staff on a set of recommended programs, structures and initiatives incorporated into a final report and implementation plan developed by NICJR to guide future decision making in upcoming budget processes for FY 2022-23 and, as a second phase advanced, in the FY 2024-2026 budget process. The Public Safety / Police Re-Imagining and community engagement process was led initially by Deputy City Manager David White and then Deputy City Manager LaTanya Bellow who provided overall project management support to the team.

City departments responsible for executing Reimagining Public Safety directives engaged with the Reimagining Public Safety Task Force to shed light on the comprehensive nature of their operations. Through these informative interactions, the Task Force was better positioned to form recommendations. Working in tandem with the Mayor's Office and City Council, the RPS Task Force served as a central pillar of Berkeley's community engagement strategy, ensuring that diverse perspectives are considered as we continue to shape the future of public safety in Berkeley.

### Culmination of Efforts and Adopted Framework

On March 10, 2022, the culmination of research, analysis, and community dialogue was manifested in the comprehensive reports from NICIR, the Reimagining Public Safety Task Force, and Resource Development Associates work on the Specialized Care Unit (SCU) design. During a City Council work session, these reports were shared, providing a detailed overview of suggested programs, structural changes, and new initiatives aimed to establish a community-centric safety paradigm. NICJR's approach and recommendations were rooted in the principles of Reduce, Improve, and Reinvest. The report from the Reimagining Public Safety Task force offered a response to NICJR's recommendations, including a historical context on public safety issues and steps to address community-centric approaches in Berkeley (See Companion Appendix A, pp. 861-1005 for Reimagining Public Safety Task Force Report). Additionally, the session included three reports specifically related to the design and implementation of the Specialized Care Unit (SCU) (See Companion Appendix E, pp. 2497-2701 for RDA SCU Reports).

**On April 21, 2022**, the City Manager provided the City Council with a report and presentation on the work accomplished in Phase I of the Reimagining Public Safety initiative. The report submitted included recommendations for advancing various critical initiatives within the Reimagining Public Safety Framework of *Reimagine*, *Improve*, and *Reinvest*:

- **Reimagine:** Redesign public safety from a traditional Police enforcement model to one that is focused on the diverse needs of the community it serves.
- *Improve:* Improve the City of Berkeley's public safety system for

residents and communities that have experienced the greatest harm from the existing public safety model.

• **Reinvest:** Increase equitable investment in vulnerable communities and for those who have been historically marginalized.

This encompassed proposals for transforming Berkeley's police force, enhancing priority dispatch, developing a Berkeley Department of Transportation (BerkDOT), and establishing a Specialized Care Unit (SCU). The report also included budget recommendations for these initiatives and highlighted important factors for the City Council to consider in the City's efforts to move forward with implementation (See Companion Appendix A, pp. 2-17 of City Manager's Report).

**On May 5, 2022**, a special City Council meeting was convened, wherein the Mayor's final framework for the next steps of the Reimagining Public Safety initiative was formally adopted (See Companion Appendix C, pp. 2287-2307). This framework was the culmination of years of diligent work from community members, officials and staff. The key decisions made were as follows:

- Refer up to \$5.3 Million to the FY 2023-2024 Budget Process for staff and/or consulting services and community investments to complete the Priority Reimagining Public Safety Initiatives.
- 2. Direct the City Manager to prioritize over the next two years the programmatic recommendations for Phase I of Reimagining Implementation.
- Direct the City Manager to initiate a design process for an innovative and comprehensive public safety agency or Department of Community Safety within the City of Berkeley administration, and return with recommendations to the City Council

by May 2024 to align with the FY 25-26 Biennial Budget process.

 Except where resources may allow for expedited implementation, refer additional reforms to the FY 2025-2026 Biennial Budget.

**On June 28, 2022**, the City Council adopted the FY 2023-2024 city budget which included key Reimagining Public Safety Tier I items.

### **Ongoing Engagement**

While in 2020, a collaborative strategy was set in motion, drawing on the expertise of multiple city departments, as well as the City Auditor, to ensure alignment with the City Council directives, this collaborative approach has remained. In ongoing efforts to maintain transparency and foster trust, the City's team has held public forums, presented City Manager comments, and issued progress memos to the City Council and the community (See Companion Appendix B, pp. 1899-2285 for City Manager's Reimagining Public Safety Off-Agenda Memos).

### **Deliverables & Status Update**

Based on the recommendations listed in the omnibus package, **Phase I** of the Reimagining Public Safety Initiative, directed by City Leadership, consisted of numerous elements. The following pages provide a high-level overview of the Phase I recommendations and status updates. Additionally, the following legend offers an overview of the key Reimagining Public Safety departments leading the implementation of these priority initiatives. It is crucial to emphasize that this initiative is a city-wide effort, reliant on the active involvement of a variety of city staff and community-based subject matter experts throughout its phased implementation. This team is uniquely situated to continue accomplishing this work. Their dedication, passion and leadership around this work is truly exceptional.

Lastly, please refer to the **Companion Appendix**<sup>1</sup> online for a full scope of archival documentation related our efforts; the **Abbreviated Appendix** includes new items introduced.

Reimagining Public Safety Deliverable Leads		
Color Code	Lead Department	
Grey	City Manager's Office (CMO)	
Yellow	Health Housing and Community Services (HHCS)	
Blue	Police	
Red	Fire	
Green	Public Works	
Orange	City Auditor's Office	
Purple	City Attorney's Office (CAO)	



https://berkeleyca.gov/your-government/boardscommissions/reimagining-public-safety-task-force

# REIMAGINE

## Page 17 of 151 PHASE I DELIVERABLES

Health, Housing, and Commu	ealth, Housing, and Community Services-led Deliverables		
Deliverable Recommendation		Status Update	
Specialized Care Unit (SCU) Development	Adopt the report, "City of Berkeley Specialized Care Unit Crisis Response Recommendations by Resource Development Associates" and implement the pilot Specialized Care Unit (SCU).	<b>Complete.</b> HHCS worked extensively with RDA, the Reimagining Public Safety Taskforce, the SCU Steering Committee, and other key community stakeholders in the Specialized Care Unit <i>development</i> process. The <u>Specialized Care Unit Response</u> <u>Recommendations</u> were shared with the City Council on March, 10, 2022 (See Companion Appendix E).	
(Phase 1) Community Crisis Response (CCR) Bridge Services	Implement the Community Crisis Response (CCR) services while the Specialized Care Unit is piloted and reaches full operations.	In Progress. Contracts with Alameda County Network of Mental Health Clients (Berkeley Drop-in Center), Options Recovery, and Women's Daytime Drop-in Center renewed/amended.	
Gender Violence Recommendations	Implement recommendations from the Reimagining Task Force relating to Gender Violence, LGBTQIA and PEERS as feasible.	In Progress. HHCS has hired a Community Services Specialist II to support with implementing these recommendations and preliminary steps of research are underway.	

2	Fire-led Deliverable		
5	Deliverable	Recommendation	Status Update
1	Priority Dispatch	Continue development and implementation of prioritized	In Progress. Federal Engineering, Inc. was contracted for the Dispatch Needs
	Development	dispatch, request staff return with a recommended plan.	Assessment, a second opinion with another industry expert is underway.
	the second se	and the second sec	

City Manager's Office-led Deliverables			
	Deliverable	Recommendation	Status Update
	Community/Consultant Engagement Process	Engaging a qualified firm(s) or individual(s) to lead a robust, inclusive, and transparent community engagement process with the goal of achieving a new and transformative model of positive, equitable and community-centered safety for Berkeley.	<b>Complete.</b> The City of Berkeley engaged with several key community stakeholders and field experts in the Reimagining Public Safety process. Recommendations shared include: the <u>SCU Response Recommendation</u> , <u>Reimagining Public Safety Taskforce Recommendations</u> (shared March 10, 2022), and <u>City Manager's Report and Recommendations</u> (shared April 21, 2022) (See Companion Appendix A).
	Alternative Response Implementation Plan	Develop an implementation plan to expand alternative response from civilian responders beyond the proposed pilot for SCU for other low-level calls that includes, but is not limited to:       To Be Initiated Preliminary steps of response	
	Violence Intervention Program (GVP/Ceasefire)	Fully implement the Ceasefire Violence Intervention Program.	In Progress. Gun Violence Prevention analysis has been completed, the Assistant to the City Manager is outlining preliminary next steps for implementation.

# IMPROVE

## Page 18 of 151 PHASE I DELIVERABLES

City Auditor-led Deliverable		
Deliverable	Recommendation	Status Update
City Auditor Analysis	Have the City Auditor perform an analysis of City's emergency 9- I-I calls-for service and responses, as well as analysis of the Berkeley Police Department's (BPD) budget.	<b>Complete</b> . The City Auditor Completed their report, <u>Data Analysis of the City of</u> <u>Berkeley's Police Response</u> , July 2, 2021 (See Companion Appendix A, pp. 521- 600).

Public Works-led Deliverables		
Deliverable	Recommendation	Status Update
Berkeley Department of Transportation (BerkDOT) Development	Pursuing the creation of a Berkeley Department of Transportation ("BerkDoT") to ensure a racial justice lens in traffic enforcement and the development of transportation policy, programs and infrastructure, and identify and implement approaches to reduce and/or eliminate the practice of pretextual stops based on minor traffic violations.	In Progress. While the City Manager's Office Public Works Department continues to work with stakeholders and constituents in the BerkDOT <i>development</i> process, progress has been slow, especially concerning legislative matters. For instance, the California Senate Bill 50 supporting civilian traffic enforcement was declined on September 14, 2023. Additionally, since Berkeley is not included in the Assembly Bill 645, introducing a Speed Safety System Pilot Program locally would require separate legislation.
Crossing Guards Transition	Transition crossing guards from BPD to Public Works until a Department of Transportation is developed.	<b>Complete.</b> Transition of crossing guards from BPD to Public Works until a Department of Transportation is developed is completed. Additionally, Public Works planning capacity has been expanded to include collision analysis.
Transportation Functions Consolidation	Continue consolidating transportation functions as recommended by staff.	In Progress. Continued efforts are underway.

Police-led Deliverable(s)		
Deliverable	Recommendation	Status Update
Fair and Impartial Policing Recommendations	Complete the implementation of Fair and Impartial Policing (FIP) Recommendations.	In Progress. Following the approval of the 14 Fair and Impartial Policing recommendations, the Berkeley Police Department has fully implemented 13 of them and has hired a consultant to fulfill the remaining recommendation.
Auditor Recommendations	Complete Auditor Recommendations on overtime and calls for service.	<b>Complete.</b> The Berkeley Police Department initiated efforts to implement recommendations. Progress updates have been communicated to council and the community via memos and information reports (See Companion Appendix S, pp. 3246-3257 for latest update).

City Attorney-led Deliverable		
Deliverable	Recommendation	Status Update
Litigation Analysis	Analyzing litigation outcomes and exposure for city departments in order to guide the creation of City policy to reduce the impact of settlements on the General Fund.	<b>In Progress.</b> The City Attorney's Offices continues to partner with departments on all Reimagining Public Safety-related efforts.

# **Progress Overview**

## Phase 2

# Continued Analysis and Implementation

The Reimagining Public Safety initiative stands as a pivotal project, dedicated to transforming public safety in an equitable and communitycentered way; this initiative involves a comprehensive and inclusive process that unfolds in three main phases:

- I. Phase I (2020-2022) Community Process and Research
- 2. Phase 2 (2022-2024) Continued Analysis and Implementation
- 3. Phase 3 (2024-2026) Continued Implementation and Expansion

Following a community-driven process in Phase I, based on input from community members, the Reimagining Public Safety Task Force, and recommendations from the National Institute for Criminal Justice Reform and other field experts, the City Council developed a framework and direction on Reimagining Public Safety that would lead the city to carry forward it's work into the next phase.

Employing the guiding principles of *Reimagine*, *Improve*, and *Reinvest*, as a framework for the city's efforts, Phase 2 comprises a series of pivotal initiatives and deliverables, including:

- Staffing Investments in the Department of Health, Housing and Community Services (HHCS), Police, Public Works, and the City Manager's Office, to support with implementing the priority recommendations of this initiative;
- Identifying Consultant Costs related to assessments, covering areas such as

dispatch needs, crisis response, staffing and beat structure, as well as the development of BerkDOT; and

• **Community Investments** dedicated to strengthening community resilience through: violence prevention initiatives, engagement programs and mental health services, and providing support for individuals affected by gender-based violence, among other programmatic elements.

### Partnerships & Collaborations

As the City of Berkeley progresses through Phase 2 of the Reimagining Public Safety initiative, the City staff leading this work have diligently carried forward the groundwork established in Phase 1. During this phase, an integrated and interdepartmental approach has remained a cornerstone of the City's efforts. This approach ensures that departments leading the execution of the Reimagining Public Safety deliverables work cohesively and in alignment with the directives set by the City Council. In addition, the City's community-centric process continues to encompass engagement with commissions, boards, committees, ad-hoc groups, and various working groups to strategically inform and guide the work. Preparations are underway to provide a detailed account of the evolving nature of these partnerships as Phase 2 nears conclusion.

## Deliverables and Status Update

The following pages contain tables that offer a summarized overview of the key deliverables associated with the Reimagining Public Safety initiative. These deliverables, as outlined, derive from the phased approach adopted during the City Council meeting on May 5, 2022 (See Companion Appendix C, pp. 2290-2298 for outline of phased approach and deliverables).

#### Page 20 of 151

#### EXECUTIVE SUMMARY

Subsequently, beginning on page 23, the "Priority Reimagining Public Safety Initiatives" section offers a detailed account of each department's specific actions and their current status. Through this structure, the City team leading this work aims to clearly communicate both the individual steps taken by departments and the broader progress made in Berkeley's efforts to reimagine public safety.



## Page 21 of 151 PHASE 2 DELIVERABLES

REIMAGINE

# STAFFING INVESTMENTS

City Manager's Office-led Deliv	City Manager's Office-led Deliverables		
Deliverable Recommendation		Status Update	
Assistant to the City Manager Reimagining Project Coordinator	The responsibilities of project management have fallen under Deputy City Manager, with part-time support from a Management Analyst. To effectively coordinate the ongoing work, a full-time senior level staff person is required.	In Progress. This position was successfully filled on August 21, 2023. The Assistant to the City Manager will continue to support and report out on the city's Reimagining efforts.	
Office of Equity (DEI Officer and Assistant) The development of the Office of Equity should reflect the recommendation from the Task Force. Particular attention from the Office of Equity stolanguage access.		In Progress. The individual appointed to the DEI Officer role is anticipated to commence their duties on November 27, 2023.	
Grant Assistance	Recommended by City Manager to access grant funds to support reimagining efforts and other programs.	In Progress. The city is currently engaged with California Consulting LLC. for grant writing support and coordinated efforts; FY 23 funding carryover request for AA0#1.	

Health Housing and Community Services-led Deliverables		
Deliverable	Recommendation	Status Update
(Phase I) SCU Implementation	Adopt the report, "City of Berkeley Specialized Care Unit Crisis Response Recommendations by Resource Development Associates" and implement the pilot Specialized Care Unit (SCU)	In Progress. Contract with Bonita House initiated; SCU continues to hire and train staff to build to 24/7 operations.

Police-led Deliverables		
Deliverable	Recommendation	Status Update
(Phase I) Fair and Impartial Policing Implementation	Recommendation to implement and prioritize FIP and continue to support employee training and professional development.	In Progress. 13 of the 14 Task force recommendations have been implemented; BPD will continue to support and fulfill officer training needs through Fiscal Year 2025.
Wellness Funding	Continue to support employee health and wellness.	In Progress. Continued partnerships and efforts towards BPD Wellness Practices for officers are underway.
Staffing (CSO & Dispatcher)	Launch a pilot Community Services Officer unit using Police salary savings. Positions would be project based for two-years. Evaluate pilot after two-year period to align with the FY 25-26 Budget Process and determine the appropriate location of the CSO unit within a new Public Safety Department and the role for other non-sworn responders.	In Progress. Recruitment is underway, current applicants are being assessed for candidacy.

## Page 22 of 151 PHASE 2 DELIVERABLES

# STAFFING INVESTMENTS

Public Works-led Deliverables			
Deliverable	Recommendation	Status Update	
Vision Zero Coordinator (Collision Analysis)	Approve a new Vision Zero staff position in Public Works' Division of Transportation to conduct collision analysis. This will promote the City's Vision Zero approach by boosting the City's capacity to analyze collision data collected by the Police Department.	In Progress. This position was successfully filled October 2023. The Associate Planner will continue to support and report out on Vision Zero as it relates to Reimagining effort	

# **CONSULTANT COSTS**

Public Works-led Deliverables			
Deliverable	Recommendation	Status Update	
(Phase I) BerkDOT	Continue BerkDOT process to plan for a civilian traffic enforcement unit, both by informing the content of state law changes to enable such a unit, and by	In Progress. Efforts related to BerkDOT design are in	
Development	developing two implementation plans: I) if state law changes to accommodate, and 2) if state law does not change.	preliminary stages; funding deferred for AA0#1 review.	

	Health Housing and Community Services-led Deliverables			
6	Deliverable	Recommendation	Status Update	
-		Rehavioral Health, Crisis Response, and Crisis, related Services Needs and Capacity	In Progress. Existing contract for SCU program evaluation is	
	Crisis Needs Assessment	Behavioral Health, Crisis Response, and Crisis-related Services Needs and Capacity Assessments	amended to add a scope of work for RDA to conduct the	2
		- sessinents	crisis needs assessment; work is underway.	1

Police-led Deliverables		
Deliverable	Recommendation	Status Update
Staffing Assessment	Analysis of BPD Staffing and Beat Structure.	In Progress. Contract with Citygate for Staffing Assessment; preliminary stages of data collection underway.



## Page 23 of 151 PHASE 2 DELIVERABLES

# **CONSULTANT COSTS**

2	ity Manager's Office-led Deliverables		
	Deliverable	Recommendation	Status Update
	Transportation Fines/Fees	Review Municipal Code for proposed changes to increase equity and racial justice in City's transportation fines and fees, and explore the civilianization of the municipal code.	<b>To Be Initiated.</b> This deliverable has yet to be implemented; <b>funding deferred for AA0#1 review.</b>
-	Department of Community Safety	Support an organizational design process to create an umbrella Department of Community Safety.	<b>To Be Initiated.</b> Efforts related to Department of Community Safety design are in preliminary stages; <b>funding</b> <b>deferred for AA0#I review.</b>

Fire-led Deliverables		
Deliverable	Recommendation	Status Update
(Phase 1) Dispatch Needs Assessment (DNA) & Implementation	Consulting costs requested by City Manager to support continued analysis of prioritized dispatch and development of an implementation plan.	<b>In Progress.</b> Stage 1 of DNA is well underway, a second opinion will be initiated with an additional vendor.

# **COMMUNITY INVESTMENTS**

### **VIOLENCE PREVENTION**

Health Housing and Community Services-led Deliverables		
Deliverable	Recommendation	Status Update
Violence Prevention and Youth Services	Community investments for violence prevention/services programs (McGee Ave. Baptist Church and Berkeley Youth Alternatives).	In Progress. Funds have been allocated to CBOs.

City Manager's Office-led Deliverables		
Deliverable	Recommendation	Status Update
(Phasel) Gun Violence		In Progress. Preliminary analysis of Gun Violence
Prevention (Ceasefire)	Fully implement the Ceasefire violence intervention program.	Prevention Programs complete; FY 23 funding carryover
Development		request for AA0#1.

## Page 24 of 151 PHASE 2 DELIVERABLES

# **COMMUNITY INVESTMENTS**

### **ALTERNATIVES TO SANCTIONS/FINES**

REIMAGINE

Public Works-led Deliverables			
Deliverable	Recommendation	Status Update	
Expand Downtown Streets Teams (DST)	Expand Downtown Streets Team (DST) as placement for <i>low-level violations</i> (e.g. vehicular camping/parking and sidewalk ordinance infractions).	In Progress. A contract with DST has been renewed and it has been expanded to cover additional areas; however, for the specific work to place low-level violators; funding deferred for AA0#I review.	
Alternatives to Sanctions/Fines Hearing Officer	Expand hearing officer resources in the City Manager's Office to provide alternative referrals to community service and social services for <i>parking and other infractions</i> .	In Progress. Resources in Public Works have been expanded to support these efforts; alternatives to sanctions and fines to be initiated; funding deferred for AA0#I review.	

## **COMMUNITY MENTAL HEALTH, BEHAVIORAL AND CRISIS RESPONSE**

Health Housing and Community Services-led Deliverables			
Deliverable	Recommendation	Status Update	
	Implement the Community Crisis Response (CCR) services while Specialized Care Unit ramps up.	In Progress. Contracts with Alameda County Network of Mental Health Clients (Berkeley Drop-in Center), Options Recovery, and Women's Daytime Drop-in Center renewed/amended.	
Youth Peers Mental Health Response	Touth Peers Mental Health Response is retained as proposed by the Berkeley High School student-led plan for mental health services	In Progress. Contract with BUSD initiated; wellness center work is underway with a soft launch of the new center in winter 2024.	

Trank Hitt - 1000

Page 25 of 151

# IMPROVE

# PHASE 2 DELIVERABLES

# **COMMUNITY INVESTMENTS**

## **RESPITE FROM GENDER VIOLENCE**

Health Housing and Community Services-led Deliverables			
Deliverable	Recommendation	Status Update	
Respite from Gender Violence	Provide services and housing leads for victims of gender violence. Request staff to work with county partners and CBOs to map the system, identify gaps, recommend how to fill them.	In Progress. Community Services Specialist II hired with preliminary steps of system mapping underway.	

## LANGUAGE EQUITY

Deliverable	Recommendation	Status Update
Language Equity	Publish victim resources in plain language and in multiple languages.	To Be Initiated. Efforts related to Language Equity are in preliminary stages, the Assistant to the City Manager will partner with HHCS on implementation; FY 23 funding carryover request for AA0#1.

# **Considerations**

In the process of Reimagining Public Safety, Berkeley is faced with a series of interconnected challenges that could shape the trajectory, efficacy, and timeline of implementation. Understanding and addressing these considerations is imperative to ensure that efforts are not only transformative but also compliant, sustainable, and resilient to potential challenges.

# Staffing Vacancies and Attrition

From 2018 to 2022, the City of Berkeley observed a concerning trend in attrition, with departures surpassing hires. According to the City Auditors report, by October 2022, the city of Berkeley's vacancy rate was 19%, ranking it as the second highest in the Bay Area (See Companion Appendix U, pp. 3271-3275 for report). This staffing challenge has had tangible impacts on service delivery, and poses significant challenges, especially as the City staff strive to successfully implement the Reimagining Public Safety initiative.

Reduced staffing has had a pronounced impact on various city services. Confronting these challenges, several departments have had to adjust operations and manage costs. Furthermore, attrition has led to substantial loss of institutional knowledge. With that said, in the city's continued progression toward the Reimagining Public Safety initiative, it is crucial to have a stable and committed workforce to drive these transformative changes. This approach is essential to align with the City Council's established timeframe, scope, and budgetary parameters. Ultimately, the staffing challenges in key departments may have ripple effects on the City of Berkeley's broader public safety objectives, emphasizing the interconnectedness of city services and the

urgency to address these staffing concerns holistically, such as through the Employer of Choice (EOC) initiative (See Companion Appendix V, pp. 3328-3361 for EOC supporting documentation).

# **Regulatory Compliance**

As the City of Berkeley moves forward with its initiatives, particularly in developing the Berkeley Department of Transportation (BerkDOT), the City must adhere to regulatory frameworks.

- Local Adherence: Compliance with City of Berkeley's specific ordinances and by-laws is crucial. These local guidelines dictate the foundation and operation of city departments, ensuring that efforts remain consistent with established standards.
- State-Level Conformity: Navigating the intricacies of California's regulatory landscape is essential. For example while the <u>California SB-50 Bill</u>, which supported civilian traffic enforcement, was not approved as of September 14, 2023, it serves as a significant legislative consideration. It is imperative that the City stay updated on these legislative developments and align, or adjust, our strategies accordingly to ensure legal compliance.
- Federal Standards: The City's initiatives must meet the expectations set by federal entities, including the United States Department of Transportation and related federal mandates in the realms of public safety and transportation. This ensures eligibility for federal grants and maintains the integrity of potential national partnerships.

We will rely on the City Attorney's Office to ensure that the initiatives associated with these efforts comply with federal, state, and local laws, regulations, and statutes.

## **Ongoing Funding**

In the context of Reimagining Public Safety, it is important to underscore the fiscal parameters under which this effort is operating. The City of Berkeley has allocated budgetary support specifically for Fiscal Years 2023 and 2024, with the anticipation of supplying recommendations for the next budgetary cycle by May 2024 (See Companion Appendix C, pp. 2290-2298 and Appendix T, pp. 3259-3264).

 Implementation Delays: Due to delays in rolling out select deliverables, there is a potential challenge ahead. By the time budgetary recommendations are presented to the City Council in May 2024, some Reimagining-related initiatives may still be in the early stages of implementation. This early phase could complicate accurate evaluations of their financial implications and longterm feasibility.  Grant Funding: While external grant funding is being pursued to execute some of the deliverables, the nature of such funding is inherently uncertain. Grants, whether from foundations or government sources, are highly competitive, often involving lengthy decision-making processes. As a result, and there is no guarantee of securing them for intended purposes.

## Implementation Timeline

While the Reimagining Public Safety initiative has set ambitious goals, the full realization of these objectives and deliverables may span an extended timeframe. Estimations project a timeline of 3-5 years for the complete roll-out of all items. However, it is paramount to consider that legislative progress and other unforeseen factors could extend this period. Furthermore, regular analysis is vital to understand and ascertain the effectiveness of these implemented initiatives. To ensure accurate assessment, it is crucial to allow enough time for initiatives and measures to take effect. The timeline and phased approach presented, while informed and deliberate, should be viewed as a dynamic structure.

# **Next Steps**

As the City advances efforts towards the Reimagining Public Safety initiative, continuing to strategically navigate evolving challenges such as staffing vacancies, legislative considerations, and budgetary constraints will remain a priority, with a proactive and solution-oriented approach. City leaders, in conjunction with Human Resources, are diligently working to address staffing concerns. Concurrently, the City Manager's Office and Public Works Department is engaged with relevant legislative entities to further the BerkDOT agenda. And lastly, the City staff and Council will make budgetary decisions during the AAO#1 (First Amendment Annual Appropriations Ordinance) process scheduled for mid-December. In this process, the City Council will consider re-appropriation of unspent Fiscal Year (FY) 2023 funds and deferred items into FY 24, informing the development of FY 25-26 Biennial Budget.

The City Manager's Office, alongside the departments spearheading this work, will plan to deliver the next progress update on Reimagining Public Safety by Spring 2024, which will provide further insights into both accomplishments and challenges. In line with these efforts, the City expects to continue to cultivate a community-centered approach as initiatives are designed, implemented, and assessed with principles of compassion, equity, and democracy at the forefront.

Page 28 of 151



# **Priority Reimagining Public Safety Initiatives**

This section offers a concise overview of Berkeley's work towards Reimagining Public Safety, highlighting key milestones and the city's commitment to creating an equitable and effective model for all residents.

# **Overview**

Building upon the summaries outlined in the earlier sections for Phases I and II, this part of the report delves deeper, offering an expanded view of the City's ongoing endeavors. It will detail the unique challenges and considerations associated with each deliverable, laying out forthcoming steps and associated timelines. Further corroborative details can be found in the report's companion appendix.

As mentioned in the Executive Summary, while the City presses forward in efforts to reimagine public safety, it is pivotal to acknowledge certain roadblocks. Some initiatives have faced delays, primarily attributed to staffing constraints and temporary deferral of resources. It is the City's duty and responsibility to ensure transparency and clear communication regarding all facets of this initiative, including both achievements and challenges encountered.

It is vital to recognize that, while there are further milestones to attain, real change is a continuous process. The City of Berkeley remains deeply invested in this essential work and its impactful journey ahead. This work, grounded in community, is not just an obligation but a privilege, and it remains central to Berkeley's shared vision of a safer, more inclusive city.



# STAFFING INVESTMENTS

# **REIMAGINING PUBLIC SAFETY PROJECT COORDINATOR**

**Department Lead: City Manager's Office** 

Status Update: In Progress

#### **Overview:**

The City recognized the need for dedicated leadership to support the multi-departmental responsibilities of the Reimagining Public Safety initiative. This requirement led to the creation of the role of Assistant to the City Manager as a Reimagining Public Safety Project Coordinator. Previously, such responsibilities were managed by the Deputy City Manager with support from a Management Analyst. Given the extensive scope of the initiative, this appointment became an essential need and priority. *This position was successfully filled on August 21, 2023*.

Since assuming the position, the Assistant to the City Manager has engaged with pivotal departments including Police, Fire, Health Housing and Community Services, and Public Works. To streamline the reporting and documentation process, the Assistant to the City Manager has worked collaboratively with these departments to craft the Reimagining Public Safety Coordination Plan (See Abbreviated Appendix D, pp. 2477-2485 for RPS Coordination Plan). This plan serves as an essential roadmap, aiming to efficiently manage resources, bolster communication, and ensure methodical progress towards a new public safety paradigm.

RPS Phase	Timeline	Milestone
Phase 2 (2022-2024)	August 2023	Assistant to the City Manager hired.
		Reimagining Public Safety Coordination plan created and a Reimagining Public Safety status report is underway.
	Anticipated	Reimagining Public Safety presentation to the City Council (December 5, 2023).
		The Assistant to the City Manager, will continue to coordinate and offer support in project management facets of the initiative.

Key Accomplishments and Next Steps:

Considerations:

• **Departmental Coordination and Alignment:** Given the multi-departmental involvement, there's a necessity to ensure seamless coordination among various departments such as Police, Fire, Health Housing and Community Services, and Public Works. With city-wide staffing shortages and competing priorities, proper resource management becomes critical to maintain

momentum and efficiency. With this in mind, achieving consistent alignment and understanding among the core departmental team leading this work is essential.

### **Ongoing Timelines:**

• **Fall 2023 – ongoing:** The Assistant to the City Manager, in their capacity as the Reimagining Public Safety Project Coordinator, will continue to project manage and offer support in various facets of the initiative. Their role will be pivotal ensuring seamless progression and implementation of all endeavors associated with Reimagining Public Safety. They will continue to collaborate cross-departmentally to report back to the City Council with updates on the initiative's progress in Spring 2024.

# **DIVERSITY, EQUITY, AND INCLUSION (DEI) OFFICER**

Department Lead: City Manager's Office

### Status Update: In Progress

#### **Overview:**

Endorsed by the City Council, Reimagining Public Safety Task Force, the City Manager's Office championed the establishment of a DEI Officer position, as part of **Phase 2** implementation. Situated within the City Manager's Office, the DEI Officer will helm the Diversity, Equity, and Inclusion Division. The primary vision guiding the Diversity, Equity, and Inclusion Division is to centralize and embed equity and justice practices within the City's infrastructure. By adopting this approach, the City aspires to not only address present disparities but also to cultivate strong alliances with community organizations. The overarching goal is for City Departments to continue to evolve into entities that are both responsive and truly accountable to the diverse communities they serve.

The DEI Officer's responsibilities will encompass overseeing the division's multifaceted actives and operations, including but not limited to:

- Strategic Development and Policy Administration: Under the direction of the City Manager, the DEI Officer will lead the creation, planning, and deployment of the DEI Division's strategic objectives. Their responsibility will extend to crafting and endorsing policies and procedures, ensuring they resonate with the City's DEI vision and lay the groundwork for enduring, meaningful change. Central to this role will be the Officer's capability to harmonize divisional activities cross-departmentally, fostering a unified approach to city-wide training and professional advancement.
- Inclusive Visionary Leadership: The DEI Officer will be an integral part of promoting inclusivity within the City. Tasked with the responsibility to collaborate with City and community leadership, the Officer will help align diversity and inclusion initiatives with the City's broader objectives. They are expected to facilitate strategic planning in areas of diversity and inclusion and periodically engage in evaluations through surveys. The aim is to collaboratively develop and implement strategies that reflect the City's mission, vision, and goals, ensuring that Berkeley continues its commitment to being an inclusive and equitable community.

RPS Phase	Timeline	Milestone
		DEI Officer Hired. The individual appointed to the DEI Officer role is anticipated to commence their duties on November 27, 2023.
Phase 2 (2022-2024)	Anticipated Fall 2023 – ongoing	Onboarding of DEI Officer and preliminary planning of DEI strategic plan. Hiring of DEI Administrative Assistant. Next steps would likely include onboarding and familiarization with the city's current DEI landscape and getting acquainted with the City's structure and key personnel in order to begin building a strategic DEI plan.

Key Accomplishments and Next Steps:

#### **Considerations:**

- **Definition and Scope, and Sustainability:** Navigating the evolving landscape of DEI requires the city of Berkeley to maintain a clear, shared understanding of its significance. Ensuring the that City's DEI vision remains aligned with evolving norms and values while planning for long-term sustainable impact. This overarching consideration encompasses understanding DEI, implementing initiatives, and working towards continuity.
- Inter-departmental Collaboration and Resource Allocation: Effective DEI integration hinges on seamless collaboration between various city departments. It is essential to strike a balance between promoting DEI principles and other citywide priorities, which can pose challenges in terms of communication, coordination, and the optimal allocation of resources.
- **Community Trust, Engagement, and Evaluation Metrics:** Building and retaining community trust is vital for the success of DEI efforts. This involves effective communication and the establishment of clear metrics to evaluate the effectiveness of DEI efforts and implementation.

#### **Ongoing Timelines:**

• **Fall 2023 – ongoing:** The individual appointed to the DEI Officer role is anticipated to commence their duties on November 27, 2023. The City Manager's Office anticipates next steps would likely include onboarding and familiarization with the city's current DEI landscape and getting acquainted with the City's structure and key personnel in order to begin building a strategic DEI plan and hiring the DEI Administrative Assistant to support this implementation.

# **GRANT ASSISTANCE**

**Department Lead: City Manager's Office** 

Status Update: In Progress (FY 23 carryover request to AAO#1)

**Overview:** 

In **Phase 2** of the Reimagining Public Safety initiative, the City Council approved an allocation of \$100,000 for fiscal years 2023 and 2024. This funding aims to bolster the longevity and sustainability of the City's commitment to Reimagining Public Safety. In 2024, the City of Berkeley has engaged California Consulting, LLC to enhance grant application capabilities (See Companion Appendix R, pp. 3241-3244 for California Consulting Contract and Scope of Services). In the pursuit of a more comprehensive Reimagining Public Safety initiative, the City of Berkeley has turned its attention to opportunities that not only address immediate safety concerns but also contribute to the overall wellbeing and enhancement of community spaces.

Among the state and federal grants pursued, notable prospective state funders include the <u>Community</u> <u>Resilience Centers Program</u><sup>2</sup> (CRC) and the CalTrans <u>Clean California Local Grant Program</u><sup>3</sup>. The CRC aims to fund facilities that serve as community safe havens during climate adversities, offering shelter and vital resources during challenges such as extreme heat or poor air quality events. The Clean California program is devised to channel funds into local communities, aiming to beautify and uplift local streets, tribal lands, parks, pathways and transit centers. Equally important, the Clean California program is committed to advancing equity, promoting public health, strengthening cultural connections, and enhancing community place making.

Significant Federal grant applications include the <u>PROTECT Discretionary Grant Program</u><sup>4</sup> and <u>Reconnecting Communities and Neighborhoods (RCN) Program</u><sup>5</sup>. The PROTECT program's vision revolves around bolstering the resilience of transportation infrastructure against the impending climate crisis. The primary objective of the PROTECT program is not only to ensure resilient transportation infrastructure but also to promote equity by safeguarding disadvantaged communities, who often bear the brunt of natural hazards. The RCN program holds significant alignment with the Reimagining Public Safety objectives as one of its priorities. It emphasizes the advancement of disadvantaged communities, broadens access to essential services such as jobs, education, healthcare, food, and recreation, and underscores the importance of equitable development and community restoration. Additionally, a key focus is on bridging community divides by tackling transportation facilities that impede connectivity, ensuring that mobility, access, and economic development are unobstructed.

Unspent funds (\$100,000) from Fiscal Year 2023 have been requested for carryover to FY 2024 as part of AA0#1. The Assistant to the City Manager will collaborate cross-departmentally to pinpoint grant opportunities that align with objectives of the Reimagining Public Safety initiative.

<sup>&</sup>lt;sup>2</sup> <u>https://sgc.ca.gov/programs/community-resilience-centers/</u>

<sup>&</sup>lt;sup>3</sup> <u>https://cleancalifornia.dot.ca.gov/local-grant-program</u>

<sup>&</sup>lt;sup>4</sup> grants.gov/search-results-detail/347585

<sup>&</sup>lt;sup>5</sup> <u>https://www.transportation.gov/grants/rcnprogram</u>

RPS Phase	Timeline	Milestone
Phase 2 (2022-2024)	Summer –	Contract with California Consulting, LLC has been initiated. Seven grant applications were submitted under the direction of Parks, Recreation and Waterfront Department.
		The Reimagining Public Safety Project Coordinator will manage continued efforts in grant identification, application, and management.

Key Accomplishments and Next Steps:

**Considerations:** 

• **Grant Alignment and Coordination:** Grants from state, federal, and local sources come with varied criteria. Balancing Berkeley's Reimagining Public Safety goals with these diverse requirements demands precise tailoring of applications, ensuring both alignment with grant specifics and adherence to overarching Reimagining Public Safety objectives. In addition to this, inter-departmental collaboration introduces considerations for streamlined processes.

**Ongoing Timelines:** 

• **Fall 2023 – ongoing:** Unspent funds (\$100,000) from Fiscal Year 2023 have been requested for carryover to FY 2024 as part of AA0#1. The Assistant to the City Manager will collaborate cross-departmentally to pinpoint grant opportunities that align with objectives of the Reimagining Public Safety initiative.



# SPECIALIZED CARE UNIT IMPLEMENTATION

#### Department Lead: Health, Housing and Community Services Department

#### Status Update: In Progress

#### **Overview:**

In part of the Mayor's <u>phased approach</u> to Reimagining Public Safety, **Phase I** work primarily focused on extensive community engagement and research to create recommendations for a Berkeley-specific crisis response model. To ensure that the design of the Specialized Care Unit (SCU) model was aligned with community expectations, Health, Housing, and Community Services created a Steering Committee that includes representatives from the Mental Health Commission, Berkeley Community Safety Coalition, and community service providers, as well as staff from the City's HHCS and the Fire Departments, to provide guidance on SCU design and implementation. In addition, the City contracted with Resource Development Associates (RDA), to conduct research on non-police crisis response models, lead the community engagement process with guidance from the Steering Committee, and make recommendations for a SCU model for Berkeley (See Companion Appendix E, pp. 2487-2496 for RDA Contract). RDA's final report includes 25 recommendations for implementing a successful Specialized Care Unit in Berkeley (See Companion Appendix E, page pp. 2497-2701 for RDA reports). The Steering Committee analyzed and further refined these recommendations, laying the groundwork to move forward with a SCU pilot program.

At the beginning of 2022, to bolster these initiatives, HHCS brought on board several key staff, including a Senior Management Analyst, dedicated to aiding the implementation of the SCU as well as the Community Crisis Response ("Bridge Services") programs. To support these Bridge Services, the City contracted with Options Recovery Services, Peer Wellness Collective (formerly Alameda County Network for Mental Health Clients), and Women's Daytime Drop-In Center to provide a variety of services for vulnerable community members who experience mental health and substance use crises. These programs helped to support the continued need for community crisis support while the City worked toward implementation of the Specialized Care Unit.

In December, 2022, after a competitive Request for Proposal process, Bonita House, Inc. was selected to be the Specialized Care Unit provider. (See Companion Appendix F, pp. 2703-2785 for Bonita House/SCU Contract). In 2023, Bonita House hired and trained initial SCU staff and worked collaboratively with the City and the SCU Steering Committee to ensure the program is implemented in alignment with the recommendations from RDA and Steering Committee. On September 5, 2023, the SCU began providing services to the Berkeley community and currently operates daily from 6 am to 4 pm. Bonita House continues to hire and train staff to ramp-up to full 24/7 operations.

The SCU pilot program is supported by grant funding from the American Rescue Plan Act, California Department of Health Care Services (Crisis Care Mobile Units program), and Mental Health Services Act funding. The full budget breakdown of the SCU contract can be found in Companion Appendix F, pp. 2714-2717.

RPS Phase	Timeline	Milestone
Phase I (2020-2022)	December 2020	SCU Steering Committee Formed.
	January 2021	Contract with RDA for research, community-engagement, and SCU design.
	March 2022	RDA Completes Report & Presents to Council.
	May 2022	City Council informed of Reimagining Public Safety Framework for SCU design.
Phase 2 (2022-2024)	December 2022	Contract with Bonita House for SCU Implementation.
	January 2023 – ongoing	SCU staff are hired and trained; Systems for implementation are developed.
	February 2023 – Ongoing	HHCS hosts Community Dialogues to provide updates on SCU development and implementation. Community listserv begins to provide program-specific updates.
	September 2023	SCU soft launch begins; SCU team begins providing daily services from 6am to 4pm in mid-September. Outreach materials are distributed throughout the community.
	Anticipated October 2023 - ongoing	The SCU will continue to hire and train staff to build toward 24/7 operations. Additionally, HHCS and Bonita House have initiated conversations about using a MediCal billing model to contribute to longer term program costs.

#### Key Accomplishments and Next Steps:

#### **Considerations:**

- Scaling Up: The SCU continues to operate in a ramp-up state as Bonita House continues to hire and train staff for the program. As staff are hired and trained, they can start providing services in the field. The SCU will continue to expand their hours, as staffing allows, to operate a 24/7 non-police response to mental health and substance use crises. The City of Berkeley continues to work on receiving City-purchased vehicles for SCU operations, which are currently being customized for SCU operations.
- **Grants and Long-term Funding:** As grant funding is of a limited-term nature, HHCS is actively pursuing additional funding opportunities to sustain and improve the SCU over time.

#### **Ongoing Timeline:**

• **Fall 2023 – ongoing:** The SCU will continue to hire and train staff to build toward 24/7 operations. Additionally, HHCS and Bonita House have started initial conversations about using a MediCal billing model to contribute to longer term program costs.

#### **STAFFING POSITIONS (PILOT RPS COMMUNITY SERVICE OFFICERS & DISPATCHERS)**

#### **Department Lead: Police**

#### Status Update: In Progress

#### **Overview:**

In part of the **Phase 2** implementation, funding was allocated for Fiscal Years 2023 and 2024 by City Council to introduce a temporary two-year pilot program of additional Community Service Officers and Public Safety Dispatchers. City Council directives included an evaluation of the pilot after the two-year period to align with the FY 25-26 Budget Process and determine the appropriate location of the CSO unit within a new Public Safety Department and the role for other non-sworn responders.

The Mayor and City Council approved the Recruiting and Retention Incentive Program (RRIP) for the Berkeley Police Department (BPD). The City has intensified recruitment efforts across the department to address staffing vacancies. These efforts include the approved RPS-designated positions: 8 Public Safety Dispatcher II, I Public Safety Dispatch Supervisor, 6 Community Service Officers (CSO), and I Community Service Officer Supervisor. The CSO positions are temporary and were budgeted for 3 years starting July I, 2022. We are currently in the 3rd month of year 2, and any new hires must be told the position ends June 30, 2025. Previous candidates have declined the job offer because of the temporary status.

The Berkeley Police Department's recent Community Service Officer recruitment drive concluded on September 18, 2023 and saw a marked increase in interest attracting 138 CSO applicants – nearly double the previous year's count. The subsequent evaluation, involving written and physical tests, is scheduled for October 21, 2023. It is important to acknowledge that in previous evaluations, several candidates faced challenges in clearing one or both tests. Given the increased applicant pool this year, Berkeley PD remains optimistic about securing a larger number of qualified candidates.

<b>RPS</b> Phase	Timeline	Milestone
	Summer – Fall 2022	RPS funding allocation of approximated ~\$2.5 million for pilot program. BPD Recruitment Cycle commenced.
	July 2023	Contract with Citygate for BPD Staffing Assessment.
Phase 2	August 2023	Recruiting and Retention Incentive Program.
(2022-2024)	Anticipated Summer – Fall 2023	BPD Recruitment Cycle.
	Anticipated October 2023 – ongoing	The Berkeley Police Department is on track to assess approximately 138 CSO applicants in the month of October.

#### **Key Accomplishments and Next Steps:**

#### **Ongoing Timeline:**

• October 2023 – ongoing: The Berkeley Police Department is on track to assess approximately 138 applicants in the month of October and continue efforts to fill these vacancies in 2024, further enhancing BPD's capacity to serve the community.

## FAIR AND IMPARTIAL POLICING

#### **Department Lead: Police**

#### Status Update: In Progress

#### **Overview:**

On February 23, 2021, during a City Council Special Meeting, the recommendations put forth by the Mayor's Fair and Impartial Policing (FIP) Taskforce were directed to the Berkeley Police Department for implementation. Berkeley PD provides quarterly updates to City Council, and has completed 13 of the 14 recommendations to date. These FIP recommendations were introduced during **Phase 1** of the Mayor's strategy for Reimagining Public Safety. The Berkeley Police Department has subsequently facilitated a series of FIP-dedicated training sessions, emphasizing key fair and impartial policing tenets. As Berkeley PD continues to advance the recommendations of the Fair and Impartial Policing Task Force, additional Tier 1 funding of \$100,000 was approved for Fiscal Years 2023 and 2024 for specialized FIP training for Berkeley police officers. This enactment is a part of **Phase 2** in the Mayor's <u>phased</u> approach.

Berkeley PD FIP training also includes Crisis Intervention Team (CIT), LGBTQ, <u>Racial Profiling and Bias</u><sup>6</sup> training offered through the <u>California Commission on Peace Officer Standards and Training</u> (POST)<sup>7</sup>. Furthermore, BPD has mandated the KIND Policing Education Incentive in the newest 2023 – 2025 <u>Berkeley Police Association MOU</u> with the city (See Companion Appendix H, pp. 2799-2801). The KIND Policing Educational Incentive is a first-of-its-kind initiative that promotes the City's policing values while ensuring the availability of robust training for sworn members of BPD in effective policing that is rooted in procedural justice and impartiality, community-oriented, and culturally competent.

Berkeley PD believe these efforts will enable the Department to better serve the community and ensure public safety for all. The Berkeley Police Department will continue to work closely with the City Council and other stakeholders to develop and implement strategies that are effective, equitable, and just. Berkeley PD remains committed to promoting fair and impartial policing practices and fostering trust and mutual respect between the police and the community we serve.

RPS Phase	Timeline	Milestone
Phase I (2020-2022)	June 2020 – March 2021	Community Process for FIP Recommendations Development convened.
	February 2021	Mayor and the City Council pass FIP Recommendations
	August 2021 – ongoing	Berkeley Police has implemented ongoing fair and impartial trainings for its officers.

#### Key Accomplishments and Next Steps:

<sup>&</sup>lt;sup>6</sup> <u>https://catalog.post.ca.gov/SearchResult.aspx?category=Mandates&MAC=9ifKTy12dmPZ5m6b632T9DV8U5Q</u>

<sup>&</sup>lt;sup>7</sup> <u>https://post.ca.gov/</u>

RPS Phase	Timeline	Milestone
Phase 2 (2022-2024)	July 2022 – ongoing	Continued training inclusive of FIP tenets.
	August 2023	The <u>KIND Policing Educational Incentive</u> is a first-of-its-kind initiative that promotes the City's policing values while ensuring the availability of robust training for sworn members of the Berkeley Police Department in effective policing that is rooted in procedural justice and impartiality, community-oriented, and culturally competent.
	October 2023 – ongoing	The Chief of Police submitted an " <u>Update on the Implementation of</u> <u>Fair and Impartial Policing Task Force Recommendations</u> " October 3 2023. Thirteen of the fourteen Task Force recommendations have been implemented and we remain committed to upholding and sustaining these measures (See Companion Appendix G, pp. 2787- 2797).
	Anticipated October 2023 – ongoing	BPD will continue to support and fulfill officer training needs through Fiscal Year 2025. We will have various related CIT, LGBTQ, Bias/Profiling, and FIP-styled training planned for 2024.

#### **Ongoing Timeline:**

• October 2023 – ongoing. The Berkeley Police Department will continue to fulfill officer training needs through Fiscal Year 2025. Berkeley PD will have various related CIT, LGBTQ, Bias/Profiling, and FIP-styled training planned for 2024.



## WELLNESS PRACTICES (CRITICAL INCIDENT STRESS, PEER SUPPORT TEAM, AND EMERGING WELLNESS NEEDS)

#### **Department Lead: Police**

#### Status Update: In Progress

#### **Overview:**

The Berkeley Police Department has built out a suite of wellness and mental health services for staff as outlined in the key accomplishments section. In part of the Reimagining Public Safety Phase 2 directives, the department has utilized the allocated \$50,000 Reimagining Public Safety funds for Crisis Intervention and Critical Incident Stress Management Services. Acknowledging that physical health is intertwined with mental well-being, improvements have been made to BPD's gym facilities, both at the Public Safety Building and the substation. For those officers in need of specialized support, Berkeley PD provided access to an immersive group therapy program designed to provide employees with the ability to recover from traumatic incidents with resilience. In addition to these wellness efforts, we're on the brink of launching a mobile application designed to provide anonymous access to a vast array of health and wellness resources.

#### Key Accomplishments and Next Steps:

RPS Phase	Timeline	Milestone
Phase 2 (2022-2024)	July 2022 – June 2023	<ul> <li>FY 2023 Wellness Efforts Include:</li> <li>Contracted with a local first responder-specific counseling group, Public Safety Family Counseling Group (PSFCG).</li> <li>International Critical Incident Stress Foundation training in Assisting Individuals in Crisis and Group Crisis Intervention<sup>8</sup>.</li> <li>Gym Updates</li> <li>Access to immersive group therapy</li> </ul>
	July 2023 – ongoing	<ul> <li>FY 2024 Wellness Efforts Include:</li> <li>O2X Partnership<sup>9</sup></li> <li>First Responder Wellness Apps &amp; Resources</li> </ul>
	Anticipated October 2023 – ongoing	Continued partnerships and efforts towards BPD Wellness Practices for officers.

#### **Ongoing Timeline:**

• October 2023 – ongoing. The Berkeley Police Department will continue to work with PSFCG to utilize Crisis Intervention and Critical Incident Stress Management Services for the officers through Fiscal Year 2026, in addition to continued wellness offerings. Berkeley PD will have various related CIT, LGBTQ, Bias/Profiling, and FIP styled training planned for 2024.

<sup>&</sup>lt;sup>8</sup> <u>https://icisf.org/individual-crisis-intervention-and-peer-support-group-crisis-intervention/</u>

<sup>&</sup>lt;sup>9</sup> <u>https://www.o2x.com/</u>

## **VISION ZERO PROGRAM COORDINATOR**

#### **Department Lead: Public Works Department**

#### Status Update: In Progress

#### **Overview:**

The Public Works department have successfully hired a Vision Zero Program Coordinator (Associate Planner) in October 2023. This position supports the work of the Vision Zero Program Manager (Senior Planner) which is currently vacant. In line with the eleven high priority action items identified in the <u>Vision Zero Action Plan</u>, the Associate Planner will be supporting with the implementation of the programmatic and capital project delivery elements of Vision Zero. Three of the eleven high priority action items include collision analysis as described in the Reimagining Public Safety initiative. Note the latest <u>Vision Zero Annual Report</u> (2021-2022) (See Companion Appendix I, pp. 2803-2886 for Vision Zero Action Plan and Vision Zero Annual Report). Some of the current program priorities include: supporting the delivery of grant-funded capital traffic safety capital projects on Vision Zero High Injury Streets; reconvening the Vision Zero Coordinating Committee; restarting development and implementation of a Rapid Response program, including: supporting the City's interdepartmental Rapid Response team in understanding the reasons for traffic crashes and restarting development and implementation of a Quick Build program to be able to respond through appropriate traffic safety countermeasures; conducting the three-year update of the Vision Zero Action Plan; and resuming Vision Zero Annual Reports.

RPS Phase	Timeline	Milestone
	October 2023	Vision Zero Program Coordinator (Associate Planner) Hired.
Phase 2 (2022-2024)	Anticipated January 2024 — ongoing	In line with the 11 high priority action items identified in key priorities of the Vision Zero Action Plan, the Associate Planner will be supporting the implementation of the programmatic and capital project delivery elements of Vision Zero. Three of the eleven high priority action items include collision analysis as described in the Reimagining Public Safety initiative.

#### **Key Accomplishments and Next Steps:**

#### **Considerations:**

- Staffing Vacancies. The City Manager issued three Off-Agenda memos, <u>November 2022</u>, <u>December 2022</u>, and <u>October 2023</u>, respectively, to update the City Council on the Public Work's Transportation Division's staffing and work priorities (See Companion Appendix J, pp. 2888-2900 for Staffing Memos).
  - While the Vision Zero Program Coordinator (Associate Planner) has been hired, the Vision Zero Program Manager (Senior Planner) position is currently vacant following the promotion of the former Senior Planner to Principal Planner in August 2023. Public Works is preparing to kick off the recruitment for this position.

#### **Next Steps & Timelines:**

January 2024 – ongoing: In 2024, the Vision Zero program anticipates restarting the Vision Zero Coordinating Committee meetings; initiating the three-year update to the Vision Zero Action Plan; restarting the development of the Rapid Response and Quick Build Programs; continuing to support major grant-funded capital projects on Vision Zero High Injury Streets, such as Southside Complete Streets, Sacramento St Pedestrian Crossing Safety Improvements, and the Alameda County Transportation Commission San Pablo Avenue Corridor Projects. Progress on Vision Zero high priority projects and programs in 2024 will depend on hiring a new Vision Zero Program Manager (Senior Planner).



## CONSTULTANT COSTS

## BERKEKELY DEPARTMENT OF TRANSPORTATION (BERKDOT) DEVELOPMENT

**Department Lead: Public Works Department** 

Status Update: In Progress (funding deferred to AAO#I)

#### **Overview:**

In the structured approach to the Reimagining Public Safety initiative, **Phase I** played an instrumental role in laying the groundwork for BerkDOT. This phase focused on preliminary design and development, underpinned by robust stakeholder engagement (See Companion Appendix B, pp. 1899-2285 for Off-Agenda Memos). Central to the vision of BerkDOT is the consolidation of all transportation-related functions in the city into a single entity. This department would be responsible for diverse areas, from traffic management and road maintenance to school crossing guards. Additionally, an embedded racial justice lens in BerkDOT's mandate ensures that transportation policies, programs, and infrastructure actively address racial disparities. By doing so, the City aims to create transportation environments that reduce burdens historically placed on communities of color, ensuring streets where all residents feel secure and included.

The City approved a Tier I: Reimagining Public Safety budget allocation of \$300,000 for Fiscal Year 2023 with the objective of propelling BerkDOT's implementation forward. This budget allocation, which is central to **Phase 2**, will also support research for a forthcoming "white paper" and potential advocacy for state legislation.

Below outlines five core deliverables *related* to early implementation of BerkDOT:

- 1. Continue legislative advocacy for changes in state law to grant cities the authority for non-sworn civilian traffic enforcement, and automated enforcement for speeding/red lights.
- 2. Transition crossing guards from the Police Department to Public Works' Division of Transportation.
- 3. Strategize for a Civilian Traffic Enforcement Unit, pending legislative changes.
- 4. Review Berkeley Municipal Code for proposed changes to increase equity and racial justice in
- the City's existing transportation fines and fees.
- 5. Develop a roadmap for establishing a standalone Berkeley Department of Transportation.

While the Public Works Department successfully transitioned crossing guards, progress in other sectors have been slow, especially concerning legislative matters. For instance, the <u>California SB-50 Bill</u><sup>10</sup> supporting civilian traffic enforcement was declined on September 14, 2023. Additionally, since Berkeley

<sup>&</sup>lt;sup>10</sup> <u>https://leginfo.legislature.ca.gov/faces/billTextClient.xhtml?bill\_id=202320240SB50</u>

is not included in the Assembly Bill 645 (<u>AB-64511</u>), introducing a Speed Safety System Pilot Program locally would require separate legislation.

Other challenges include the Public Works Department's significant staffing issues. The Berkeley Public Works Department, central in BerkDOT's, faced significant staffing challenges. The City Manager issued Off-Agenda memos in <u>November</u> and <u>December</u> of 2022, and again in <u>October 2023</u> (See Companion Appendix J, pp. 2888-2900 for Staffing Memos). These memos informed the City Council on the department's staffing challenges and their implications for ongoing projects, highlighting that several initiatives led by Public Works, including BerkDOT's evolution, had been temporarily halted. This pause was later addressed at the Berkeley Budget & Finance Committee on June 22, 2023 and at the June 27, 2023 City Council session. Notably, several Reimagining Tier I requests have been referred to the December 2023 Annual Appropriations Ordinance #I process (See Companion Appendix K, pp. 2902-2997 for Budget & Finance Committee Annotated Agenda and June 2023 Item 53 Council Supplemental Item).

As of this report's submission, movement related to this deliverable has yet to be initiated. The Public Works Department anticipates exploring next steps towards fulfilling this deliverable, once a decision around funding has been finalized at the AAO #I meeting. Should the allocation be returned, Public Works' proactive response plan will be to launch a comprehensive Request for Proposal (RFP) process to bring aboard a third party with a proven track record in urban transportation to assess preliminary research, bridge any existing gaps, and devise an actionable BerkDOT implementation plan.

RPS Phase	Timeline	Milestone
	June 2020 – ongoing	Community Process for BerkDOT Development
Phase I (2020-2022)		Crossing guards transitioned from the Police to Public Works' Division of Transportation.
	November 2022 –	Public Works staffing vacancies memos issued to City Council and
	ongoing	community.
Phase 2		City Council referred several Reimagining Tier 1 requests to the December 2023 Annual Appropriations Ordinance #1 process.
(2022-2024)	November 2023 –	Public Works anticipates exploring next steps towards fulfilling this deliverable, once a decision around funding has been made at the AAO#I meeting. Next Steps would include a possible RFP process for BerkDOT implementation planning.

#### Key Accomplishments and Next Steps:

#### **Considerations:**

• **Regulatory Compliance:** BerkDOT must strictly adhere to local, state and federal transportation regulations. This includes not just road and transit roles, but also any pertaining to pedestrian zones, bike lanes, and other urban transportation forms. Ensuring compliance will prevent potential legal complications and foster smoother collaboration and state federal agencies.

<sup>&</sup>lt;sup>11</sup> <u>https://leginfo.legislature.ca.gov/faces/billNavClient.xhtml?bill\_id=202320240AB645</u>

- **Budgetary Limitations:** The BerkDOT's budget is currently deferred. This situation necessitates providing essential project and operations within existing resources. The City must explore innovative solutions and consider alternative funding avenues, such as grants or strategic partnerships.
- **Staffing:** The Public Works Department is currently facing a staffing shortage, which affects its capacity to meet all operational demands. The Department is actively recruiting to fill vacancies. It is important to note that with limited personnel, there are competing priorities to manage.

#### **Ongoing Timeline:**

• Fall 2023 – ongoing: As of this report's submission, movement related to this deliverable has yet to be initiated. The Public Works Department anticipates exploring next steps towards fulfilling this deliverable, once a decision around funding has been finalized at the AAO #1 meeting. Should the allocation be returned, Public Works' proactive response plan will be to launch a comprehensive Request for Proposal (RFP) process to bring aboard a third party with a proven track record in urban transportation to assess preliminary research, bridge any existing gaps, and devise an actionable BerkDOT implementation plan.

## BEHAVIORAL HEALTH, CRISIS RESPONSE, AND CRISIS-RELATED SERVICES NEEDS AND CAPACITY ASSESSMENTS

#### Department Lead: Health, Housing and Community Services Department

#### Status Update: In Progress

#### **Overview:**

In **Phase 2,** the City of Berkeley allocated \$100,000 in Fiscal Year 2023 for a service needs assessment based on 911 and non-911 calls for service, dispatch, and response to address the needs of Berkeley people with behavioral health issues and/or who are unhoused. This needs assessment should be conducted using computer-aided dispatch (CAD) or other data from the Berkeley Communications Center, other dispatch agencies, BPD, BFD, and any other relevant data during the COVID-19 pandemic from at least March 2020 through the present. In addition to this service assessment, the recommendation also includes a capacity assessment of crisis response and crisis-related services available to Berkeley.

In May 2023, the City Council authorized the City Manager to add a portion of this funding to an existing contract with Resource Development Associates (RDA) to support a CAD data analysis to better inform the implementation and evaluation of the Specialized Care Unit (SCU) (See Companion Appendix E, pp. 2487-2496 for RDA Contract).

Analyzing the CAD data will help inform future SCU and crisis system operations by gaining a better understanding of the types of calls that could apply to behavioral health crises. Components of this CAD data analysis and follow-up recommendations, as it applies to current program operations will be incorporated into the broader SCU evaluation, and provided to the City throughout the SCU pilot. In addition to the RDA contract to analyze 911 call data, HHCS recently hired a Community Services Specialist II (CSSII) who is focused on analyzing care support systems in the City of Berkeley and Alameda County, including crisis response and crisis-related services. This CSSII will focus on conducting the capacity assessment to determine what exists and system gaps with respect to the SCU, respite, and sobering centers. This work will continue throughout the calendar year and into early 2024.

#### Key Accomplishments and Next Steps:

Timeline	Milestone
	Existing contract for SCU program evaluation is amended to add a scope of work for RDA to conduct the crisis needs assessment.
June 2023 – August 2023	Crisis needs assessment for 911 call planning begins with initial data scoping.
0	Data analysis of Computer Aided Dispatch (CAD) calls begins with City of Berkeley stakeholders.
	HHCS hired a Community Services Specialist II to analyze crisis response and related systems, specifically including crisis stabilization.
Anticipated Ongoing – December 2023	Data collection and systems planning.
December 2023 –	Reporting. These projects continue to be ongoing through the rest of 2023. HHCS expects to receive initial results of the analysis of the 911 call data and crisis systems by the beginning of next year
	June 2023 June 2023 – August 2023 – August 2023 – ongoing August 2023 August 2023 Anticipated Ongoing – December 2023 Anticipated December 2023 –

#### **Considerations:**

- **Expanding Data Analysis & Dynamic Needs:** As the project progresses, there might be a recognition of new data sets essential for comprehensive analysis.
- **Partner Coordination & Feedback:** With multiple partners involved, there will be extensive coordination to ensure that all information is gathered to inform these analyses.
- **Policy Awareness:** Staying updated with relevant behavioral health policies and regulations will be key to ensure project success and compliance.

#### **Ongoing Timeline:**

• Fall 2023 – ongoing: These projects continue to be ongoing through the rest of 2023. HHCS expects to receive initial results of the analysis of the 911 call data and crisis systems by the beginning of next year.

## **STAFFING ASSESSMENT**

#### **Department Lead: Police**

#### Status Update: In Progress

#### **Overview:**

As part of ongoing efforts in the Reimagining Public Safety **Phase 2** recommendations, the Berkeley Police Department has contracted with <u>Citygate Associates</u> to undertake a thorough study of the Berkeley Police Department (See Companion Appendix L, pp. 2999-3006 for Contract and Scope of Services). This comprehensive study aims to evaluate the Department's organizational structure, resource allocation, and geographical patrol boundaries. Citygate will also recommend organizational improvements to enhance overall service to the community with consideration given to the morale and well-being of police staff.

#### Key Accomplishments and Next Steps:

<b>RPS Phase</b>	Timeline	Milestone
	July 2023	The Berkeley Police Department has successfully engaged with Citygate Associates for a comprehensive staffing assessment and workload study. Citygate's workload study will take approximately nine months and consists of 6 key tasks outlined in the contract. RPS funding allocation of \$125,000 for FY 2024.
Phase 2 (2022-2024)	August 2023 – ongoing	Citygate Staffing Assessment Tasks I & 2.
	Anticipated October 2023 – November 2023	Stakeholder Interviews and Community Survey.
	Anticipated November 2023 – December 2023	Review of Organizational Functions and Workload.

#### **Ongoing Timeline:**

- October 2023
  - ongoing. Citygate's workload study will take approximately nine months and consists of 6 key tasks outlined in the contract. The Berkeley Police Department anticipates providing updates during the next Reimagining



Public Safety status report out.

### **TRANSPORTATION FINES & FEES ANALYSIS**

**Department Lead: City Manager's Office** 

Status Update: To Be Initiated (funding deferred to AAO#I)

**Overview:** 

As a **Phase 2** item in the Reimagining Public Safety initiative, \$150,000 was allocated by the City Council for Fiscal Year 2023 to review the City of Berkeley's Municipal Code for proposed changes to increase equity and racial justice in City's transportation fines and fees, and explore the civilianization of enforcement of various Municipal Code violations (See Companion Appendix T, pp. 3259-3264).

As previously mentioned, several Reimagining Public Safety deliverables, have yet to be initiated. Additionally, at the City Council's Budget & Finance Committee meeting on June 22, 2023 and June 27, 2023 City Council session, several Reimagining Tier I requests were deferred to the December 2023 Annual Appropriations Ordinance #1 process (See Companion Appendix K, pp. 2902-2997 for Budget & Finance Committee Annotated Agenda and June 2023 Item 53 Council Supplemental Item). The City Manager's Office anticipates exploring next steps towards fulfilling this deliverable once a decision around funding has been finalized at the AAO #1 meeting.

Key Accomplishments and Next Steps:

RPS Phase	Timeline	Milestone
Phase 2		City Council referred several Reimagining Tier I requests to the December 2023 Annual Appropriations Ordinance #I process.
(2022-2024)	October 2023 –	The City Manager's Office anticipates exploring next steps towards fulfilling this deliverable, once a decision around funding has been made at the AAO#I meeting.

**Ongoing Timeline:** 

• Fall 2023 – ongoing: As of this report's submission, this deliverable has yet to be initiated. The City Manager's Office anticipates exploring next steps towards fulfilling this deliverable, once a decision around funding has been finalized at the AAO #I meeting.

# DEPARTMENT OF COMMUNITY SAFETY DESIGN AND IMPLEMENTATION

#### **Department Lead: City Manager's Office**

Status Update: To Be Initiated (funding deferred to AAO#I)

**Overview:** 

As a **Phase 2** item in the Reimagining Public Safety initiative, \$250,000 was allocated for Fiscal Year 2024 to support a design process for the creation of a Department of Community Safety (See Companion Appendix T, pp. 3259-3264).

As previously mentioned, several Reimagining Public Safety deliverables, have yet to be initiated. Additionally, at the City Council's Budget & Finance Committee meeting on June 22, 2023 and June 27, 2023 City Council session, several Reimagining Tier I requests were deferred to the December 2023 Annual Appropriations Ordinance #1 process (See Companion Appendix K, pp. 2902-2997 for Budget & Finance Committee Annotated Agenda and June 2023 Item 53 Council Supplemental Item). The City Manager's Office anticipates exploring next steps towards fulfilling this deliverable once a decision around funding has been finalized at the AAO #1 meeting.

Key Accomplishments and Next Steps:

RPS Phase	Timeline	Milestone
Phase 2		Council referred several Reimagining Tier I requests to the December 2023 Annual Appropriations Ordinance #I process.
(2022-2024)	October 2023 –	The City Manager's Office anticipates exploring next steps towards fulfilling this deliverable, once a decision around funding has been made at the AAO#1 meeting.

**Ongoing Timeline:** 

• Fall 2023 – ongoing: As of this report's submission, this deliverable has yet to be initiated. The City Manager's Office anticipates exploring next steps towards fulfilling this deliverable, once a decision around funding has been finalized at the AAO #I meeting.



## **DISPATCH ASSESSMENT & IMPLEMENTATION**

#### **Department Lead: Fire Department**

#### Status Update: In Progress

#### **Overview:**

The City's Dispatch center is the hub of both police, fire and emergency medical services (EMS) for the community. When a resident call 911 for help, there is a simple expectation that person has: that the right responders arrive on scene to provide help quickly. What happens behind the scenes is a complex process that is similar to that of an air traffic control center. Dispatchers receive calls for help via 911 or a ten-digit phone number, they ask questions to clarify the need, collect critical information and enter information into a Computer Aided Dispatch (CAD) system, alert the right resource(s), coordinate the response to the call, all the while maintaining awareness of the system status.

With this project, the Berkeley Fire Department's goal is to enhance the City's Dispatch center to allow for the systematic triage of emergency calls, to provide pre-arrival emergency medical instructions to callers, and to create the opportunity to send alternate resources like an alternative mobile health unit (similar to the Fire Departments Mobile Integrated Paramedic unit deployed early in the Pandemic) or the Specialized Care Unit (SCU). To meet these modern fire and EMS capabilities, as seen in most other centers in the region including the Contra Costa Regional Fire Communications Center, the Alameda County Regional Emergency Communications Center, and the San Francisco Emergency Communications Department, a substantial initial and on-going investment may be required.

In part of the Mayor's <u>phased approach</u> to Reimagining Public Safety, **Phase I** work primarily focused on <u>preliminary development and stakeholder engagement</u> of the Dispatch Needs Assessment (DNA) design prior to soliciting a formal (See Companion Appendix B, pp. 1899-2285 for City Manager's Reimagining Public Safety Off-Agenda Memos). As we advanced efforts towards Dispatch Needs Assessment and Redesign, additional funding was approved for Fiscal Year 2023 for DNA efforts, this enactment is a part of **Phase 2** in the Mayor's three-tiered approach.

Leading into **Phase 2** of the Reimagining Public Safety initiative, the Berkeley Fire Department <u>contracted</u> with <u>Federal Engineering, Inc.</u> (FE) to conduct a Dispatch Needs Assessment (DNA). The results of the completed scope of work is detailed in the high-level implementation plan (See Companion Appendix M, pp. 3009-3014 for FE Contract and High Level Implementation Plan). The recommendations included a staffing model, facility improvements, advanced training and protocols required to support call triaging for alternative response models, and the implementation of emergency medical dispatch.

Due to the significance of the recommendations from FE and following extensive discussions with stakeholders from dispatch, the City Manager's Office, the fire department, and the police department, staff is seeking a second opinion from other industry experts in the field before bringing the full report to City Council and advancing to the next phase of the DNA (implementation of the plan). The scope and lasting impacts of implementation of the DNA recommendations is so significant, it is imperative

that the team exercises due diligence. By soliciting a second opinion, staff aim to ensure that the report and subsequent recommendations to the City Council are anchored in best practices, are pragmatic, fiscally responsible, and represent a comprehensive understanding of the challenges and requirements of this industry. This careful approach underscores the Berkeley Fire Department's commitment to the highest standards of professional and strategic implementation.

The cost of the second opinion is not expected to exceed \$20,000 and will be paid by Measure FF funds. Contract initiation and reassessment will conclude in Spring 2024. Within this timeframe, the core objective is to undertake a comprehensive reassessment of the current and proposed staffing model. The reassessment will utilize the most recent call data, as the FE report is now a year old. It is important to contextualize that the data, influenced by the unprecedented challenges of the COVID-19 Pandemic, may not represent typical patterns. The final output will encompass a plan for strategic implementation of the derived recommendations. Upon the completion of the second opinion, Fire Department staff anticipates engaging with City leadership to shape and inform next steps. The findings from this review will be presented to the appropriate stakeholder groups and the Council in 2024. The total contract for the Dispatch Needs Assessment and Implementation Plan is \$300,000. In addition to City allocation (\$200,000) the initial assessment was funded by HHCS grants (approximately \$100,000).



<b>RPS</b> Phase	Timeline	Milestone
	February 2021 – December 2021	RFP Process Executed.
Phase I (2020-2022)	January 2021 – October 2022	Federal Engineering Conducts Assessment. The scope of work for this project examined existing dispatch capabilities and the City's goals to develop a gap analysis and path forward on how to triage calls, divert non-emergency calls—including mental health calls—to appropriate resources, and implement the delivery of emergency medical instructions to callers.
	November 2022 – May 2023	The Federal Engineering Report on Priority Dispatch was presented to key stakeholders and discussed internally.
Phase 2 (2022-2024)	July 2023 – October 2023	Development of Second Opinion Scope and Vendor Selection
	Anticipated Fall 2023	A budget of \$20,000 from Measure FF funds is allocated for a second opinion, set to begin in November for a three-month duration. This review will re-evaluate our staffing model using the latest call data, considering the anomalies from the COVID-19 impacted years. The outcome will provide strategic recommendations for implementation.
	Anticipated Winter/Spring 2024	Second opinion report complete.
	Anticipated Winter/Spring 2024	Discussion with City project stakeholders of FE's report and the second opinion to determine next steps for the DNA.


#### Key Accomplishments and Next Steps:

#### **Considerations:**

- **Staffing.** Through FY23 the Fire Department experienced significant and ongoing recruitment and hiring challenges resulting from the global pandemic, the Office of the Fire Chief (the Department) has struggled to fulfill community needs through day-to-day operations, strategic planning efforts, and project and program management. The most significant challenges surround overseeing operational and programmatic priorities due to short staffing. The Department is working diligently to reorganize its operations to support current and future staff and staffing needs.
- Facilities Space. One of the primary challenges and considerations that may inhibit implementation of Stage II of the Dispatch Needs Assessment is securing an appropriate facility space for the center. There is not enough space in the Public Safety Building before the Fire Department moves to an independent headquarters facility. Identifying and obtaining the appropriate amount of space to house dispatcher workstations is vital for the successful rollout and operation of the project. Ensuring the space meets the specific requirements and standards, both in terms of functionality and accessibility, is paramount and current configuration of the Public Safety Building will need to be adjusted to accommodate a modern and expended dispatch center.
- **Budget.** Stage I of this project was paid for with HHCS grant funds and the second opinion and planning for implementation is funded by Measure FF. Additional funding for implementation of any/all recommendations will need to be approved and appropriated by the City Council.

#### **Ongoing Timeline:**

• **Fall 2023 – ongoing:** A budget of \$20,000 from Measure FF funds is allocated for a second opinion, set to begin in late Fall 2023. This review will re-evaluate Fire's staffing model using the latest call data, considering the anomalies from the COVID-19 impacted years. The outcome will provide strategic recommendations for implementation.



## COMMUNITY INVESTMENTS

## VIOLENCE PREVENTION VIOLENCE PREVENTION AND YOUTH SERVICES

#### Department Lead: Health, Housing and Community Services Department

#### Status Update: In Progress

#### **Overview:**

In **Phase 2** of the initiative to Reimagine Public Safety, emphasis was placed on community investments. Two prominent Community-Based Organizations (CBOs), namely <u>McGee Avenue</u><sup>12</sup> Baptist Church Center for Food, Faith, and Justice and <u>Berkeley Youth Alternatives</u><sup>13</sup> were identified and selected to receive funds. These allocations are instrumental in bolstering collective efforts to reshape and enhance the dynamics of Berkeley's community. For Fiscal Years 2023 and 2024, \$50,000 has been designated to support the "Voices Against Violence" series by the McGee Avenue Baptist Church. Additionally, Berkeley Youth Alternatives has been allocated \$160,000, of which, \$125,000 is dedicated to their <u>Counseling Center</u><sup>14</sup> and the remaining \$35,000 is designated for the Summer Jam Day Camp.

**Center for Food, Faith.** In the City's ongoing efforts to enhance community safety and enrichment, the McGee Avenue Baptist Church was granted funding of \$50,000 to support with their "Voices Against Violence" youth campaign.

**Berkeley Youth Alternatives.** BYA, another pillar in the community, has been awarded \$160,000. A substantial portion, \$125,000 is dedicated to fortifying their counseling center, which plays a crucial role in providing support to many. The remaining \$35,000 is allocated to ensure successful continuation of their Summer Jam Day Camp.

#### Key Accomplishments and Next Steps:

RPS Phase	Timeline	Milestone
Phase 2 (2022-2024)	July 2022- June 2023	Funds allocated to CBOs
	Anticipated Fall 2023 – June 2024	Funds continued allocation to CBOs through FY 24.

#### **Ongoing Timeline:**

• Fall 2023 – June 2024: The City will continue to allocate funds to McGee Avenue Baptist Church and Berkeley Youth Alternatives corresponding to their programmatic expenditures through the end of Fiscal Year 2024, which ends on June 30, 2024.

<sup>&</sup>lt;sup>12</sup> <u>https://www.cffj.org/programs-services</u>

<sup>&</sup>lt;sup>13</sup> https://www.byaonline.org/

<sup>&</sup>lt;sup>14</sup> https://www.byaonline.org/programs/counseling-center/counseling-center

## **GUN VIOLENCE PREVENTION (BERKELEY CEASEFIRE)**

#### Department Lead: City Manager's Office

Status Update: In Progress (FY 23 carryover request to AAO#1)

#### **Overview:**

As part of the Mayor's <u>phased approach</u> to Reimagining Public Safety, **Phase I** work primarily focused on community-centric processes and comprehensive engagement with key stakeholders and field experts. In this engagement, analysis, and design process, the <u>National Institute for Criminal Justice</u> <u>Reform<sup>15</sup></u> (NICJR), was commissioned to conduct an assessment of programs and models that increase safety, properly respond to emergencies, reduce crime and violence, and improve policing. Included in their final report was a dedicated assessment of <u>Community Driven Violence Reduction Strategies<sup>16</sup></u>, also known as Gun Violence Prevention or "Ceasefire," This report was presented to the Reimagining Public Safety Task Force, and thereafter to the City Council in Spring 2022 (See Companion Appendix A, pp. 1107-1111, for NICJR Report).

Councilmember Terry Taplin recommended a series of budget referrals (<u>November 2021</u>, <u>May 2022</u>) for a Gun Violence Intervention (Operation Ceasefire) program to be designed and implemented within the city of Berkeley (See Abbreviated Appendix N, pp. 3088-3095). To support this initiative, the Berkeley Police Department (BPD) has established a comprehensive <u>Transparency Hub17</u> with data and analysis designed to support the Ceasefire process and inform the community of BPD's efforts in this space.

As the Reimagining Public Safety work transitioned to *Phase 2* of analysis and implementation, on June 28, 2022, the City of Berkeley ratified a budget for <u>FY 2023 & FY 2024</u> with an allocation of \$1,000,000 dedicated to addressing the increase in gun violence that the city of Berkeley has experienced in recent years. The budget item, titled "Ceasefire," is predicated on said prior discussions on potential community-based violence prevention strategies. The City Manager has since issued an Off Agenda Memo in <u>October 2022</u> providing updates on progress thus far, highlighting BPD's preliminary steps, including engagement with Ceasefire programs in surrounding cities and other violence prevention programs when there are Berkeley connections to crime in other jurisdictions as well as their expanded partnership with UC Berkeley to include a collaboration with the Goldman School of Public Policy to design a Gun Violence Prevention program evaluation plan including the definition of success metrics and independent analysis thereof. (See Abbreviated Appendix N, pp. 3014-3087, for Report). In addition to the Police Department's efforts, Councilmember Taplin has coordinated several advisory group meetings inviting a number of community stakeholders and experts in violence reduction programs. These meetings included faith leaders and community-based organizations in Berkeley. The meetings involved identifying current systems and other stakeholders who should be engaged in the process as

<sup>15</sup> https://nicjr.org/

<sup>&</sup>lt;sup>16</sup> <u>https://berkeleyca.gov/sites/default/files/documents/BerkeleyReport\_030722.pdf#page=100</u>

<sup>&</sup>lt;sup>17</sup> https://bpd-transparency-initiative-berkeleypd.hub.arcgis.com/

well as discussions as to what strategies would work best in Berkeley. A <u>memo was published</u> April 2023 (See Abbreviated Appendix N, page p. 3088, for April 2023 memo).

The Gun Violence Prevention (GVP) report was completed in summer 2023 and preliminary analyses and findings have been presented to the Chief of Police and City Manager's Office, and are expected to be presented to the City Council December 5, 2023 (See Appendix N, pp. 3014-3087, for Gun Violence Prevention Report). Unspent funds (\$1,000,000) from Fiscal Year 2023 have been requested for carryover to FY 2024 as part of AA0#1. The Assistant to the City Manager, now onboarded in their role as the Reimagining Public Safety Project Coordinator, will collaborate with essential stakeholders to design the forthcoming steps and processes tailored to meet the specific requirements of Berkeley's GVP program. The team will also explore the potential need for a Request for Proposal (RFP) during this phase.

<b>RPS Phase</b>	Timeline	Status
Phase I (2020-2022)	Spring 2022	<b>Preliminary Steps.</b> NICJR Presents report to Task Force and Council. Councilmember Terry Taplin presents budget recommendations. BPD launches transparency hub.
	June 2022	\$1M allocation adopted for Gun Violence Prevention Program.
	November 2022	Gun Violence Prevention (GVP) Preliminary Analysis Initiated
	May 2023	GVP Report complete.
Phase 2	August 2023	Assistant to the City Manager – Reimagining Public Safety Project Coordinator hired.
(2022-2024)	Anticipated December 2023	Comprehensive update on Reimagining and Project update for GVP.
	Anticipated Winter 2024 – ongoing	Preliminary research and stakeholder engagement for next steps and possible process.

Key Accomplishments and Next Steps:

**Considerations:** 

• **CBO/Staffing Recruitment:** The current recruitment landscape presents its own set of challenges. Staffing up qualified organizations/individuals for this program may face prolonged lead times in recruitment. Beyond initial recruitment, the essential training required to ensure the efficacy of the GVP launch may further extend lead times.

**Ongoing Timeline:** 

• December 2023 – ongoing: Unspent funds from FY 2023 have been requested for carryover as part of AA0#1. GVP findings are scheduled to be presented to the City Council December 5, 2023. The Assistant to the City Manager will collaborate with essential stakeholders. This collaboration aims to design the forthcoming steps and processes tailored to meet the specific requirements of the GVP program.

## ALTERNATIVES TO SANCTIONS/FINES

## **HEARING OFFICER-ALTERNATIVES TO SANCTIONS/FINES**

#### **Department Lead: Public Works Department**

#### Status Update: In Progress (funding deferred to AAO#I)

#### **Overview:**

As a **Phase 2** item in the Reimagining Public Safety initiative, \$150,000 was allocated for Fiscal Year 2024 to enhance hearing officer resources. The remit of this allocation includes referring individuals to community service and social services for various infractions, such as low-level violations related to parking.

As previously mentioned, several Reimagining Public Safety deliverables, have yet to be initiated. Additionally, at the City Council's Budget & Finance Committee meeting on June 22, 2023 and June 27, 2023 City Council session, several Reimagining Tier I requests were deferred to the December 2023 Annual Appropriations Ordinance #1 process (See Companion Appendix K, pp. 2902-2997 for Budget & Finance Committee Annotated Agenda and June 2023 Item 53 Council Supplemental Item). The City Manager's Office anticipates exploring next steps towards fulfilling this deliverable once a decision around funding has been finalized at the AAO #1 meeting. In light of the need to address the backlog of the administrative review queue, the Public Works Department has expanded resources to bring on an assistant to support with this process.

#### Key Accomplishments and Next Steps:

RPS Phase	Timeline	Milestone
Phase 2	June 2023	City Council referred several Reimagining Tier 1 requests to the November 2023 Annual Appropriations Ordinance #1 process.
(2022-2024)	Anticipated October 2023 – ongoing	The Public Works Department anticipates exploring next steps towards fulfilling this deliverable, once a decision around funding has been made at the AAO#I meeting.

#### **Ongoing Timeline:**

• **Fall 2023 – ongoing:** As of this report's submission, this deliverable has yet to be initiated. The Public Works Department anticipates exploring next steps towards fulfilling this deliverable, once a decision around funding has been finalized at the AAO #I meeting.

## **EXPAND DOWNTOWN STREETS TEAMS**

#### **Department Lead: Public Works Department**

#### Status Update: In Progress (funding deferred to AAO#I)

#### **Overview:**

In **Phase 2,** a budgetary provision of \$50,000 was allocated for Fiscal Years 2023 and 2024 to expand the scope of the City's contract with <u>Downtown Streets Team 18</u>. On May 31, 2022, City Council approved Resolution No. 70, 394-N.S to allow for City staff to enter into sole source negotiations with DST for new pricing, contract terms, and scope of services in support of the Clean Cities Program for the continuation of hand sweeping, leaf and litter removal, graffiti abatement, and poster removal services for various commercial districts (See Companion Appendix O, pp. 3097-3100 for 2022 Contract with Downtown Streets Team).

As mentioned, several Reimagining Public Safety deliverables have yet to be initiated. Additionally, at the Berkeley Budget & Finance Committee meeting on June 22, 2023 and June 27, 2023 City Council session, several Reimagining Tier I requests have been referred to the December 2023 Annual Appropriations Ordinance #I process (See Companion Appendix K, pp. 2902-2997 for Budget & Finance Committee Annotated Agenda and June 2023 Item 53 Council Supplemental Item).

Public Works has since then entered into a *new* contract with Downtown Streets Team, June 27, 2023 wherein which DST supports the city with services related to hand sweeping, graffiti and litter abatement, poster removal, and low barrier volunteer work experience programming (See Companion Appendix O, pp. 3101-3103 for 2023 Contract with Downtown Streets Team). The Public Works department anticipates exploring next steps towards fulfilling this deliverable, once a decision around funding has been finalized at the AAO #I meeting.

RPS Phase	Timeline	Milestone
Phase 2 (2022-2024)	June 2023	City Council referred several Reimagining Tier 1 requests to the December 2023 Annual Appropriations Ordinance #1 process. Public Works enters contract with Downtown Streets Team.
(2022-2024)	October 2023 –	The Public Works Department anticipates exploring next steps towards fulfilling this deliverable, once a decision around funding has been made at the AAO#I meeting.

#### Key Accomplishments and Next Steps:

#### **Ongoing Timeline:**

• Fall 2023 – ongoing: As of this report's submission, this deliverable has yet to be initiated. The Public Works Department anticipates exploring next steps towards fulfilling this deliverable, once a decision around funding has been finalized at the AAO #1 meeting.

<sup>&</sup>lt;sup>18</sup> <u>https://www.streetsteam.org/berkeley</u>

## COMMUNITY MENTAL HEALTH, BEHAVIORAL, AND CRISIS RESPONSE

### COMMUNITY CRISIS RESPONSE SERVICES (BRIDGE SERVICES)

#### Department Lead: Health, Housing and Community Services Department

#### Status Update: In Progress

#### **Overview:**

Within the framework of **Phase I** of the Reimagining Public Safety initiative, the city was actively engaged in the planning stages of the Specialized Care Unit (SCU). The SCU, envisioned as a 24/7 mobile unit, will provide support to individuals experiencing a mental health or substance abuse crisis, without necessitating direct police involvement. During the design period, with HHCS actively engaged in the development process, the city recognized the pressing need to enhance non-police relationships and support for individuals at risk of entering a crisis state. In response to this need, the City Council, on June 29, 2021, allocated up to \$1,200,000 from the FY 2022 budget, sourced from the American Rescue Plan, to fund the Community Crisis Response (CCR) services. These services, intended to bridge the gap until the SCU became operational, were also referred to as "Bridge Services."

In pursuit of these goals, the City issues a Request for Proposals, seeking community-based organizations (CBOs) and groups with expertise to provide these supportive services. The City of Berkeley received proposals from three local organizations, <u>Alameda County Network of Mental Health</u> <u>Clients<sup>19</sup></u> (Berkeley Drop-in Center), <u>Options Recovery<sup>20</sup></u>, and <u>Women's Daytime Drop-in Center<sup>21</sup></u>, each with intent to expand their current service offerings. The review committee, consisting of representatives from the Health, Housing and Community Services Department, the Fire Department, the Mental Health Commission, and the Berkeley Community Safety Coalition, recommended funding all three contracts (See Companion Appendix P, pp. 3105-3110 for City Manager's consent item).

These contracts will provide financial support to:

- 1. Alameda County Network of Mental Health Clients (Berkeley Drop-in Center) to expand their peer support programming for crisis prevention, crisis intervention and post-crisis support (See Companion Appendix P, pp. 3111-3150 for Peer Wellness Berkeley Drop-In Center Contract)
- Options Recovery for hiring Substance Use Disorder (SUD) Navigators for culturally competent stage-matched interventions (See Companion Appendix P, pp. 3151-3244 for Options Recovery Contract)
- 3. Women's Daytime Drop-in Center for enhanced mental health care services to the community including assessment, linkages, workshops, and goal-setting (See Companion Appendix P, pp. 3180-3215 for Women's Daytime Drop-in Center Contract)

<sup>&</sup>lt;sup>19</sup> https://alameda.networkofcare.org/mh/services/agency.aspx?pid=BerkeleyDropInCenter 344 2 0

<sup>&</sup>lt;sup>20</sup> https://optionsrecoveryservices.com/

<sup>&</sup>lt;sup>21</sup> https://www.womensdropin.org/

As Reimagining efforts have transitioned into **Phase 2** of the implementation process, these contracts were initiated in Spring 2022, and amended to be extended the following year, while the Specialized Care Unit, having launched September 2023, continues to build and ramp up.

Key Accomplishments and Next Steps:

<b>RPS Phase</b>	Timeline	Milestone	
	June 2021	City Council approves to allocate \$1,200,000 from the FY 2022 budget, sourced from the American Rescue Plan, to fund the Community Crisis Response (CCR) services.	
	Summer 2021	RFP Process initiated.	
Phase I (2020-2022)	November 2021	Consent item issued to adopt three Resolutions authorizing the City Manager to execute contracts and any amendments or extensions with Alameda County Network of Mental Health Clients (Berkeley Drop-in Center), Options Recovery, and Women's Daytime Drop-in Center for Community Crisis Response Services, in an amount not to exceed \$1,200,000.	
	Spring 2022 – Winter 2022	Contracts with <u>Alameda County Network of Mental Health Clients</u> (Berkeley Drop-in Center), <u>Options Recovery</u> , and <u>Women's Daytime</u> <u>Drop-in Center</u> initiated.	
(2022-2024) Spring 2023 – (Berkeley Drop-in Center), Options Recovery, and Wo		Contracts with <u>Alameda County Network of Mental Health Clients</u> (Berkeley Drop-in Center), <u>Options Recovery</u> , and <u>Women's Daytime</u> <u>Drop-in Center</u> renewed/amended, while the SCU will continue to hire and train staff to build toward 24/7 operations.	

#### **Ongoing Timeline:**

 Fall 2023 – ongoing: HHCS will continue partnership Alameda County Network of Mental Health Clients (Berkeley Drop-in Center), Options Recovery, and Women's Daytime Drop-in Center for Community Crisis Response Services, while the SCU will continue to hire and train staff to build toward 24/7 operations.



## YOUTH PEERS MENTAL HEALTH, BEHAVIORAL, AND CRISIS RESPONSE

#### Department Lead: Health, Housing and Community Services Department

#### Status Update: In Progress

#### **Overview:**

The City's Health, Housing, and Community Services (HHCS) Department has initiated a collaborative effort with the Berkeley Unified School District (BUSD). Central to this partnership is the establishment of a <u>Wellness Center at Berkeley High School</u><sup>22</sup>. This center is envisioned as a new space for students, providing an environment conducive to rejuvenation, connectivity, and well-being. This initiative falls under of **Phase 2** of the Reimagining Public Safety's Community Investments, with "Community Mental Health, Behavioral and Crisis Response" identified as a focal sub-category. In alignment with this vision, the City of Berkeley has allocated \$175,000 for Fiscal Year 2023 and 2024 (totaling \$350,000) to contract and cover the salary and benefits for a BHS Mental Health and Wellbeing Coordinator to oversee the Wellness Center. In addition, the City partially funds the MEET and Wellness Counselor at the Center (See Companion Appendix Q, pp. 3215-3239 for BUSD Contract and Scope of Services).

#### Key Accomplishments and Next Steps:

RPS Phase	Timeline	Milestone
	July 2023	Mental Health Wellness Coordinator Hired.
	August 2023	Wellness Center Refurbishing and Soft Opening.
	August 2023 – ongoing	BUSD - HHCS Collaboration Meeting.
Phase 2		Outreach activities to introduce MHW Coordinator to BUSD staff, students, and parents (as appropriate).
(2022-2024)		Preliminary Wellness Center activity and services offered
	Anticipated November 2023	BUSD submits project evaluation plan to HHCS.
	<mark>Anticipated</mark> July 2024	Evaluation #1 due to HHCS (for the period of June 26, July 15, 2024 2023 - June 30, 2024).

#### **Considerations:**

• **Coordination with the Berkeley High School Health Center:** The BHS Health Center, operated by the mental health and public health divisions of HHCS, continues to provide first aid, mental health, youth development, and reproductive and sexual health services to students on campus. As Wellness Center services are largely preventive in nature, and Wellness Center and Health Center staff will coordinate as needed to support the unique needs of students.

#### **Ongoing Timeline:**

• **Fall 2023 – ongoing:** BUSD will submit a project evaluation plan to HHCS. Evaluation #1 will be delivered to HHCS July 2024.

<sup>&</sup>lt;sup>22</sup> <u>https://sites.google.com/berkeley.net/bhswellness/bhs-mental-health-resources</u>

## **RESPITE FROM GENDER VIOLENCE**

### **RESPITE FROM GENDER VIOLENCE**

#### Department Lead: Health, Housing and Community Services Department

#### Status Update: In Progress

#### **Overview:**

The Health, Housing, and Community Services (HHCS) Department has initiated a strategic effort to conduct a systems analysis concerning respite from gender violence and its intersections with other pertinent crisis response systems. The purpose is to increase the community's knowledge about respite resources, understand their strengths and challenges, and to identify gaps that can be addressed. To facilitate this, a temporary Community Services Specialist II was hired in August 2023 to lead the process. Additional resources will be identified to fill service gaps.

#### Key Accomplishments and Next Steps:

RPS Phase	Timeline	Milestone
	August 2023	Temporary Community Services Specialist II hired.
Phase 2 (2022-2024)	October – November 2023	Preliminary steps of research to identify resources available at the local, state, and federal level.
	Anticipated Fall 2023 – ongoing	Continued research and evaluation to identify resources available based on the needs of the community.

#### **Considerations:**

• **Community Collaboration:** Prioritizing insights from community partners ensure that the policy evolution remains responsive to the lived experience, policy needs, and priorities of survivor communities.

#### **Ongoing Timeline:**

• **Fall 2023 – ongoing:** The Health, Housing, and Community Services Department anticipates continuing research and evaluation to identify resources available based on the needs of the community.

## LANGUAGE EQUITY

### LANGUAGE EQUITY

**Department Lead: City Manager's Office** 

Status Update: To Be Initiated (FY 23 carryover request to AAO#I)

**Overview:** 

In **Phase 2** of the Reimagining Public Safety initiative, the City Council allocated a budget of \$15,000 for Fiscal Year 2023 to support the publication of victim resources in plain language and multiple languages. This strategic investment is aimed at expanding accessibility and ensuring that vital information and support services are readily available to all members of the community, including those with limited English proficiency, non-English speakers, and individuals with low-literacy levels. This initiative directly aligns with the recommendations outlined in the Reimagining Public Safety Task Force Report (See Companion Appendix A, pp. 938-941 for Reimagining Public Safety Task Force Report).

Unspent funds (\$15,000) from Fiscal Year 2023 have been requested for carryover to FY 2024 as part of AA0#1. The Assistant to the City Manager, serving as the Reimagining Public Safety project manager will coordinate with the Health Housing and Community Services Department, specifically, their newly appointed Community Services Specialist II who is focusing on respite from gender violence work.

Key Accomplishments and Next Steps:

RPS Phase	Timeline	Milestone
	August 2023	Assistant to the City Manager and temporary Community Services Specialist II hired.
Phase 2 (2022-2024)		Preliminary steps of research to identify resources available at the local, state, and federal level.
(2022-2024)	Anticipated	Continued research and evaluation to identify resources available based on the needs of the community; coordination to identify usage for language equity funds.

**Ongoing Timeline:** 

• **Fall 2023 – ongoing:** The team anticipates continuing research and evaluation to identify resources available based on the needs of the community. As the City progresses in this phase, the team will coordinate to identify usage for language equity funds.

Page 64 of 151

## **APPENDICES**

Please refer to the **Companion Appendix** online for a comprehensive archive.

To access the full Companion Appendix referenced in the Status Report, please visit the Reimagining Public Safety Task Force landing page to find the full Companion Appendix under Additional Information: https://berkeleyca.gov/your-government/boards-commissions/reimagining-public-safety-task-force

For quick reference of new materials introduced, please refer to the **Abbreviated Appendix**.

## **REIMAGINING PUBLIC SAFETY**





Status Update and Report Out City Manager's Office Fall 2023

## **ABBREVIATED APPENDIX**

Page 66 of 151

## Introduction

The abbreviated appendix for the Reimagining Public Safety Status Report highlights the new materials related to the City of Berkeley's Phase 2 efforts, that are not already accessible via Records Online. Extracted from the full "Companion Appendix," these key items include a Reimagining Public Safety Coordination Plan (Appendix D) and a Gun Violence Prevention Report (Appendix N).

To access the full Companion Appendix referenced in the Status Report, please visit the Reimagining Public Safety Task Force landing page to find the full Companion Appendix under Additional Information https://berkeleyca.gov/your-government/boards-commissions/reimagining-public-safety-task-force



## **APPENDIX D**

Reimagining Public Safety Coordination Plan



**City Manager's Office** 

**Reimagining Public Safety Coordination Plan** 



## TABLE OF CONTENTS

1	Executive Summary		
2	2 Introduction		4
	2.1 Objective of the Reimagining Public Safety Initiative Coordination Plan		4
	2.2	Drivers, Problems to be Solved, and Communities Impacted	4
	2.3	Purpose and Value to Organization	5
3	Re	eimagining Public Safety Team	6
4	Deliverables and Tasks		
5	Assumptions and Constraints		8
6	Pro	oject Budget	9
	6.1	Reporting Process, Frequency, and Deadlines	9

### **1** Executive Summary

**Introduction:** The Reimagining Public Safety (RPS) initiative is a groundbreaking effort by the City of Berkeley to transform its approach to public safety. The initiative aims to build a safe, equitable, and thriving community through a redefined, multidisciplinary approach to public safety.

**Justification:** The RPS initiative aims to achieve a transformative approach to public safety, improving community well-being and potentially reducing long-term costs. The expected outcome includes not just policy adjustments but also broad, systemic change.

**Objectives**: To fulfill<sup>1</sup> the task activities and deliverables outlined within the Mayor and Councils recommendations and <u>phased approach</u> regarding Reimagining Public Safety:

- Refer up to \$5.3 Million to the FY 2023-2024 Budget Process for staff and/or consulting services and community investments to complete the Priority Reimagining Public Safety Initiatives listed in Attachment 1, <u>Section A</u> to the report
- 2. Direct the City Manager to prioritize over the next two years the programmatic recommendations for Phase 1 of Reimagining Implementation listed in Attachment 1, <u>Section B</u> to the report.
- 3. Direct the City Manager to initiate a design process for an innovative and comprehensive public safety agency or Department of Community Safety within the City of Berkeley administration, as outlined in Attachment 1, <u>Section C</u> to the report, and return with recommendations to the City Council by May 2024 to align with the FY 25-26 Biennial Budget process.
- **4.** Except where resources may allow for expedited implementation, refer additional reforms to the FY 2025-2026 Biennial Budget as outlined in Attachment 1, <u>Section D</u> to the report.

**Scope:** The initiative encompasses a breadth of fields including, but not limited to, law enforcement, health, housing and community services, dispatch analysis and coordination with our fire teams, and public works. It will focus on collaborative, proactive, and problem-solving approaches that align with the mission and values of our City and Reimagining Public Safety efforts.

**Purpose of the Coordination Plan:** This coordination plan is aims to integrate the Assistant to the City Manager, serving as the Reimagining Public Safety Project Coordinator, into the RPS Team and establish a framework for collaborating. Designated City Departments (CMO, HHCS, Police, Fire, Public Works), who have been spearheading this initiative forward, will continue to serve as leads for respective Reimagining Public Safety deliverables. The Assistant to the City Manager will serve as the RPS project coordinator and work collaboratively alongside Departments to catalog and report-out RPS project progress.

Timeline: This timeline will follow the 2020-2026 phased approach outlined here.

**Budget and Resources:** A budget of up to \$5.3 million has been referred for the FY 2023-2024 Budget Process. Staff and/or consulting services will be engaged for implementing deliverables.

**Next Steps:** This coordination plan is a dynamic document and may be updated as needed. Upon formal approval of this plan, we will make every effort to execute the plans and activities outlined herein.

<sup>1</sup> Unless otherwise amended.

## 2 Introduction

#### 2.1 Objective of the Reimagining Public Safety Initiative Coordination Plan

The primary objective of this Coordination Plan is to articulate the integration of project coordinator responsibilities within the broader context of leaders and teams committed to propelling the Reimagining Public Safety (RPS) initiative forward. Given the dynamic nature of the RPS initiative, the coordination plan is inherently a living document, adaptable to the evolving needs of the team. It establishes a framework for reporting on the progress of various deliverables and sub-deliverables associated with the Reimagining Public Safety initiative (RPS) being implemented across the City of Berkeley. The Assistant to the City Manager – RPS Project Coordinator's role will primarily involve cataloging ongoing work, managing information flow, and ensuring that the key stakeholders are informed of RPS developments and progress.

#### 2.2 Drivers, Problems to be Solved, and Communities Impacted

In striving to reimagine public safety, Berkeley's efforts encompass a balanced distribution of resources, reassessment of policing responsibilities, strategic community investments, and the design of a holistic approach to safety. This approach seeks to offer a balanced model for addressing public safety while also attending to various community needs.

Drivers & Motivators	Problems to be Solved	Communities Impacted
<ul> <li>Community Well- being</li> <li>Public Trust</li> <li>Equity and Inclusion</li> <li>Legislative Momentum</li> <li>Resource Optimization</li> <li>Fiscal Responsibility</li> <li>Compliance and Accountability</li> <li>Resilience and Preparedness</li> <li>Technological Advances</li> </ul>	<ul> <li>Addressing Historical Inequities</li> <li>Scope and Range of Police Responsibilities</li> <li>Community Investment Gap</li> <li>Resource Allocation</li> <li>Public Perception and Trust</li> <li>Data and Reporting</li> <li>Diverse Population Dynamics</li> <li>Community Call Responses</li> <li>Holistic Safety and Well- being Approach</li> <li>Sustainability</li> </ul>	<ul> <li>City of Berkeley Residents         <ul> <li>Communities of Color</li> <li>Low Income Communities</li> <li>LGBTQIA+ Communities</li> <li>Justice-Impacted Communities</li> <li>Mental Health &amp; Substance Use Communities</li> <li>Youth &amp; Students</li> <li>Immigrant Communities</li> <li>Justice-Impacted Communities</li> <li>Justice-Impacted Communities</li> <li>Justice-Impacted Communities</li> <li>Government Officials</li> <li>City Departments: CMO, Fire, Police, HHCS, Public Works, HR, IT, Finance</li> <li>Council Committees: Public Safety Policy Committee, FITES Committee, Health, Life Enrichment, Equity &amp; Community Committee, Budget &amp; Finance Policy Committee</li> <li>Boards &amp; Commissions: Mental Health Commission, Public Safety Policy Committee, Police Accountability Board, RPS Taskforce</li> </ul> </li> </ul>





#### 2.3 Purpose and Value to Organization

The purpose of the Reimagining Public Safety Initiative in the City of Berkeley is to develop a more equitable, holistic, and community-centered approach to public safety. By reassessing and restructuring traditional models, we aim to address systemic inequities, increase community trust, and efficiently allocate resources for the well-being of all residents. This initiative not only seeks to enhance the city's public safety and community engagement, but also positions Berkeley as a potential model for innovative, comprehensive, and inclusive public safety strategies nationwide. Reimagining Public Safety Principles, Commitments, and Objectives

Guiding Principle	Commitment	
<b>REIMAGINE</b> Redesign public safety from a traditional Police Department to one that is focused on the diverse needs of the community it serves.	A transformative approach to community-centered safety and reducing the scope of policing, by re-defining our understanding of safety to be holistic and focus not just on crime prevention but health, wellness, and economic security for all of our residents. While the focus has been on reducing the footprint of policing, we recognize that police play a critical role in our society, and we must determine the right size, focus and function of our Police Department to prevent and respond to crime, while exploring alternative response models and upstream investments in social services to create a healthy, safe and equitable community. <b>Reimagining health and safety</b> , considering allocating resources towards a more holistic approach - one that shifts resources away from policing towards health, education and social services, and is able to meet crises with a variety of appropriate responses. <b>Identifying alternatives to policing and enforcement to reduce conflict, harm, and institutionalization</b> ,	
IMPROVE Improve the City of Berkeley's public safety	introduce alternative and restorative justice models, and reduce or eliminate use of fines and incarceration. A broad, inclusive community process that will result in deep and lasting change to support safety and wellbeing for all Berkeley residents.	
system for residents and communities that have experienced the greatest	Determining the appropriate response to community calls for help including size, scope of operation and powers and duties of a well-trained police department.	
harm from the existing public safety model.	Supporting police by freeing them to focus on what they do best: respond to and investigate crimes.	
REINVEST	Equitable investment in the essential conditions of a safe and healthy community, especially for those who have been historically marginalized and have experienced disinvestment.	
Increase equitable investment in vulnerable communities and for	Providing meaningful safety, continuing critical health and social services, and committing to, and investing in, a new, positive, equitable and community-centered approach to health and safety that is affordable and sustainable.	
those who have been historically marginalized.	Ensuring an appropriately staffed and deployed Police Department while reducing the impact of Police expenditures to the General Fund; Investing in a suite of alternative response services and a sophisticated dispatch system to deploy the most appropriate emergency response in a cost-effective manner.	



### 3 Reimagining Public Safety Team

The Reimagining Public Safety Team has undertaken the substantial task of reshaping the city's approach to public safety, following the City Council's adoption of the <u>July 2020 omnibus motion</u>. This initiative, as noted in the <u>City Manager's report</u>, represents a collective effort, drawing together city departments, community stakeholders, field experts, and the dedicated Reimagining Public Safety Task Force to collaboratively design a new public safety paradigm.

In Phase 1 (2020-2022), the City Manager, leadership team, and city staff actively engaged in comprehensive consultations and strategic planning sessions; their efforts, focused on ensuring that the initiatives underway are well-aligned with both the community's needs and the city council's directives, set the stage leading into Phase 2 (2022-2024).

The table below offers an overview of the Reimagining Public Safety Team's structure for Phase 2, acknowledging the individuals and their collaborative work<sup>2</sup>. It is crucial to emphasize that this initiative is a city-wide effort, reliant on the active involvement of a variety of city staff and community-based subject matter experts throughout its phased implementation. This team is uniquely situated to continue accomplishing this work. Their dedication, passion and leadership around this work is truly exceptional.

Department		RPS Team
	Dee Williams Ridley	City Manager
	LaTanya Bellow	Deputy City Manager
City Manager's Office (CMO)	Anne Cardwell	Deputy City Manager
	Carianna Arredondo	Assistant to the City Manager
		Reimagining Public Safety Project Coordinator
Health Housing and	Dr. Lisa Warhuus	Director, Health Housing and Community Services
Community Services (HHCS)	Katherine Hawn	Senior Management Analyst, HHCS
connuncy services (intes)		RPS Team Lead Representative (HHCS)
	Chief Jennifer Louis	Chief of Police
Police	Lt. Matthew McGee	Lieutenant, Police
	Lt. Matthew McGee	RPS Team Lead Representative (Police)
	Chief David Sprague	Chief of Fire
Fire	Shanalee Gallagher	Program Manager, Fire
		RPS Team Lead Representative (Fire)
Public Works	Liam Garland	Director, Public Works
FUDIC WORKS		RPS Team Lead Representative (Public Works)
City Attorney's Office (CAO)	Brendan Darrow	Assistant City Attorney
City Attornov's Office (CAO)	) Emile Durette	Assistant to the City Attorney
City Attorney's Office (CAO)		RPS Team Lead Representative (City Attorney's Office)

<sup>&</sup>lt;sup>2</sup> As noted in the Executive Summary, this coordination plan is aims to integrate the Assistant to the City Manager, serving as the Reimagining Public Safety Project Coordinator, into the RPS Team and establish a framework for collaborating. Designated City Departments (CMO, HHCS, Police, Fire, Public Works), who have been spearheading this initiative forward, will continue to serve as leads for respective Reimagining Public Safety deliverables. The Assistant to the City Manager will serve as the RPS project coordinator and work collaboratively alongside Departments to catalog and report-out RPS project progress.



### 4 Deliverables and Tasks

At the time of this coordination plan's creation, the Reimagining Public Safety initiative has already been set into motion. City departments, each taking steps in line with their specific mandates and responsibility, are continuing to move forward in their efforts to support this initiative. Department Heads and the designated RPS Team leads will collaborate with the Assistant to the City Manager serving as the RPS project coordinator in identifying and cataloging work that has already been completed, work that is in progress, and future tasks that still require action. This consolidated view will enable effective resource allocation, risk management, and strategic planning, thus ensuring the deliverables are executed in a timely and effective manner.

Department	Deliverable	
	Phase 1	Community Engagement Process
City Manager's Office (CMO)	Phase 2	<ul> <li>Asst. To City Manager – RPS Project Coordinator</li> <li>DEI Officer &amp; Asst to DEI Officer</li> <li>Grant Assistance</li> <li>Department of Community/Public Safety Design</li> <li>Fines/Fees Analysis</li> <li>Ceasefire Analysis, Design &amp; (early) Implementation</li> </ul>
	Phase 3	Ceasefire Implementation     Launch Universal Basic Income Pilot
	Phase 1	Specialized Care Unit <i>Design</i> Bridge Services
Health Housing and Community Services (HHCS)	Phase 2	<ul> <li>Specialized Care Unit Implementation</li> <li>Respite from Gender Violence</li> <li>Needs and Capacity Assessment</li> <li>Violence Prevention and Youth Services</li> <li>Youth Peers Mental Health Response</li> <li>Specialized Care Unit Expansion</li> </ul>
	Phase 3	
Police	Phase 1 Phase 2	<ul> <li>Fair and Impartial Policing</li> <li>Fair &amp; Impartial Policing</li> <li>Beat Study &amp; Staffing Assessment</li> <li>Wellness Funding CIS Contract &amp; PST</li> <li>Staffing – Community Service Officers &amp; Dispatchers</li> </ul>
	Phase 3	BPD Budget & Staffing Update
	Phase 1	Dispatch Analysis Study <i>Design</i>
Fire	Phase 2	Dispatch Analysis Study Implementation
	Phase 3	Dispatch Redesign Application
	Phase 1	BerkDOT Design
Public Works	Phase 2	<ul> <li>BerkDOT Analysis &amp; Implementation</li> <li>Associate Planner for Vision Zero Collision Analysis</li> <li>Expand Downtown Streets Teams</li> <li>Hearing Officers Alternatives to Sanctions/Fines</li> </ul>
	Phase 3	<ul> <li>BerkDOT Implementation</li> <li>Implementation of Public Safety Department</li> </ul>

### **PAGE 2483**

### **5** Assumptions and Constraints

In planning and executing the Reimagining Public Safety initiative, it's crucial to identify the underlying assumptions that guide our strategies, as well as the constraints that may limit our options. This section outlines these assumptions and constraints to provide a structured framework for decision-making, risk management, and effective project implementation on an inter-departmental level.

Assumption/Constraint	Description	Example Detail
Funding	Adequate financial resources will be available for implementing various aspects of the project.	Budget allocation, grants, etc.
runung	Limited funds may restrict the extent of changes or pace implementation.	Budget caps, competing priorities.
Community Symposit	There is strong community support and engagement in the reimagining process.	Community meetings, surveys, etc.
Community Support	Resistance or opposition from certain community groups may slow down the project's pace.	Public protests, negative media attention.
Lesidetia Francisca	Necessary changes in local and state laws will be made to facilitate project goals.	Policy adjustments for unarmed enforcement.
Legislative Framework	Existing laws may limit the types of changes that can be implemented immediately.	State laws on unarmed enforcement.
	Required staff positions will be filled timely and will remain stable throughout the project.	Assistant City Managers, Vision Zero Coordinator, etc.
Staff Recruitment/Retention	Constraints on hiring or retaining the specialized staff required for the project.	Recruitment challenges, staffing shortages, causing delay.
	High attrition rates.	Hiring and training can take up to a year due to added measures in this specialty.
	Technology platforms will effectively support new dispatch and response models.	Software for prioritized dispatch.
Technology	Technological limitations may constrain the speed or effectiveness of new systems or models. Request for Proposals is often a 6-month process. Actual implementation of new systems could take up to two years.	Outdated systems, interoperability issues, extended timelines.



### 6 Project Budget

A budget allocation of up to \$5.3 million<sup>3</sup> has been designated for Fiscal Year 2023-2024. Together with additional grants, the total funding for the Reimagining Public Safety Initiative exceeds approximately \$9 million. Developed based on recommendations from the City Manager, Mayor, and City Council the budget serves as a financial blueprint for responsibly allocating resources and achieving the initiative's objectives. For optimized tracking and reporting, we've established a simple process that involves multiple stakeholders.

#### 6.1 Reporting Process, Frequency, and Deadlines

The given the dynamic nature of the Reimagining Public Safety work, the team will continue to collaborate on identifying and improving best practices for budget process. RPS Project Leads will be responsible for sharing the following information for respective RPS-related deliverables:

Type of Expense	Tracking Information
For Contracted Items	Vendor Name
	<ul> <li>Contract # (if applicable)</li> </ul>
	Budget COA
For Staffing Positions	<ul> <li>Position Filled (Y/N)</li> </ul>
	<ul> <li>Job Description/Posting Link</li> </ul>

Considering the RPS work is funded by the city across FY 2023 and FY 2024, a quarterly reporting cadence is most effective.

By adhering to these guidelines and protocols, we aim to maintain rigorous control and agility while effectively making meaningful progress on the Reimagining Public Safety Initiative.

<sup>3</sup> Subject to change based on bi-annual budget review process and recommendations.





*Gun Violence Prevention (Ceasefire) Related Supporting Documentation* 

**PAGE 3013** 



# **GUN VIOLENCE PREVENTION**

Berkeley, California

#### Abstract

This research extensively reviews the relevant literature on gun crime, crime concentration, gun violence prevention approaches, and small city gun violence prevention taken from other programs. Various interventions are evaluated using specific criteria in the context of Berkeley's "brand" of gun violence. The recommended program is a combination of police and non-police interventions that hopefully brings a holistic sense to the program. This research also makes recommendations as to implementation and program evaluation.

Michelle A. Verger MPP '23

mverger@berkeley.edu

The author conducted this study as part of the program of professional education at the Goldman School of Public Policy, University of California at Berkeley. This paper is submitted in partial fulfillment of the course requirements for the Master of Public Policy degree. The judgments and conclusions are solely those of the author, and are not necessarily endorsed by the Goldman School of Public Policy, by the University of California or by any other agency.



### **Table of Contents**

Executive Summary	5
Statement of Positionality	7
Introduction and Problem Analysis	7
Gun Crimes and Regulations Legal Landscape in Berkeley11	L
Data Analysis Results	?
Hot Spot Analysis12	2
Social Network Analysis	3
Key Criteria1	;
Program components	5
Component #1: Hot Spots Policing/Place-based Policing10	5
Component #2: Hot Spots Policing Version of Problem-Oriented Policing (POP)	1
Social Network Analysis, Focused Deterrence, and Social Services	3
Component #5 Warrants to Remove Firearms from Domestic Abusers (DVROs) and Individuals Posing a Danger to Themselves or Others (GVROs), Court-Issued Protective Orders, and Criminal Protective Orders (CPOs)	)
Component #6 Street Outreach Workers/Violence Interrupters	)
Component #7 Hospital-Based Violence Intervention 22	L
Component #8 Gun Buyback Programs	L
Longer Term Solutions Addressing the Root Causes of Gun Violence	L
Evaluating Components Using Criteria22	L
Hot Spots Policing	L
Hot Spots Version of Problem-Oriented Policing (POP) 2!	;
SNA and Focused Deterrence	5
SNA and Social Services	,
Warrants to Remove Firearms from Domestic Abusers (DVROs), Individuals Posing a Danger to Themselves or Others (GVROs), Court-Issued Protective Orders, and Criminal Protective Orders (CPOs)	3
Street Outreach Workers/Violence Interrupters	)
Hospital Based Violence Intervention	)
Gun Buyback Programs	



Packaged components into programs	31
Alternative #1: Problem Oriented Policing (POP) at Hot Spots + Street Outreach Workers	
Alternative #2: Problem Oriented Policing (POP) at Hot Spots + Street Outreach Workers + SNA Focus	
Alternative #3: Problem Oriented Policing (POP) at Hot Spots + Street Outreach Workers + SNA Focus + Social Services	ed Deterrence
Program recommendation	32
Implementation	32
POP at Hot Spots	33
Focused Deterrence/Custom Notifications	
Street Outreach Workers	
Social Services	
Program Evaluation	
Program Evaluation Recommendation	
Conclusion	
Appendices	
Appendix A: Research Approach and Methodology	
Overview of Research Sources	
Interview Protocol	
Interview Practices Employed	
Interview Subjects	
Appendix B Literature Review	
Crime Concentration/Place-Based Policing	
Gun Buyback Programs	
Hot Spots Policing	
Problem Oriented Policing.	
Social Network Analysis as it Relates to Gun Violence	
Gangs and Gang Membership Domestic Violence and Firearm Accessibility	
Hospital Based Violence Intervention Programs (HVIPs)	
Focused Deterrence (Custom Notifications)	
Street Outreach Teams/Violence Interrupters	
Root Causes of Gun Violence	
Appendix C Visualizations	
Hot Spot Visualizations	
Social Network Analysis Visualizations	





Appendix D Criteria Matrix	
References	



### **Executive Summary**

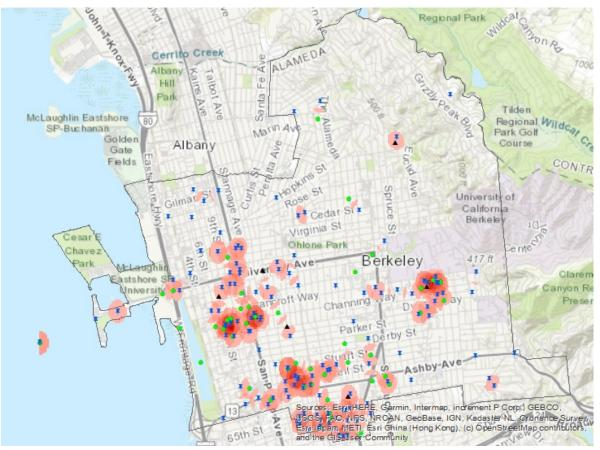
Gun violence in Berkeley is rising rapidly and becoming a city-wide concern. As such, the City Council has affirmed a \$1 million budget for "Berkeley Ceasefire" that will fund non-police interventions. Within the police department, the Gun Violence Intervention Working Group of the Berkeley Police Department is partnering with a UC Berkeley researcher to develop a program that incorporates both police and non-police interventions.

Causes of this steep rise in gun violence – from seven to over 50 annually in the last five years – are several. 4% have been fatal, 21% have resulted in injury, and 75% were simply "shots fired". First, Berkeley's problem is in the context of skyrocketing gun violence nationwide and regionally. Second, the proliferation of ghost guns makes it even more difficult to suppress supply-side dynamics. Third, street-crew shootings and domestic violence make up some portion of shootings. However, much of the gun violence is not categorized and cannot be attributed to any one cause.

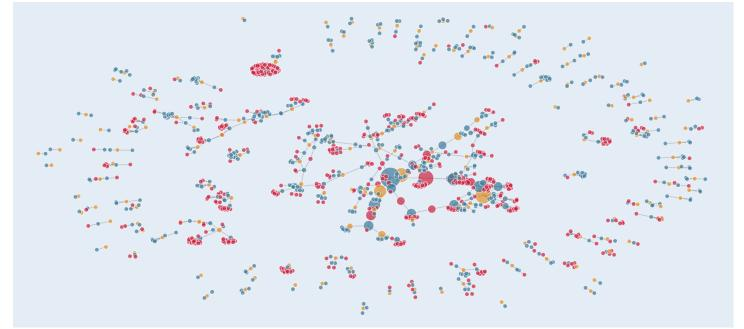
This research employs mixed methods. Qualitatively, an extensive literature review was done on major topics around gun violence and prevention, and interviews with experts and practitioners were conducted. Quantitatively, I calculated geospatial point density using ArcGIS to locate "hot spots" and I performed social network analysis (SNA) to identify networks relevant to gun violence. Geospatially, I identified seven key locations for the department and community to focus interventions on. SNA revealed key ideal recipients of both social service outreach and focused deterrence measures.



### Berkeley Public Policy The Goldman School



Hot Spots Identified



Berkeley Shootings Social Network of Offenders and Victims



I considered a basic version of hot spots policing, a problem-solving version of hot spots policing, SNA-based focused deterrence, SNA-based social services, warrants to remove firearms from domestic abusers, street outreach workers, and hospital-based violence intervention programs as components to form a comprehensive gun violence prevention program. Ultimately, I concluded that four of these components will form the basis of the recommendation – problem solving at hot spots, focused deterrence, social services, and street outreach workers. This program option is advantageous because it is holistic and erodes gun violence from multiple angles. Additionally, if one approach is clearly not working or is running up too high of a cost, it can be cut and other portions of the program can remain ongoing instead of rebuilding a new program from scratch. This program should be monitored as closely as possible during its first year followed by an annual pre-test post-test evaluation to determine how close the program is to meeting the benchmark of 10% fewer shootings per year.

Intervention	Description
POP at Shooting Hot Spots	Random patrol idles at and checks on hot spots for 15-20 minutes. Officer notes events, people, or problems that facilitate crime at hot spot.
SNA Focused Deterrence	Social Network Analysis is used to identify who is most likely to be involved in future gun violence and a CBO and police deliver a "hard" deterrence message and the community delivers a "soft" extension of help or social services.
SNA Social Services Outreach	Connected to above but can be done without deterrence. SNA is used to identify people who are at risk and to extend wraparound social services to them, tailored to their specific needs. Case management ideal.
Street Outreach Workers	These individuals have connections to the community and carry legitimacy in their work to diffuse conflict, stop retaliation, and urge non-violence. They also help people exit a violent lifestyle.

### Statement of Positionality

I am a white skinned, queer, Latinx woman. I am Venezuelan American. I have never been shot or involved in any violent crime. This research and its findings are part of my Master's thesis, for the Advanced Policy Analysis course at the Goldman School of Public Policy at the University of California, Berkeley.

### Introduction and Problem Analysis

I recommend that Berkeley implement a multi-pronged, holistic gun violence prevention program that incorporates problem-solving at hot spots, street outreach, targeted focused deterrence and social services.

The number of incidents involving firearms is sharply rising in Berkeley, California, a small city in the San Francisco East Bay. Berkeley is not alone. The nation has seen a dramatic rise in gun violence in all cities, spurring policymakers and public safety practitioners to find solutions. The Berkeley Police Department's Gun Violence Intervention Working Group, city councilmembers, and community leaders are searching for near-term strategies to reduce gun violence.



Page 85 of 151

## **APPENDIX N**

Many gun violence intervention programs have been developed throughout the country, focusing on everything from place-based or "hot spots" policing to public health epidemiological modeling to a combination of several approaches. There have also been many programs that integrate other city services and departments, as well as Community-Based Organizations (CBOs). All of these programs have all had varying effects and results, not to mention costs and personnel. The challenge Berkeley has is to design a multi-pronged program that is uniquely suited to its mode of gun violence and to also develop a monitoring and evaluation process that the department will implement after some time has passed. Existing models typically have a multi-pronged approach, and often include both police activities and activities taken on by other city departments or CBOs.

Let it be noted that for the purposes of this research problem and design, "gun violence" will be defined as firearm violence between two or more people, and classified as either "shots fired", shooting-related injury, or shooting-related death. This provides clarity that suicides, although a majority (roughly two-thirds) of firearm violence incidents in the United States<sup>1</sup>, are not within the scope or aim of this particular project.

In 2020, Berkeley's \$1 million Ceasefire Program<sup>2</sup> was proposed by the City Council<sup>3</sup> in response to an alarming rise in shootings – 39 that year. In 2021 there were 50 incidents of gun violence and in 2022 even more, resulting in three dead and 15 injured.<sup>4</sup> Over the past five years, shootings have risen from 15 in 2017 to 53 in 2022 – an increase of over 353%.<sup>5</sup> The population of Alameda County has fallen since the 2020 census, primarily attributed to the pandemic.<sup>6, 7</sup> Berkeley's population likewise has dropped to 117,145 in 2021.<sup>8</sup> So, there are approximately 45 shootings per 100,000. But, calculating only for injuries and deaths due to firearm violence, that figure drops to approximately 13 per 100,000. For injuries alone the rate is 10 per 100,000. The rate of gun deaths, however, is just 2.6 – far smaller than the state rate of 9 per 100,000. I was unable to find shots fired or firearm injury data for the state as a whole.

This is a policy problem because the police department is in charge of public safety for the City of Berkeley. This charge is represented through city budgeting, city regulations, and internal police policies. Gun violence is a clear threat to public safety and public health, one that represents injuries and loss of life. "Effective violence prevention is

<sup>5</sup>Id.



<sup>&</sup>lt;sup>1</sup> Wintemute, Garen J. "The Epidemiology of Firearm Violence in the Twenty-First Century United States." *Annual Review of Public Health*, vol. 36, no. 1, Mar. 2015, pp. 5–19. *DOI.org (Crossref)*, https://doi.org/10.1146/annurev-publhealth-031914-122535.

<sup>&</sup>lt;sup>2</sup> The goal of the Ceasefire Program, formally the "Violence Intervention Initiative", is to identify community members most likely to engage in violence and surround them in "circles of care" like drug rehabilitation, job training, and available social workers. This is what the fiscal year 2023-2024 budgets for the Ceasefire Program: one full time director, one program manager, five life coaches, three outreach workers, a fringe estimate, and gun violence problem analysis.

<sup>&</sup>lt;sup>3</sup> "Ceasefire Off Agenda Memo- Update Violence Intervention Initiative Berkeley Ceasefire.Pdf." *Google Docs*, https://drive.google.com/file/d/1ESpeLFADzRbLVNRBR6Ujdi1Uu4PwyFE1/view?usp=embed\_facebook. Accessed 18 Jan. 2023.

<sup>&</sup>lt;sup>4</sup>*Current Trends*. Berkeley Police Department, Transparency Hub https://bpd-transparency-initiative-berkeleypd.hub.arcgis.com/pages/current-trends. Accessed 25 Jan. 2023.

<sup>&</sup>lt;sup>6</sup> Base population of 2020 census for entire county is 39,538,245. Census estimate for 2022 is 39,029,342.

<sup>&</sup>lt;sup>7</sup> Bureau, U. C. (n.d.). *County population totals and components of change: 2020-2022*. Census.Gov. Retrieved May 5, 2023, from https://www.census.gov/data/datasets/time-series/demo/popest/2020s-counties-total.html

<sup>&</sup>lt;sup>8</sup> U. S. Census bureau quickfacts: Berkeley city, California. (n.d.). Retrieved May 4, 2023, from https://www.census.gov/quickfacts/berkeleycitycalifornia

Page 86 of 151

## **APPENDIX N**

fundamental to community and economic development, mental health, and a decent quality of life".<sup>9</sup> Gun violence is also a problem that can be addressed through policy formation and change. This policy formation and change has occurred in cities throughout the country, so there are many blueprints for Berkeley to follow.

"Public safety is foundational to human development, economic development, and a civilized life – and communities beset by violence in all those respects...Gun violence is a multifaceted problem requiring a multifaceted response. But an essential component of any comprehensive effort is more effective policing. Most instances in which one person shoots another are crimes. The police offer a unique capacity for violence prevention that has no good substitute from other institutions, and effective policing could prevent much of the shooting." – Braga and Cook, 2022<sup>10</sup>

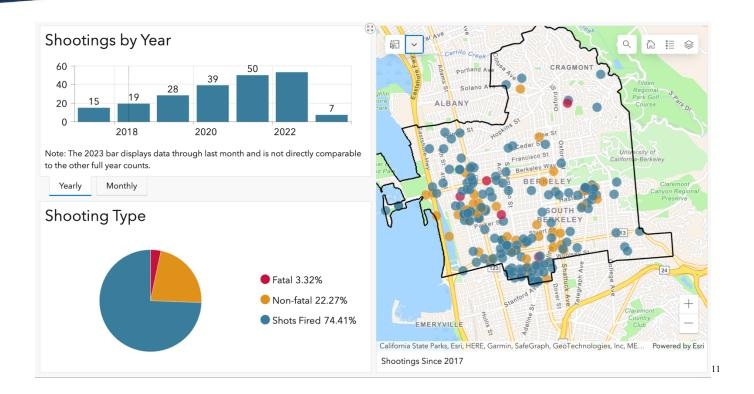
This project is best defined as "programmatic", "prescriptive", and "evaluative". The goal of this project is to design a program for Berkeley to adopt – some policy prescription is needed to do that. And on the back end the program needs a way to be evaluated so that future versions integrate past successes or failures into better addressing the causes of gun violence.

It became clear to the Berkeley City Council that this rise was steep and unusual, prompting action. They are prominent stakeholders in the perseverance of said action, whatever it may be – Berkeley Ceasefire and additional measures taken. But more importantly, so are Berkeley's inhabitants, workers, and passersby. Over the last several years in Berkeley, families of victims and concerned citizens have held rallies for change as well as vigils in memory of those killed. However, "shots fired" and "shooting-related injuries" affect even more people – not just those directly involved but also their greater neighborhood and even the whole city. Promoting a Berkeley that feels and *is* safe to all people, however lofty, is a theme of this project.

Geographic specificity here matters. Northeast Berkeley neighborhoods Northside etc.) and the Berkeley hills area (Cragmont etc.), simply put, experience less gun violence of all varieties as defined in this project. Clearly from the map on Berkeley Police Department's "Transparency Hub", South (of UC Berkeley) and West Berkeley are where a majority of gun violence incidents occur and where we should be focused.

<sup>&</sup>lt;sup>9</sup> Braga, A. A., & Cook, P. J. (2023). Policing gun violence: Strategic reforms for controlling our most pressing crime problem. Oxford University Press.





*Who* is involved in these incidents matters too. South and West Berkeley are home to more people of color, people that are lower income, and who live in more of a "city-scape" proximate to Oakland and the water. In Berkeley, most perpetrators of gun violence in Berkeley are African American and victims are predominantly African American.<sup>12</sup> Nationwide, "Homicide risk is concentrated to a remarkable degree among Black males through much of the life span. At ages 20-29 in 2012, the firearm homicide rate for Black males was at least five times higher than that for Hispanic males and at least 20 times that for White males."<sup>13</sup> This is true for Berkeley as well. Arrested subjects, suspects, and detainees were 81% male and 19% female. They were 67% Black, 19% Hispanic, 9% white, 4% Asian, and 2% other. For firearm victims, they were 58% male, 42% female, 40% white, 25% Black, 13% other, 12% Hispanic, and 10% Asian. Notably, this includes victims of property crime, who are more likely to be white, and which distorts the racial percentages of victims. Excluding "shots fired" entirely for victims in order to exclude property damage, the race breakdown does change: 37% Black, 30% white, 15% Hispanic, and 13% other.<sup>14</sup> These figures are for all shootings.

This report does seek to know the "*why*". We are interested in *who* is involved in gun violence, *where* the incident took place, *what* happened, and *how* individuals were affected (injury, loss of life, fear). But crucially, "*why*" gun violence is occurring, and occurring the ways that it currently does in Berkeley, will illuminate our pursuit of the right gun violence



<sup>&</sup>lt;sup>11</sup> Current trends. (n.d.). Retrieved March 7, 2023, from https://bpd-transparency-initiative-berkeleypd.hub.arcgis.com/pages/current-trends

<sup>&</sup>lt;sup>12</sup> Berkeley Police Department, 2023

<sup>&</sup>lt;sup>13</sup> Wintemute, Garen J. "The Epidemiology of Firearm Violence in the Twenty-First Century United States." *Annual Review of Public Health*, vol. 36, no. 1, Mar. 2015, pp. 5–19. *DOI.org (Crossref)*, https://doi.org/10.1146/annurev-publhealth-031914-122535.

<sup>&</sup>lt;sup>14</sup> Berkeley Police Department, 2023

prevention program and program evaluation. Generally, gun violence is rising in Berkeley because nationwide, cities are seeing spikes in gun violence, locally ghost guns are proliferating, there is some gang- and street-crew gun violence, and there is some firearm-related domestic violence. However, the majority of gun violence cases are not specific to any category and is "random". This is especially true of when police arrive on scene, possibly have witnesses, but only identify shell casings and do not apprehend a suspect. This happens more often than not.

The client in this case should seek to sustain a continued decrease in gun violence incidents, year after year. The Center for Criminal Justice Violent Crime Working Group states that city leaders and criminal justice advocates should aim for an annual homicide and violent crime reduction of 10% because that goal is both tangible and realistic for cities.<sup>15</sup> At Berkeley's volume, that's about six shootings per year. Such a benchmark is helpful but not strict. Any reduction is a good sign and obviously exceeding it is welcome.

Long term, Berkeley should hope to get back to the 2017 rate of less than ten annual gun violence incidents. Over the course of less than ten years, we should expect to return to 2017 levels. If we are to expect the pandemic to continue subsiding, addressing gun violence with a holistic program should decrease gun violence now faster than it rose over the past five years due with that anomaly.<sup>16</sup> This is what happened in Champaign, Illinois after they implemented their multipronged, holistic *Blueprint* program.<sup>17</sup> The program should be monitored closely in its first year, following a very thorough annual evaluation. Then, each year there should be an analysis of shootings that occurred, what form gun violence is taking over time, and how close the city is to that 10% reduction.

### Gun Crimes and Regulations Legal Landscape in Berkeley

In California, a background check is done at the point of sale for every firearm sold. It requires that everyone with a concealed carry permit complete a training that includes shooting a gun. Open carry requires a permit or is barred altogether, and the state can bar concealed carry permits to be issued to anyone they deem dangerous. The state has so far refused to enact a "Shoot First" law, also known as a "Stand Your Ground" law. Assault weapons are prohibited, except where they have been grandfathered in or modified to be "California compliant". New handguns are required to have childproofing features and microstamping technology – which marks bullets and cartridge cases with a unique fingerprint each time the firearm is discharged. To abide by state law, firearms must be stored locked, unloaded, and separate from ammunition when a child under 18 can or will access the firearm. Ghost guns are regulated (this is not particularly enforceable), high capacity magazines are prohibited, and there is no legal immunity for the gun industry. Officials are required to trace all guns recovered at crime scenes.

People with violent misdemeanors, felonies, hate crime convictions, a short-term emergency order in place (for domestic abusers), or a history of stalking are prohibited from possessing a firearm. Domestic abusers with misdemeanor convictions or restraining orders in place, and stalkers must relinquish their weapons. Fugitives and those who have been involuntarily committed or deemed a danger to themselves or others are barred from possessing a

<sup>&</sup>lt;sup>16</sup> *Gun violence prevention and response.* (n.d.). City of Champaign. Retrieved May 4, 2023, from https://champaignil.gov/police/resources/gun-violence-prevention-and-response/



<sup>&</sup>lt;sup>15</sup> "Saving Lives: Ten Essential Actions Can Take to Reduce Violence Now." *Council on Criminal Justice*, 12 Jan. 2022, https://counciloncj.org/10-essential-actions/.

Page 89 of 151

## **APPENDIX N**

weapon. Law enforcement, immediate family members, employers, coworkers, teachers, roommates, people with a child in common or who have a dating relationship in California can petition the court to temporarily take away gun access for those in crisis. There are no guns allowed in K-12 schools, on college campuses, at the state capitol, or in political demonstrations. Dealers are required to be licensed, are barred from completing sales while background checks are ongoing, must release their sales records to law enforcement and notify law enforcement when someone barred from doing so attempts to purchase a weapon. Finally, there are waiting periods to buy a gun. These are the foundational laws related to firearms in California.<sup>18</sup>

California also allows localities to enact their own gun safety laws. In Berkeley, discharging a firearm is illegal in all cases *except* where law enforcement is concerned or a citizen is acting in assisting an officer. Violation of this law is a misdemeanor and shall be punished by a fine of not more than one thousand dollars, or by imprisonment not to exceed six months, or by both such fine and imprisonment.<sup>19</sup> Right now in Berkeley, there is "a rise in detection and seizure of firearms lacking serial numbers or other identifying markings, commonly known as "ghost guns"".<sup>20</sup> They are prohibited by city ordinance but have been linked to many shootings over the last several years. Each possession and use of a ghost gun (or part or frame of a ghost gun) is a Class 1 misdemeanor. In 2022, BPD seized 47 ghost guns and 72 other guns. It is a rising problem, complicating tracing guns to crimes and to people.

### Data Analysis Results

#### Hot Spot Analysis

Hot spot analysis of shootings in Berkeley shows that they are concentrated at about seven specific sites. ArcGIS was used to do geospatial analysis on five years of shooting data in Berkeley. Because there were fewer than 2,000 data points, we were unable to run Cluster, Hot Spot, or Optimized Hot Spot analysis. Instead, Point Density analysis was used as it can run for smaller datasets.<sup>21</sup>

We knew broadly already that the south (of UC Berkeley) and west parts of Berkeley are where most shootings occur. Although at first shootings appeared to be clustered along long corridors, our Point Density analysis allowed us to further demonstrate what intersections and city blocks are statistically significant points of convergence that deserve attention. Seven locations were foremost identified by the software: 63<sup>rd</sup> Street & King Street, Acton Street & Russell Street, Channing Street & 8<sup>th</sup> Street, Channing Street & San Pablo Avenue, Durant Street & Sather Street, Harmon Street & Sacramento Street, and Oregon Street & Park Street (San Pablo Park). Identifiable to BPD from experience is the site just south of UC Berkeley, San Pablo Park, and two sites on Channing that relate to public housing where chronic

<sup>&</sup>lt;sup>21</sup> The Point Density Tool calculates a magnitude-per-unit area from point features that fall within an area around each cell. The sum value of points within a search area (neighborhood) is divided by the search area size to get each cell's density value. Conceptually, a neighborhood is defined around each raster cell center, and the number of points that fall within the neighborhood is totaled and divided by the area of the neighborhood. calculates the magnitude per unit area from point features within a neighborhood.

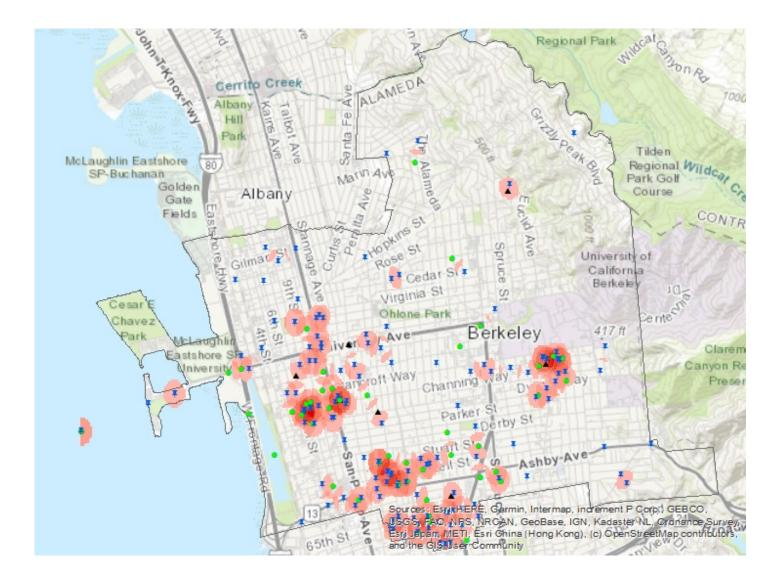


<sup>&</sup>lt;sup>18</sup> California. (n.d.). Everytown Research & Policy. Retrieved April 8, 2023, from https://research.www.everytown.org/rankings/state/california/

<sup>&</sup>lt;sup>19</sup> Ch. 13.72 Discharge of Firearms. (n.d.). Berkeley Municipal Code. Retrieved April 8, 2023, from https://berkeley.municipal.codes/BMC/13.

<sup>&</sup>lt;sup>20</sup> Ch. 13.73.010 Non-Serialized Firearms. (n.d.). Berkeley Municipal Code: PROHIBITION OF POSSESSION OR SALE OF NON-SERIALIZED, UNFINISHED FIREARM FRAMES OR RECEIVERS AND NON-SERIALIZED FIREARMS. Retrieved April 17, 2023, from https://berkeley.municipal.codes/BMC/13.73.010

offenders are known to reside. Below we have shown the full picture of the city with the Point Density layered on top. A zoomed in portrait of each of one can be found in Appendix C.



Temporal analysis of shootings in Berkeley reveals very little. There are not clear patterns about how shooting locations have changed over the last five years. There does not seem to be an identifiable pattern when viewing the shootings by quarter year.

#### Social Network Analysis

"By identifying high-risk individuals and transmission pathways that might not be detected by other means, a contagionbased approach could detect strategic points of intervention that would enable measures to proactively reduce the trauma associated with gun violence rather than just react to past incidents...such a contagion-based approach is centered on the

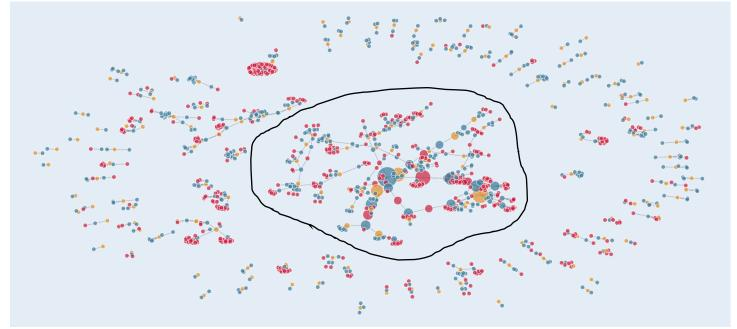


Page 91 of 151

## **APPENDIX N**

subjects of gun violence and...has the potential to move the larger public dialogue on gun violence away from efforts that rest largely on geographic or group-based policing efforts that tend to disproportionately affect disadvantaged minority communities." – Green, Horel, and Papachristos  $(2017)^{22}$ 

Social Network Analysis allowed us to see clearly that what Berkeley has is akin to other cities. We have a large network of incidents, suspects/detained parties/arrested, and victims. Within that network is a denser, more interconnected network at the center compared to the larger network. See below:



It is important that the distal effects of exposure are considered. With any SNA intervention, we should include not just immediate ties to victims and perpetrators but also their indirect 2<sup>nd</sup> degree and higher order ties.<sup>23</sup> Likelihood of victimization is two to three times greater if one has a social tie to a victim than if they have no exposure to victims.<sup>24</sup> This accounts for how transmissible victimization within networks.<sup>25</sup> In Boston's Cape Verdean network, researchers found 85% of victims in the large component.<sup>26</sup> In Newark, 33% of all shootings occurred in network components compromising approximately less than 4% of the entire population.<sup>27</sup> Clustering also occurs *within* a network – you can

<sup>24</sup> Id.

<sup>25</sup> Green, B., Horel, T., & Papachristos, A. V. (2017). Modeling contagion through social networks to explain and predict gunshot violence in Chicago, 2006 to 2014. *JAMA Internal Medicine*, *177*(3), 326. https://doi.org/10.1001/jamainternmed.2016.8245

<sup>26</sup> Papachristos, A. V., Braga, A. A., & Hureau, D. M. (2012). Social networks and the risk of gunshot injury. *Journal of Urban Health*, 89(6), 992–1003. https://doi.org/10.1007/s11524-012-9703-9

<sup>27</sup> Papachristos, A. V., Braga, A. A., Piza, E., & Grossman, L. S. (2015). The company you keep? The spillover effects of gang membership on individual gunshot victimization in a co-offending network: gang membership, networks, & victimization. *Criminology*, *53*(4), 624–649. https://doi.org/10.1111/1745-9125.12091



<sup>&</sup>lt;sup>22</sup> Green, B., Horel, T., & Papachristos, A. V. (2017). Modeling contagion through social networks to explain and predict gunshot violence in Chicago, 2006 to 2014. *JAMA Internal Medicine*, 177(3), 326. https://doi.org/10.1001/jamainternmed.2016.8245

<sup>&</sup>lt;sup>23</sup> Papachristos, A. V., Wildeman, C., & Roberto, E. (2015). Tragic, but not random: The social contagion of nonfatal gunshot injuries. *Social Science & Medicine*, *125*, 139–150. https://doi.org/10.1016/j.socscimed.2014.01.056

Page 92 of 151



see dense pockets of individuals connected to each other by a small number of ties. While perhaps not as extreme, Berkeley's network follows a similar dynamic, as is visually apparent.

### Key Criteria

**Do not allow non-police interventions in a program to amount to more than the allotted \$1 million.** Berkeley Police explained to me that that budget was for non-police interventions. The annual Ceasefire budget that was passed by the City Council is for non-police interventions of one million dollars in sum. Anything of that nature under the umbrella of the program cannot exceed this amount annually. This is the most difficult criterion to fulfill, as we will see that most non-police program elements likely surpass this budget. It is probable more funds will need to be procured, and demonstrated project success will help the city to prioritize and justify more funding.

**Reduction of shootings by 10% per year.**<sup>28</sup> For Berkeley this amounts to about 5 shootings per year. This is the basic measure of effectiveness for the project, supported by literature – specifically it is the recommendation to law enforcement by the Council on Criminal Justice. This criterion is essential, although it may take time to achieve. Any reduction should be seen as a success. But, the program should be flexible enough to allow for alterations to be made continually to enable the program to get to a 10% reduction in shootings annually.

The program needs to be workable to the City Manager's Office that will authorize the program. This report will be read and implemented by the Office of the City Manager. It is necessary that the report is understandable from their point of view and also acceptable from a political standpoint. The city is still hiring for the specific position of Assistant to the City Manager so it is impossible to know the constraints they will bring to the project.

This program needs to avoid delegitimizing the Berkeley police, instilling fear of crime in Berkeley residents, and decreasing the community's collective efficacy.<sup>29, 30</sup> These metrics are signs that the community-police relationship is breaking down. Police legitimacy means that the public consents to police authority and sees their part of the contract as obeying city laws. Crime spikes or hostility toward police are signs that police legitimacy is decreasing. Fear of crime can occur when a portion of the city is visually seeing more police in their immediate vicinity and interpreting this as a sign that crime has increased. When fear of crime increases in a city, fewer people interact with their neighbors or report incidents that they feel are happening all the time. Collective efficacy is the social cohesion of a group, which allows for residents to enforce mutually agreed upon norms and rules for their neighborhood. Ensuring community-police relationship success is critical to the mission of reducing gun violence. Even if short-term goals are achieved, a breakdown could offset any gains in long-term crime control.<sup>31</sup> A community survey or way for residents to evaluating this

<sup>&</sup>lt;sup>30</sup> Weisburd, D., & Telep, C. W. (2014). Hot spots policing: What we know and what we need to know. *Journal of Contemporary Criminal Justice*, *30*(2), 200–220. https://doi.org/10.1177/1043986214525083



<sup>&</sup>lt;sup>28</sup> Saving lives: Ten essential actions cities can take to reduce violence now. (2022, January 12). *Council on Criminal Justice*. https://counciloncj.org/10-essential-actions/

<sup>&</sup>lt;sup>29</sup> Weisburd, D., Bushway, S., Lum, C., & Yang, S.-M. (2004). Trajectories of crime at places: A longitudinal study of street segments in the city of Seattle\*. *Criminology*, *42*(2), 283–322. <u>https://doi.org/10.1111/j.1745-9125.2004.tb00521.x</u>

Page 93 of 151

## **APPENDIX N**

metric. If funds allow, having a polling agency do this work formally would go a long way to ensuring the health of the community-police relationship.

**Continually monitor the program and analyze progress to ensure success.** Ensure that there are personnel to monitor and evaluate the program in its infancy and on the annual. Both budget and effectiveness need to be monitored. The budget constraints are above, and it needs to be reviewed not only annually but as the program goes along to make sure that non-police interventions will not exceed the one million dollar figure at year's end. In terms of effectiveness we know that our aim is about 5 fewer shootings per year. *But,* we want to stay in touch with different safety practitioners to make sure that what is being seen and heard on the ground lines up with this goal – even before the year is over.

**Use of police and non-police resources.** It is well known that the police are not a multitool for all public safety issues. Many issues can be addressed or improved using city services or community-based organizations (CBOs). The gun violence intervention program needs to utilize both the capabilities of law enforcement and the different services available through the city or CBOs.

### Program components

#### Component #1: Hot Spots Policing/Place-based Policing

Based on a long history of experimental and quasi-experimental studies and evidence, it is now known that hot spots policing – focusing on places not people – is an effective crime prevention strategy.<sup>32, 33, 34</sup> Hot spots are identified by creating a crime map, usually with a GIS mapping system, plotting incidents, and using one of the various mathematical hot spot tools to highlight where crime convergence is unusually high compared to other micro-units of a city. Police randomly idle at hot spots every several hours and remain there for 15-20 minutes.<sup>35</sup> An absolute minimum of 10 minutes must be spent there to have a crime control effect and some "survival time".<sup>36</sup> Survival time is the amount of time after police leave that an area remains disorder- and crime-free.<sup>37</sup> Koper (1995) studied the residual deterrent effects of police patrols in hot spots and whether longer "dosages" (time spent at a hot spot) created stronger effects. He found that each additional minute of police presence increased survival time by 23%.<sup>38</sup>

Two theories underpin this strategy. First, deterrence: police can maximize crime and disorder reduction at hot spots simply by being visible randomly and intermittently, thus maximizing deterrence and minimizing the amount of

<sup>37</sup> Id.

<sup>38</sup> Id.



<sup>&</sup>lt;sup>32</sup> Weisburd, D., & Telep, C. W. (2014). Hot spots policing: What we know and what we need to know. *Journal of Contemporary Criminal Justice*, *30*(2), 200–220. https://doi.org/10.1177/1043986214525083

<sup>&</sup>lt;sup>33</sup> Braga, A. A., Papachristos, A. V., & Hureau, D. M. (2010). The concentration and stability of gun violence at micro places in Boston, 1980–2008. *Journal of Quantitative Criminology*, 26(1), 33–53. https://doi.org/10.1007/s10940-009-9082-x

<sup>&</sup>lt;sup>34</sup> Skogan, W. G., & Frydl, K. (2004). Fairness and effectiveness in policing: The evidence. National Academies Press.

<sup>&</sup>lt;sup>35</sup> Koper, C. S. (1995). Just enough police presence: Reducing crime and disorderly behavior by optimizing patrol time in crime hot spots. *Justice Quarterly*, *12*(4), 649–672. https://doi.org/10.1080/07418829500096231

<sup>&</sup>lt;sup>36</sup> Id.

Page 94 of 151

unnecessary time spent at hot spots. Second, crime opportunity reduction: police presence modifies the opportunity structure to cause crime and disorder at hot spots.<sup>39</sup>

The concern has often been, if you are patrolling certain micro-locations more often, you might encounter negative crime spillover effects to neighboring areas as the hot spot is recognized to encounter police more often.<sup>40</sup> However, several studies have shown that what is more likely is the diffusion of crime control benefits into the surrounding areas, not crime displacement.<sup>41, 42, 43, 44</sup>

In one small city in the Midwest, continual adjustment of hot spots, and active management and tracking of patrols helped keep officers diligent as a trend has been that effectiveness of this intervention decreases over time. This study showed that without deep problem solving efforts, a sustained visible presence approach can also serve to impact crime over the long run.<sup>45</sup> This strategy can easily be operationalized for Berkeley gun violence. For this report, hot spot analysis was run and seven locations were identified [12].

#### Component #2: Hot Spots Policing Version of Problem-Oriented Policing (POP)

The same theories of deterrence and opportunity reduction underlie POP at hot spots. Braga (2012) found that POP programs that incorporate hot spots policing produced effect sizes more than double those produced by hot spots studies only on police presence.<sup>46</sup> POP is associated with statistically significant impacts on crime reduction and shows no evidence of crime displacement.<sup>47</sup>

The first step to POP at each hot spot is identifying the spots, bumping up police presence for the near future, and spending that same 15 minutes every few hours of patrol at the spot, patrolling and scanning for potential problems

<sup>43</sup> Weisburd, D., Wyckoff, L. A., Ready, J., Eck, J. E., Hinkle, J. C., & Gajewski, F. (2006). Does crime just move around the corner? A controlled study of spatial displacement and diffusion of crime control benefits. *Criminology*, *44*(3), 549–592. https://doi.org/10.1111/j.1745-9125.2006.00057.x

<sup>44</sup> Bowers, K. J. (2004). Prospective hot-spotting: The future of crime mapping? *British Journal of Criminology*, 44(5), 641–658. https://doi.org/10.1093/bjc/azh036

<sup>47</sup> Hinkle, J. C., Weisburd, D., Telep, C. W., & Petersen, K. (2021). Problem-oriented policing for reducing crime and disorder: An updated systematic review and meta-analysis. *CrimRxiv*. https://doi.org/10.21428/cb6ab371.5277ad69



<sup>&</sup>lt;sup>39</sup> Braga, A. A., Turchan, B. S., Papachristos, A. V., & Hureau, D. M. (2019). Hot spots policing and crime reduction: An update of an ongoing systematic review and meta-analysis. *Journal of Experimental Criminology*, *15*(3), 289–311. https://doi.org/10.1007/s11292-019-09372-3

<sup>&</sup>lt;sup>40</sup> Weisburd, D., & Telep, C. W. (2014). Hot spots policing: What we know and what we need to know. *Journal of Contemporary Criminal Justice*, *30*(2), 200–220. https://doi.org/10.1177/1043986214525083

<sup>&</sup>lt;sup>41</sup> Braga, A. A., Turchan, B. S., Papachristos, A. V., & Hureau, D. M. (2019). Hot spots policing and crime reduction: An update of an ongoing systematic review and meta-analysis. *Journal of Experimental Criminology*, *15*(3), 289–311. https://doi.org/10.1007/s11292-019-09372-3

<sup>&</sup>lt;sup>42</sup> Sherman, L. W., & Weisburd, D. (1995). General deterrent effects of police patrol in crime "hot spots": A randomized, controlled trial. *Justice Quarterly*, *12*(4), 625–648. https://doi.org/10.1080/07418829500096221

<sup>&</sup>lt;sup>45</sup> Koper, C. S., Lum, C., Wu, X., & Hegarty, T. (2021). The long-term and system-level impacts of institutionalizing hot spot policing in a small city. *Policing: A Journal of Policy and Practice*, *15*(2), 1110–1128. https://doi.org/10.1093/police/paaa096

<sup>&</sup>lt;sup>46</sup> Braga, A. A. (2008). Problem-oriented policing and crime prevention (2nd ed). Willow Tree Press.

Page 95 of 151

## **APPENDIX N**

using the SARA method (see Literature Review [50]). Regarding what to do at each spot, most traditionally the S.A.R.A. method (Scanning-Analysis-Response-Assessment) is used when applying POP.<sup>48</sup>

Police presence is theorized to deter would-be criminal acts from occurring, and this bears out in the research.<sup>49</sup> This deterrence is key, but in practice it cannot go on forever. While there, police document problems that could facilitate crime, whether they be social or environmental. That is where other entities, and the police department staff that liaises with them, come into play. Depending on the unique environment of each hot spot, the department would come together and determine what non-police interventions would transform the location. This could involve street teams to diffuse possibly violent situations, street lighting, the addition of green space, among many other interventions. If these transformations cause the area to be perceived differently by would-be criminals (again, this bears out in the research), the program's impact has the staying power to continue to deter gun violence longer than simply patrolling hot spots.

#### Social Network Analysis, Focused Deterrence, and Social Services

Some social network analysis (SNA) was done for this report. Further SNA may have to be done as time passes or as other alternatives are identified. "Gunshot violence follows an epidemic-like process of social contagion that is transmitted through networks of people by social interactions."<sup>50</sup> Social network analysis allows police to see clearly which people are most connected to incidents of gun violence and either victims or perpetrators of gun violence.<sup>51, 52, 53</sup> Studies show that it is these individuals who are most at risk of becoming involved in gun violence for the first time or again. The theories of change here are deterrence and social supports.

#### Component #3: SNA and Focused Deterrence/Custom Notifications

From SNA the police can identify those most at-risk of gun violence perpetration or victimization. The task then is to deliver a message that violence will no longer be tolerated in the community and that any violence will be met with swift consequences. Champaign, Illinois has a program where these "custom notifications" are not done by law enforcement

<sup>51</sup>Zeoli, A. M., Pizarro, J. M., Grady, S. C., & Melde, C. (2014). Homicide as infectious disease: Using public health methods to investigate the diffusion of homicide. *Justice Quarterly*, *31*(3), 609–632. https://doi.org/10.1080/07418825.2012.732100

<sup>&</sup>lt;sup>53</sup> Papachristos, A. V., Wildeman, C., & Roberto, E. (2015). Tragic, but not random: The social contagion of nonfatal gunshot injuries. *Social Science & Medicine*, *125*, 139–150. https://doi.org/10.1016/j.socscimed.2014.01.056



<sup>&</sup>lt;sup>48</sup> Eck, J. E., & Spelman, W. (1987). *Problem-solving: Problem-oriented policing in Newport News*. U.S. Dept. of Justice, National Institute of Justice.

<sup>&</sup>lt;sup>49</sup> Koper, C. S. (1995). Just enough police presence: Reducing crime and disorderly behavior by optimizing patrol time in crime hot spots. *Justice Quarterly*, *12*(4), 649–672. https://doi.org/10.1080/07418829500096231

<sup>&</sup>lt;sup>50</sup> Green, B., Horel, T., & Papachristos, A. V. (2017). Modeling contagion through social networks to explain and predict gunshot violence in Chicago, 2006 to 2014. *JAMA Internal Medicine*, *177*(3), 326. https://doi.org/10.1001/jamainternmed.2016.8245

<sup>&</sup>lt;sup>52</sup> Papachristos, A. V., Braga, A. A., & Hureau, D. M. (2012). Social networks and the risk of gunshot injury. *Journal of Urban Health*, 89(6), 992–1003. https://doi.org/10.1007/s11524-012-9703-9

Page 96 of 151

## **APPENDIX N**

but by a community-based organization.<sup>54</sup> This is because when police do notifications, receptivity of that "hard" message by individuals can be very low.<sup>55</sup>

At the least, in Berkeley, street outreach or social workers would need to accompany the police for the delivery of the custom notification and/or provide a written notice of zero tolerance signed by the police chief. The notice would detail that individual's legal vulnerabilities for their specific criminal history. Avoidance of punishment, theoretically and empirically, is what drives gun violence down. So, for focused deterrence to work, the desire to avoid punishment needs to be there.

After the individual is given the "hard" message, the CBO can deliver the helping or "soft" message. The "soft" message is that neither the CBO nor the police nor the individual's family want to see them dead from gun violence, and essentially, they all want to help lift this person out of a violent future. They offer the individual various services to help them navigate a new way forward. The downside to this intervention is that the individual can reject both messages, stay involved in violence, and refuse social services. Focused deterrence has credibility in the literature but is by no means the only way the police can utilize SNA.

#### Component #4: SNA and Social Services

Through identification using SNA, the police can connect at-risk people with community-based organization case managers and thus to social services. This can include case management broadly, mental health services, housing assistance, reentry services for the formerly incarcerated, economic opportunity (employment, training), restorative justice, among other services.

The vast majority of these types of interventions would require the city to partner with CBOs or other city departments<sup>56</sup> and, as with environmental improvements in Problem Solving Policing, require some sort of go-between for the Berkeley Police Department to monitor the course of the program. The theory of change here is that with additional social supports, the impetus to turn to delinquency and gun violence decreases.<sup>57</sup> For example, for the young man who is occasionally dealing drugs with a gun and has many connections to gunshot victims, perhaps job training and employment may provide him financial incentive to refrain from carrying a handgun and dealing drugs. For the older gang member, perhaps stable housing opportunities for their family would remove them from the geographic area the gang operates in and provide a way out of life on the street. These are just examples, but very targeted social services can and do change people's motivations for engaging in violence.<sup>58</sup> There is not much of a role for law enforcement to play in this intervention, it is more a city-CBO partnership that precludes the "hard" message described above.

<sup>55</sup> Id.

<sup>&</sup>lt;sup>54</sup>Elvir, J. (2023, March 22). Champagne, Illinois Blueprint Program [Zoom].

<sup>&</sup>lt;sup>56</sup> Pivot. (n.d.). Retrieved February 15, 2023, from https://www.cincinnati-oh.gov/police/community-involvement/pivot/

<sup>&</sup>lt;sup>57</sup> Braga, A. A., Papachristos, A. V., & Hureau, D. M. (2010). The concentration and stability of gun violence at micro places in Boston, 1980–2008. *Journal of Quantitative Criminology*, 26(1), 33–53. https://doi.org/10.1007/s10940-009-9082-x

Component #5 Warrants to Remove Firearms from Domestic Abusers (DVROs) and Individuals Posing a Danger to Themselves or Others (GVROs), Court-Issued Protective Orders, and Criminal Protective Orders (CPOs)

Combining the use of DVROs with GVROs, Court-Issued Protective Orders, and CPOs might be impactful. Each of these are aimed at preventing people deemed to be a danger to themselves or others from possessing a firearm.<sup>59</sup> GVROs – also referred to as "red flag laws" – are court-issued orders that temporarily suspend a person's access to firearms when they are found to pose a significant risk to themselves or others by having legal access to firearms or ammunition. Court-Issued Protective Orders are certain orders from a court prohibiting specified persons (also called the "restrained party" or "respondent") from possessing firearms or ammunition. CPOs are like DVROs, but are issued by a court during a criminal case, or after a finding of guilt. Like GVROs and DVROs, CPOs prohibit the subject of the order from possessing firearms or ammunitions.<sup>60</sup> Using each of these more and in addition to DVROs would augment the strategy of using DVROs more often in the community.

#### Component #6 Street Outreach Workers/Violence Interrupters

Out of the public health science of behavioral epidemiology emerged the idea that violence is a social contagion capable of spreading from individual to individual based on exposure.<sup>61</sup> Street Outreach Workers or "Violence Interrupters" address this cause by being a presence on the street, stopping the spread of the contagion of violence. Street Outreach Workers help identify violence and interrupt or mediate it in real time. They are credible messengers, often formerly incarcerated or have been involved in or affected by violence in the past. They bolster any law enforcement intervention they aid due to that credibility.<sup>62</sup> They often have connections to or knowledge of the street life, culture, and "code", and can be a quality "go-between" for those living a life of violence and the larger gun violence intervention program.<sup>63</sup>

Operating beneath this strategy is the aim to increasing informal social controls – or fortifying a community's collective norms and standards of conduct, and encouraging community members to uphold them. When done well it "marries the goal of strengthening a community's moral voice against violence with the imperative to offer help to its highest risk population.<sup>64</sup> It also lends itself to concrete violence interventions, such as controlling rumors during moments of

<sup>60</sup> Id.

<sup>63</sup> Id.

<sup>&</sup>lt;sup>64</sup> Op-ed: What we know (And don't know) about street outreach and gun violence prevention. (2021, October 25). Chicago Tribune. https://www.chicagotribune.com/opinion/commentary/ct-opinion-chicago-gun-violence-street-outreach-20211025-6pylamxs5jazhhyya3x3nb3eya-story.html



<sup>&</sup>lt;sup>59</sup> Domestic violence restraining orders and gun violence restraining orders. (2022, September 20). State of California - Department of Justice - Office of the Attorney General. https://oag.ca.gov/ogvp/gvro-dvro

<sup>&</sup>lt;sup>61</sup> Butts, J. A., Roman, C. G., Bostwick, L., & Porter, J. R. (2015). Cure violence: A public health model to reduce gun violence. *Annual Review of Public Health*, *36*(1), 39–53. https://doi.org/10.1146/annurev-publhealth-031914-122509

<sup>&</sup>lt;sup>62</sup> Considering the place of streetwork in violence interventions. (n.d.). *National Network for Safe Communities (NNSC)*. Retrieved March 31, 2023, from https://nnscommunities.org/guides/considering-the-place-of-streetwork-in-violence-interventions/

conflict, calming people down to defuse potential retaliation, and mentoring people at high risk of hurting someone or being hurt".<sup>65</sup>

#### Component #7 Hospital-Based Violence Intervention

Hospital-Based Violence Intervention Programs identify violently injured patients and intervene at their hospital bedside immediately following a violent victimization. Patients are assigned a case manager or social worker who evaluates patients based on the patient's perception of their own psychosocial, emotional, or financial needs and connects them with providers in the community that are capable of addressing those needs. Various models tend to emphasize that case workers need to be culturally competent and it is beneficial if they come from similar environments as patients. In the San Francisco Bay Area, there are two such programs. The Wraparound Program is run by Zuckerberg San Francisco General Hospital, and they utilize hospital social worker staff to work with patients if they opt in.<sup>66</sup> The other is run through Highland Hospital in Oakland by YouthAlive! – a CBO.<sup>67</sup> I was unable to reach these programs to better understand their similarities and differences. That said, gunshot victims in Berkeley go to Highland Hospital as it is the local Trauma 1 hospital.

#### Component #8 Gun Buyback Programs

Gun buyback programs are a supply-side oriented tactic to reduce gun violence. Gun buyback programs are "noquestions-asked", anonymous forums for community members to relinquish weapons in exchange for monetary value – usually cash or a gift card. The theory of change here is financial – money incentivizes those willing to part with their weapon to do so, thereby the community becomes safer for each gun collected in the buyback program.

#### Longer Term Solutions Addressing the Root Causes of Gun Violence

It is indisputable that addressing the root causes of negative social phenomena improves well-being and has a decreasing effect on violence overall. Berkeley should either start or continue to improve public schools, lessen income inequality and poverty, invest in quality public housing and public services, and build social bridges so under-resourced community members can thrive. They should continue to minimize easy access to firearms by high-risk people – legislatively or via the warrant described above. However, the urgency of this issue makes these longer term solutions drive change over the course of years not months, and are thus outside the particular scope of this project. These solutions should, however, absolutely be part of the normal operations of the city of Berkeley.

### **Evaluating Components Using Criteria**

#### Hot Spots Policing

<sup>&</sup>lt;sup>67</sup> O'Brien, J. (2019, June 20). Dinner honors clients, highland social workers. *Youth ALIVE!* https://www.youthalive.org/dinner-honors-clients-highland-social-workers/



<sup>&</sup>lt;sup>65</sup> Considering the place of streetwork in violence interventions. (n.d.). *National Network for Safe Communities (NNSC)*. Retrieved March 31, 2023, from https://nnscommunities.org/guides/considering-the-place-of-streetwork-in-violence-interventions/

<sup>&</sup>lt;sup>66</sup> Wraparound project. (n.d.). Retrieved May 5, 2023, from https://wraparound.ucsf.edu/

The majority of the U.S. public believes policing is more cost-effective than incarceration and supports focus on sentinel patrols (patrolling and prevention rather than solving crimes already committed) and crime Hot Spots Policing (HSP).<sup>68</sup> This is relevant because it is common knowledge that Berkeley is to the political left of the U.S. average and therefore is less punitive.

There is very robust evidence not only that hot spots policing is an effective crime prevention strategy but that it has significant diffusion of crime control benefits rather than crime displacement.<sup>69</sup> It is well established that mere presence of law enforcement at hot spots is sufficient to deter crime.<sup>70, 71, 72, 73</sup> "Crime prevention is maximized when police focus resources on these micro-units of geography." While this may seem controversial at the outset, understanding that the micro-units examined here are street segments or intersections. No neighborhood or city area is targeted broadly. Hot spots here are hyper-local locations where there has been a convergence of shootings surrounding that spot. 20 out of 25 experimental or quasi-experimental evaluations report crime reductions, so the vast majority, suggest that when police focus in on this micro-unit they can positively impact public safety in that area.<sup>74</sup>

The Berkeley Police Department says that HSP could be accomplished without increasing costs, with officers spending more time at hot spots along their regular beats. During the day shift there are 14 beats (down from 16 due to staffing shortages). During the night shift they collapse into seven. Each hot spot would require officer presence for 15 minutes every few hours at random.<sup>75</sup> The main cost of this alternative is a department-wide training where all officers would be taught the efficacy and responsibilities of performing Hot Spots Policing.

<sup>&</sup>lt;sup>75</sup> Koper, C. S. (1995). Just enough police presence: Reducing crime and disorderly behavior by optimizing patrol time in crime hot spots. *Justice Quarterly*, *12*(4), 649–672. https://doi.org/10.1080/07418829500096231



<sup>&</sup>lt;sup>68</sup> Metcalfe, C., & Pickett, J. T. (2018). The extent and correlates of public support for deterrence reforms and hot spots policing: Deterrence reforms and hot spots policing. *Law & Society Review*, 52(2), 471–502. https://doi.org/10.1111/lasr.12327

<sup>&</sup>lt;sup>69</sup> Braga, A. A., Turchan, B. S., Papachristos, A. V., & Hureau, D. M. (2019). Hot spots policing and crime reduction: An update of an ongoing systematic review and meta-analysis. *Journal of Experimental Criminology*, *15*(3), 289–311. https://doi.org/10.1007/s11292-019-09372-3

<sup>&</sup>lt;sup>70</sup> Weisburd, D., & Telep, C. W. (2014). Hot spots policing: What we know and what we need to know. *Journal of Contemporary Criminal Justice*, *30*(2), 200–220. https://doi.org/10.1177/1043986214525083

<sup>&</sup>lt;sup>71</sup> Braga, A. A., Turchan, B. S., Papachristos, A. V., & Hureau, D. M. (2019). Hot spots policing and crime reduction: An update of an ongoing systematic review and meta-analysis. *Journal of Experimental Criminology*, *15*(3), 289–311. https://doi.org/10.1007/s11292-019-09372-3

<sup>&</sup>lt;sup>72</sup> Braga, A. A., Papachristos, A. V., & Hureau, D. M. (2010). The concentration and stability of gun violence at micro places in Boston, 1980–2008. *Journal of Quantitative Criminology*, *26*(1), 33–53. https://doi.org/10.1007/s10940-009-9082-x


<sup>&</sup>lt;sup>73</sup> Skogan, W. G., & Frydl, K. (2004). Fairness and effectiveness in policing: The evidence. National Academies Press.

<sup>&</sup>lt;sup>74</sup> Weisburd, D., & Telep, C. W. (2014). Hot spots policing: What we know and what we need to know. *Journal of Contemporary Criminal Justice*, *30*(2), 200–220. https://doi.org/10.1177/1043986214525083

Page 100 of 151



Berkeley Public Policy The Goldman School



Berkeley Daytime Beats (collapse into eight at night)<sup>76</sup>

Crime concentration has been studied in small cities some, and those studies have concluded that crime concentrates more not less in small cities. Generally, "reducing crime by 20% at hot spots that generate 50% of a jurisdiction's crime should reduce the locality's overall crime level by roughly 10%.<sup>77</sup> "City leaders should commit to tangible reductions in these measures. Annual 10% reductions in homicides and non-fatal shootings are realistic goals."<sup>78</sup> It is likely that this intervention will reduce shootings by 10% annually for as long as the program can be maintained. I am confident in this

<sup>&</sup>lt;sup>78</sup> Saving lives: Ten essential actions can take to reduce violence now. (2022, January 12). *Council on Criminal Justice*. https://counciloncj.org/10-essential-actions/



<sup>&</sup>lt;sup>76</sup> Berkeley Police Department, 2023

<sup>&</sup>lt;sup>77</sup> Nagin, D. S., & Sampson, R. J. (2019). The real gold standard: Measuring counterfactual worlds that matter most to social science and policy. *Annual Review of Criminology*, *2*(1), 123–145. https://doi.org/10.1146/annurev-criminol-011518-024838

Page 101 of 151

## **APPENDIX N**

with one strong caveat: the gun violence concentration in hot spots does not reach 50% of overall levels, so it is harder to project just how much gun violence will drop.

I am also confident that the issue of gun violence is poignant enough to make this intervention politically feasible. It is BPD's experience that the city council has an appetite for law enforcement action to address gun violence. While the Assistant to the City Manager has not been hired yet, we can have moderate confidence in interpreting this appetite as consistent in city government.

"It is not entirely clear whether police can achieve and maintain such 'system-level' impacts through HSP."<sup>79</sup> There is strong evidence of eventual of deterrence decay – due to either police loss of focus or fatigue.<sup>80</sup> Another weakness of this alternative is that it is truly short-term and difficult to maintain. Decay can also be caused by non-geographical crime displacement such as offense type, target, or temporal displacement.<sup>81</sup> Displacement by type is when offenders switch crime; displacement by target is when they change who they are victimizing; and displacement temporally is when time or date is altered to avoid detection.<sup>82</sup>

"Prior studies of HSP, which have often focused on pilot or other temporary programs, have mostly used follow-up periods ranging from a few months or less (in most studies) to 1–2 years; very rarely have they gone beyond 2 or 3 years to assess the long-term institutionalization and impacts of these strategies. Notably, the studies of HSP's aggregate-level effects highlighted above spanned several months at most."<sup>83</sup> In one exception, a study of the HSP program in Manhattan, Kansas over the course of 8 years, violent crime dropped by 39.8% over 8 years. But, strength of the effect did weaken over time.<sup>84</sup>

The perception of aggressive policing may drive a wedge between the community and police. Studies have conflicted on whether HSP produces a negative impact on police legitimacy but most study data do not support that concern.<sup>85</sup> Resident fear of crime at hot spots is relatively unaffected by increased police intervention. There is little empirical evidence to date on the impact of HSP approaches on citizens in targeted areas in terms of fear, collective efficacy, or

<sup>81</sup> Id.

<sup>&</sup>lt;sup>85</sup> Weisburd, D., & Telep, C. W. (2014). Hot spots policing: What we know and what we need to know. *Journal of Contemporary Criminal Justice*, *30*(2), 200–220. https://doi.org/10.1177/1043986214525083



<sup>&</sup>lt;sup>79</sup> Nagin, D. S., & Sampson, R. J. (2019). The real gold standard: Measuring counterfactual worlds that matter most to social science and policy. *Annual Review of Criminology*, *2*(1), 123–145. https://doi.org/10.1146/annurev-criminol-011518-024838

<sup>&</sup>lt;sup>80</sup> Koper, C. S., Lum, C., Wu, X., & Hegarty, T. (2021). The long-term and system-level impacts of institutionalizing hot spot policing in a small city. *Policing: A Journal of Policy and Practice*, *15*(2), 1110–1128. https://doi.org/10.1093/police/paaa096

<sup>&</sup>lt;sup>82</sup>Weisburd, D., & Telep, C. W. (2014). Hot spots policing: What we know and what we need to know. *Journal of Contemporary Criminal Justice*, *30*(2), 200–220. <u>https://doi.org/10.1177/1043986214525083</u>

<sup>&</sup>lt;sup>83</sup> Eck, J. (1993). Criminal Justice Abstracts. *Problem Solving Quarterly: A Police Executive Research Forum Publication Reporting on Innovative Approaches to Policing*, *6*(3), 1–2.

<sup>&</sup>lt;sup>84</sup> Koper, C. S., Lum, C., Wu, X., & Hegarty, T. (2021). The long-term and system-level impacts of institutionalizing hot spot policing in a small city. *Policing: A Journal of Policy and Practice*, *15*(2), 1110–1128. https://doi.org/10.1093/police/paaa096

attitudes toward the police more generally.<sup>86</sup> Based on these overall findings, I am very confident that HSP has low or no negative impact on fear, collective efficacy, or police legitimacy.

#### Hot Spots Version of Problem-Oriented Policing (POP)

Implementing POP at hot spots would use normal staff hours and beats, not increasing costs. It *would* require training, redirecting patrols, or rearranging staff activities (including researcher/analyst capacity) which would likely cost less than \$1 million, but this intervention is not beholden to that criterion. It would require heavy use of the Violence Prevention Working Group and the Crime Prevention Through Environmental Design (CPTED) strategies – a multi-disciplinary approach to reduce opportunities for crime that are inherent in structure design, architectural planning and design, and the management of natural environments.<sup>87</sup> According to John Eck, Ph.D., this approach needs to recognize who has power over places, and that is primarily property owners – landlords, homeowners, public housing authorities, and businesses that own their buildings. These people need to buy in to whatever changes Berkeley wants to make to specific environments that are relevant to them.

Few studies have done cost-benefit analysis on this intervention but in all cases where cost-benefit was measured, POP projects were associated with a substantial cost savings.<sup>88</sup> A meta-analysis of POP programs shows statistically significant reduction in crime by 34%. But, specifically, violent crime studies did not yield a significant effect but the reduction was still positive, 9.5%. There are some violent crime studies in the meta-analysis but they don't have the same large drops that property crime studies show. Still, studies show evidence of some impact of POP programs.<sup>89</sup> It shows no evidence of crime displacement and possibly diffusion of crime benefits.<sup>90</sup> It is proven that things that are aggressive do not work as well as things that are problem-solving.<sup>91</sup> I am somewhat confident that it is likely to reduce shootings by about 10%.

Because this strategy does not direct patrols only, but focuses on problem-solving and may leverage non-police resources like city services, it is less controversial as there is less of a chance of increased enforcement on low-income neighborhoods of color. This will make it more palatable to Berkeley residents and politicians. These changes, unlike altered patrolling alone, are far more sustainable over time. POP (and CPTED) is more capable of maintaining its negative impact on crime over time. You may have multiple iterations of solving the problem (e.g. maintaining green space) but this is doable.

In the meta-analysis of P.O.P. Six, eight, and three studies collectively show limited impact on police legitimacy, fear of crime, and collective efficacy respectively. The most rigorous study designs show little to no decrease on police legitimacy but, the studies are not consistent with one another. Often, they show that people who live near target



<sup>&</sup>lt;sup>86</sup> Weisburd, D., & Telep, C. W. (2014). Hot spots policing: What we know and what we need to know. *Journal of Contemporary Criminal Justice*, *30*(2), 200–220. https://doi.org/10.1177/1043986214525083

<sup>&</sup>lt;sup>87</sup> Current trends. (n.d.). Retrieved March 7, 2023, from https://bpd-transparency-initiative-berkeleypd.hub.arcgis.com/pages/current-trends

<sup>&</sup>lt;sup>88</sup> Braga, A. A., Turchan, B. S., Papachristos, A. V., & Hureau, D. M. (2019). Hot spots policing and crime reduction: An update of an ongoing systematic review and meta-analysis. *Journal of Experimental Criminology*, *15*(3), 289–311. https://doi.org/10.1007/s11292-019-09372-3

<sup>&</sup>lt;sup>89</sup> Hinkle, Joshua C., et al. "Problem-Oriented Policing for Reducing Crime and Disorder: An Updated Systematic Review and Meta-Analysis." *CrimRxiv*, July 2021. *DOI.org (Crossref)*, https://doi.org/10.21428/cb6ab371.5277ad69.

<sup>&</sup>lt;sup>90</sup> Id.

<sup>&</sup>lt;sup>91</sup> Eck, J. (2023, March 24). Professor of Criminal Justice at the University of Cincinnati [Zoom].

Page 103 of 151



problem sites are more susceptible to fear of crime.<sup>92</sup> Collectively, they show mixed and inconsistent effects on collective efficacy.

According to John Eck, Ph.D., the main downside to this is that it is most likely to reduce shootings over a period of months or years, not necessarily right away. There will need to be interim solutions while that success is being developed. Hot spots patrol can certainly fill that gap, or other interventions.<sup>93</sup> Depending on urgency and how easily the "problems" can be addressed, this may or may not be preferable in Berkeley.

#### SNA and Focused Deterrence

SNA and focused deterrence require normal data analyst personnel hours which use existing staff time and adds \$0. It requires officer training, which is exempt from the cost criterion but would likely meet it. However, this also requires contracting with a CBO and monitoring their participation, which likely costs around \$1 million. Social network analysis models gun violence in a way that helps identify who could be victimized in the future and to target individuals with law enforcement messages.<sup>94</sup> The literature shows that these individuals would have to adopt permanent lifestyle changes in order to sustain lower tendency toward gun violence. Also, new high-risk individuals would need to be prevented from entering the pool of violence, so SNA would need to be iterative for the program to be successful. Gun violence reduction strategies are best served by directing intervention and prevention toward high-risk social networks.<sup>95</sup> A "hard" message with a "soft" message can beneficially leverage both law enforcement and social services. Focused deterrence studies conclude that they statistically significantly reduce gun violence, making me somewhat confident that reductions could meet 10% annually.

According to Cody Telep Ph.D., "focused deterrence can be effective in a smaller city if violence is concentrated among a small group of individuals. There is some good evidence from places like Lowell, MA that are similar in size to Berkeley.<sup>96</sup> The challenging part for a small city can just be coordinating all the criminal justice organizations and resources needed to create [credible deterrence] to make the program successful in a small environment."<sup>97</sup>

The Berkeley Ceasefire D2 Ad Hoc Advisory Group Brief reflects a sole focus on social services and a lack of political will to engage law enforcement directly with at-risk individuals. This intervention has moderate political feasibility, as the Brief does mention that BPD is already playing a role in SNA. While there is no literature evidence, logic says that because this affects a very small group of people rather than a neighborhood or hot spot, it is not voluminous enough to cause fear of crime to rise, or police legitimacy or collective efficacy to fall. I am very confident in this low risk.

<sup>&</sup>lt;sup>97</sup> Telep, C. (2023, April 11). Associate Professor & Associate Director of the School of Criminology & Criminal Justice at Arizona State University [Email].



<sup>&</sup>lt;sup>92</sup> Hinkle, Joshua C., et al. "Problem-Oriented Policing for Reducing Crime and Disorder: An Updated Systematic Review and Meta-Analysis." *CrimRxiv*, July 2021. *DOI.org (Crossref)*, https://doi.org/10.21428/cb6ab371.5277ad69.

<sup>93</sup> Eck, J. (2023, March 24). Professor of Criminal Justice at the University of Cincinnati [Zoom].

<sup>&</sup>lt;sup>94</sup> Green, B., Horel, T., & Papachristos, A. V. (2017). Modeling contagion through social networks to explain and predict gunshot violence in Chicago, 2006 to 2014. *JAMA Internal Medicine*, 177(3), 326. https://doi.org/10.1001/jamainternmed.2016.8245

<sup>&</sup>lt;sup>95</sup> Papachristos, A. V., Braga, A. A., & Hureau, D. M. (2012). Social networks and the risk of gunshot injury. *Journal of Urban Health*, 89(6), 992–1003. https://doi.org/10.1007/s11524-012-9703-9

<sup>&</sup>lt;sup>96</sup> Project safe neighborhoods (Lowell, Massachusetts). (n.d.). National Gang Center. Retrieved May 5, 2023, from https://nationalgangcenter.ojp.gov/spt/Programs/3588

#### SNA and Social Services

SNA and requires normal data analyst and office personnel hours (to identify individuals and liaise with the CBO respectively) which uses existing staff time and adds \$0. This does require contracting with a CBO and monitoring their participation, which adds costs likely around \$1 million. Finding out just how much it will cost is based on first estimating, how many individuals you want to serve, and second, what size case load is manageable and appropriate for a case manager. Once again, modeling gun violence helps identify who could be victimized by or perpetrate gun violence in the future, and target social services to those individuals.<sup>98</sup> Gun violence reduction strategies are best served by directing intervention and prevention toward high-risk social networks.<sup>99</sup> However, this intervention is unlikely to reduce shootings without additional "hard message". If it reduces shootings, I am somewhat confident that it is unlikely to reach the 10% annual goal.

The Berkeley Ceasefire D2 Ad Hoc Advisory Group Brief makes clear that a targeted social services approach is incredibly politically palatable in Berkeley. Again, individuals would have to adopt permanent lifestyle changes in order to sustain lower tendency toward gun violence. Also, new high-risk individuals would need to be prevented from entering the pool of violence, so SNA would need to be iterative for the program to be successful. While there is no literature evidence, logic confidently illustrates that because this does not involve police it cannot cause police legitimacy or collective efficacy to fall, or fear of crime to rise.

Papachristos, Ph.D., recognizes the relatively high average age of those involved in violence in his study -29 – and says that this high age actually means the services needed by the population are many and vary widely. Health and housing, he says, are the big two, but jobs, job training, education, psychological help, and childcare are also important for many individuals. Street Outreach is there to build trust and relationships, and stop violence, but it cannot be a replacement for the dire need of clinicians – both mental and physical health clinicians – for this population.<sup>100</sup>

The literature is not as supportive of these programs and they are understudied and do not have as much empirical success. Since they are opt-in, a program's success could also simply reflect the less vulnerable nature of those who are likely to take up the program. This component very much reflects the vision for Berkeley to "surround individuals in circles of care". It is certainly possible to extend social services proactively but there is no guarantee they will be taken up.

<sup>&</sup>lt;sup>100</sup> Papachristos, A. (2023, March 9). Professor of Sociology and Faculty Fellow at Northwestern's Institute for Policy Research [Zoom].



<sup>&</sup>lt;sup>98</sup> Green, B., Horel, T., & Papachristos, A. V. (2017). Modeling contagion through social networks to explain and predict gunshot violence in Chicago, 2006 to 2014. *JAMA Internal Medicine*, *177*(3), 326. https://doi.org/10.1001/jamainternmed.2016.8245

<sup>&</sup>lt;sup>99</sup> Papachristos, A. V., Braga, A. A., & Hureau, D. M. (2012). Social networks and the risk of gunshot injury. *Journal of Urban Health*, 89(6), 992–1003. https://doi.org/10.1007/s11524-012-9703-9

#### Warrants to Remove Firearms from Domestic Abusers (DVROs), Individuals Posing a Danger to Themselves or Others (GVROs), Court-Issued Protective Orders, and Criminal Protective Orders (CPOs)

When there is a gun in the home, domestic violence is more likely to escalate to murder.<sup>101</sup> Removing firearms from homes of abusers is rated one of the most effective and most frequently used interventions according to a national survey of local police departments.<sup>102</sup> Domestic violence restraining order firearm-prohibition laws are associated with 10% reductions in Intimate Partner Homicide, but those results are only statistically significant when the law covers dating partners and ex-parte orders.<sup>103104</sup> California law does both of these things. Upon being served with a domestic violence protective order in California, the respondent must relinquish his or her firearm by surrendering it immediately upon request of any law enforcement officer, or within 24 hours if no request is made.<sup>105</sup>

This requires staff time and liaising with the courts to get warrants for these interventions. Expert opinion within the police department states that routine staff hours are used up until liaising with the courts, which requires more. Sometimes the Community Services Bureau will look at calls or cases and proactively seek a GVRO. In some cases it is based on the continued behavior of a subject. If BPD gets a seizure order/warrant, based on the nature of the situation, it will likely cost overtime in the form of BPD's SRT (SWAT) serving the search warrant. This only applies if someone is not in custody when BPD is granted the seizure order. Most cases will likely be the former, in which BPD takes someone into custody responding to a call and contemporaneously seizes the guns by consent or warrant. I can confidently say that this intervention has minimal costs, with the exception of the overtime.<sup>106</sup>

The downside of this component is that domestic violence-related firearm incidents are just not that common in Berkeley, and even very successful interventions of this nature would not reduce overall gun violence much. There are only a handful of Domestic Violence cases annually that include firearms. I can confidently say that this would not amount to a 10% reduction in shootings – the cases are not frequent enough. Also, it is known that acquiring a firearm illegally is easy locally, especially with the proliferation of ghost guns.<sup>107</sup>

As California is one of the friendliest states to gun regulations and Berkeley is an epicenter of progressive gun reforms, this intervention should not be politically problematic. Restraining orders and protective orders are, by their very definition, temporary. So, logically, I am confident that this would not have long-lasting effects, although it may reduce

<sup>&</sup>lt;sup>107</sup> Smith, E. (2023, January 25). California has some of the strictest gun laws in the country. Here's what we know about the guns used in this week's deadly attacks. CNN. https://www.cnn.com/2023/01/25/us/california-shootings-guns-wwk/index.html



<sup>&</sup>lt;sup>101</sup> Domestic violence & firearms in California. (n.d.). *Giffords*. Retrieved April 9, 2023, from https://giffords.org/lawcenter/state-laws/domestic-violence-and-firearms-in-california/

<sup>&</sup>lt;sup>102</sup> Koper, C. S., Woods, D. J., & Kubu, B. E. (2013). Gun violence prevention practices among local police in the United States. *Policing: An International Journal of Police Strategies & Management*, *36*(3), 577–603. https://doi.org/10.1108/PIJPSM-06-2012-0052

<sup>&</sup>lt;sup>103</sup> An "ex parte order" is when one is able to get a restraining order without the other person present

<sup>&</sup>lt;sup>104</sup> Zeoli, A. M., McCourt, A., Buggs, S., Frattaroli, S., Lilley, D., & Webster, D. W. (2018). Retracted: Analysis of the strength of legal firearms restrictions for perpetrators of domestic violence and their associations with intimate partner homicide. *American Journal of Epidemiology*, *187*(7), 1449–1455. https://doi.org/10.1093/aje/kwx362

<sup>&</sup>lt;sup>105</sup> Domestic violence & firearms in California. (n.d.). *Giffords*. Retrieved April 9, 2023, from https://giffords.org/lawcenter/state-laws/domestic-violence-and-firearms-in-california/

<sup>&</sup>lt;sup>106</sup> Berkeley Police Department (2023)

the number of shootings by a few. This intervention occurs siloed away in individual homes. Neighbors would see the police on scene but overall there logically should be no impact on police legitimacy, fear of crime, or collective efficacy.

#### Street Outreach Workers/Violence Interrupters

Acquiring street outreach workers involves contracting with a CBO and monitoring their participation, which adds costs likely around \$1 million. If they are already operating in Oakland or Richmond it would be worth exploring if they could expand operations to include Berkeley as well. I reached out to several CBOs for input and did not manage to connect with any of them.

Street teams can be very effective. But that assessment is based on high-risk community members opting in and having contact with a street team member. Of people that participated in Chicago's CRED program, victimization rates were 50% lower than non-participants.<sup>108</sup> I am unsure of what percentage reduction in shootings would occur because it is based on opting-in, and we don't know the likelihood of any one person opting in to the program. Andrew Papachristos, Ph.D. claims that there will also be reports coming out soon that show a positive programmatic effect at an individual and a community level.<sup>109</sup> What is unrealistic, he says, is "level setting" – claiming a specific amount of impact for any program. While sometimes it has been effective, sometimes it also hasn't.

The National Network for Safe Communities (NNSC) highlights the imperative of strong working relationships between street outreach workers and police departments for street work to be successful as part of a larger gun violence initiative.<sup>110</sup> This is the case in Stockton, California, Los Angeles, California, Chicago, Illinois, and New York City, New York.<sup>111</sup> Unfortunately, there is not such affirming research on street teams in small cities. However, there could be much added value to custom notifications (focused deterrence) if street outreach workers accompanied Berkeley police to deliver messages to high-risk individuals. It would increase credibility of the police and the message, and the optics would be more genuine.<sup>112</sup>

Again, referencing the Berkeley Ceasefire D2 Ad Hoc Advisory Group Brief, there is strong evidence that social services and community interventions that do not involve law enforcement are extremely palatable to politicians. Participants chose CRED and remained enrolled in CRED to avoid pervasive community violence and attempt to improve their own situations. Those individuals were receptive to CRED recruitment efforts, citing the program's immediate, tangible

<sup>&</sup>lt;sup>112</sup> Elvir, J. (2023, March 22). Community Relations Manager Champaign, Illinois Blueprint Program [Zoom].



<sup>&</sup>lt;sup>108</sup> *Op-ed: What we know (And don't know) about street outreach and gun violence prevention.* (2021, October 25). Chicago Tribune. https://www.chicagotribune.com/opinion/commentary/ct-opinion-chicago-gun-violence-street-outreach-20211025-6pylamxs5jazhhyya3x3nb3eya-story.html

<sup>&</sup>lt;sup>109</sup> Papachristos, A. (2023, March 9). Professor of Sociology and Faculty Fellow at Northwestern's Institute for Policy Research [Zoom].

<sup>&</sup>lt;sup>110</sup> Considering the place of streetwork in violence interventions. (n.d.). *National Network for Safe Communities (NNSC)*. Retrieved March 31, 2023, from https://nnscommunities.org/guides/considering-the-place-of-streetwork-in-violence-interventions/

<sup>&</sup>lt;sup>111</sup> Project safe neighborhoods (Lowell, Massachusetts). (n.d.). National Gang Center. Retrieved May 5, 2023, from https://nationalgangcenter.ojp.gov/spt/Programs/3588

Page 107 of 151

## **APPENDIX N**

benefits and fulfilling relationships with staff as key reasons for remaining engaged.<sup>113</sup> There is some evidence of longlasting effects but only for those that take up the program.

This intervention tangentially involves police but mostly uses community members as credible messengers for peace, so it maintains trust between street teams and community members. Papachristos states that, "in the 90s in Boston, you actually saw people recognize that there are different lanes, and people stayed in their lanes and shared relevant information and it actually went without much drama...outreach organizations and police for their part, they don't want to be seen crossing the line. I do not think street outreach should be informants nor do I think that cops should be using intelligence to do so.".<sup>114</sup> If those boundaries can be maintained, street outreach will likely have no impact on police legitimacy. If done well, it would diffuse street tensions and likelihood of shootings/crime, leading to a decrease in fear of crime. Street workers ostensibly create more accountability by leveraging existing relationships in the community, thereby increasing collective efficacy.

Reviewing shootings that have just occurred and having information flow unidirectionally from police to streetworkers would identify high risk individuals and also likely prevent future violence. Protocols and boundaries need to be established prior to their work. Information should not flow from streetworkers to police, but rather only from police to streetworkers in terms of intelligence. This preserves the credibility of street outreach among community members. The only times they should be together are during intelligence meetings (shooting reviews, violence reviews) and custom notifications. If this working agreement can be designed, a mutually beneficial relationship can be formed, sustained, and trusted, street outreach can be effective in Berkeley.

#### Hospital Based Violence Intervention

YouthAlive! is a CBO currently doing bedside interventions at Highland Hospital in Oakland, which is the local Trauma 1 hospital for Berkeley.<sup>115</sup> Shooting victims are nearly always sent to the local Trauma 1 hospital according to DHHS. While attempts to contact YouthAlive! to understand the logistics and determine the efficacy of their ongoing program have not been successful, this intervention is already being done.

Youth Alive! is doing bedside intervention when there is an act of violence to stop retaliation and connect victims with services. It stands to reason that, as it is already happening, hospital-based violence intervention is already being paid for and we do not need to consider it as a program component. More research is necessary to understand their approach and its efficacy, but since it is ongoing and shootings are still rising, it has little to no chance of reaching a 10% annual reduction in shootings. By the same token, this is already happening and not causing any political friction. In terms of how long its effects endure, this is a one-on-one interaction that hopefully has a positive effect on others in the victim's social network. But, shootings are still increasing so it is unlikely to have long term or notable spillover effects.



<sup>&</sup>lt;sup>113</sup> Op-ed: What we know (And don't know) about street outreach and gun violence prevention. (2021, October 25). Chicago Tribune. https://www.chicagotribune.com/opinion/commentary/ct-opinion-chicago-gun-violence-street-outreach-20211025-6pylamxs5jazhhyya3x3nb3eya-story.html

<sup>&</sup>lt;sup>114</sup> Papachristos, A. (2023, March 9). Professor of Sociology and Faculty Fellow at Northwestern's Institute for Policy Research [Zoom].

<sup>&</sup>lt;sup>115</sup> Berkeley Police Department, 2023

Because this does not involve police and does not occur in a neighborhood, I can confidently conclude that it has little to no effect on police legitimacy, fear of crime, or collective efficacy.

#### Gun Buyback Programs

While the low cost is very attractive – a simple multiple of however many guns are turned in – the efficacy of gun buyback programs to curb firearm violence is seriously limited.<sup>116</sup> Many studies have shown gun violence is a serious public emergency.<sup>117</sup> Studies also show that buybacks do indeed have the ability to collect many weapons from the community.<sup>118</sup> However, studies fail to show how buybacks are causal drivers in any reduction of violence or attract participants that are also involved in community violence. In this last respect programs have deeply failed, with participants lacking most characteristics of violent offenders, other than being mostly male. The typical buyback participant is over 55, white, and either inherited a gun they did not want or have no use for a gun.<sup>119</sup> For more on these shortcomings, see Gun Buyback Programs [44] in the Literature Review. That said, buyback programs have no chance of increasing fear of crime, or decreasing police legitimacy or collective efficacy. Law enforcement plays a passive role, simply facilitating the collection of weapons.

### Packaged components into programs

#### Alternative #1: Problem Oriented Policing (POP) at Hot Spots + Street Outreach Workers

A POP approach would allow for longer-term systemic impacts to be made at hot spots than hot spots policing on its own. While law enforcement would be analyzing and spending time at hot spots, street outreach workers would be building rapport with offenders and possible victims as well as diffusing tensions among individuals.

# Alternative #2: Problem Oriented Policing (POP) at Hot Spots + Street Outreach Workers + SNA Focused Deterrence

A POP approach would allow for longer-term systemic impacts to be made at hot spots than hot spots policing on its own. While law enforcement would be analyzing and spending time at hot spots, street outreach workers would be building rapport with offenders and possible victims as well as diffusing tensions among individuals. Street outreach workers would also help in the custom notification process, to balance the deterrent message by offering support and social services.

<sup>&</sup>lt;sup>119</sup> Violano, P., Driscoll, C., Chaudhary, N. K., Schuster, K. M., Davis, K. A., Borer, E., Winters, J. K., & Hirsh, M. P. (2014). Gun buyback programs: A venue to eliminate unwanted guns in the community. *Journal of Trauma and Acute Care Surgery*, 77(3), S46–S50. https://doi.org/10.1097/TA.00000000000319



<sup>&</sup>lt;sup>116</sup> Kasper, R. E., Green, J., Damle, R. N., Aidlen, J., Nazarey, P., Manno, M., Borer, E., & Hirsh, M. P. (2017). And the survey said.... Evaluating rationale for participation in gun buybacks as a tool to encourage higher yields. *Journal of Pediatric Surgery*, *52*(2), 354–359. https://doi.org/10.1016/j.jpedsurg.2016.08.009

<sup>&</sup>lt;sup>117</sup> Wintemute, G. J. (2015). The epidemiology of firearm violence in the twenty-first century united states. *Annual Review of Public Health*, *36*(1), 5–19. https://doi.org/10.1146/annurev-publhealth-031914-122535

<sup>&</sup>lt;sup>118</sup> Kasper, R. E., Green, J., Damle, R. N., Aidlen, J., Nazarey, P., Manno, M., Borer, E., & Hirsh, M. P. (2017). And the survey said.... Evaluating rationale for participation in gun buybacks as a tool to encourage higher yields. *Journal of Pediatric Surgery*, *52*(2), 354–359. https://doi.org/10.1016/j.jpedsurg.2016.08.009

# Alternative #3: Problem Oriented Policing (POP) at Hot Spots + Street Outreach Workers + SNA Focused Deterrence + Social Services

A POP approach would allow for longer-term systemic impacts to be made at hot spots than hot spots policing on its own. While law enforcement would be analyzing and spending time at hot spots, street outreach workers would be building rapport with offenders and possible victims as well as diffusing tensions among individuals. Street outreach workers would also help in the custom notification process, to balance the deterrent message by offering support and social services. In this package, the city would invest additional money in case management for at-risk individuals, making both focused deterrence and social services key applications of the social network analysis.

### Program recommendation

I recommend that the City of Berkeley and Berkeley Police Department implement Alternative #3: Problem Oriented Policing (POP) at Hot Spots + Street Outreach Workers + SNA Focused Deterrence + Social Services. As long as the budget can make it work, I highly recommend doing the most programmatically that can be done as gun violence takes human lives.

These programs are complementary but not interdependent. So, it is additionally advantageous, if any part of the program fails to produce results or runs up too high of a cost it can be cut while other measures are already active. The remaining measures would not be harmed. This is more convenient than having to start from scratch with new program ideas. If the same CBO is being funded for multiple programs, it is critical that it is clear how much of their funding goes to each program. In the slight way that focused deterrence is related to social services and street outreach, it is most likely helpful not harmful if community members recognize the same workers in different roles. More frequent, positive encounters promote trust and mutual respect.

In the analysis of outcomes, POP at hot spots has the potential for negative community-level effects, which could be counteracted by street workers that develop trust and cohesion in a neighborhood. The "hard" message of focused deterrence is similarly counteracted through the offering of social services. Bundling, in this sense, ensures that Berkeley achieves its goals without creating significant deleterious side effects due to one component or another. Having such a multipronged program is aspirational and as such may not be feasible – that is really up to the city.

Eroding violence from multiple angles is a goal of this recommendation. It recognizes that the roots of gun violence are complex, many, and intertwined. If we can simultaneously activate this multi-pronged program, we will be joining other small cities (Champaign, IL, Lowell, MA) in attempting to curb gun violence from a law enforcement perspective and a human perspective.

### Implementation

The program as a whole would benefit from one additional administrative staff member assigned to the Community Services Bureau and one additional patrol officer. The administrative staff member will ensure that officers know to whom they should make their reports related to the program and would be available to communicate with CBOs or other municipal services regarding ongoing programmatic matters. The additional patrol officer would be able to fill any



Page 110 of 151

gaps created by POP at hot spots in overall patrol. I realize this may be difficult, with patrol downsizing and the hiring crisis being what it is.

It is ideal if the City of Berkeley can find a CBO willing and able to manage focused deterrence, street outreach, and the extension of social services. Even if it costs more budgetarily, this makes sense from an efficiency standpoint and from an information standpoint. It is much easier if one CBO houses all the information necessary to do all three jobs and it can be reasoned that each one would be enhanced by the others.

#### POP at Hot Spots

Ideally, the department would select a few (2-5) crime concentrations in specific places identified (7) in this research on which to focus.<sup>120</sup> The police would need to incorporate the mapped gun violence incident data from this report but also possibly do their own crime mapping if it would be more up-to-date by the time this report is read.

Police should use the S.A.R.A. method when operationalizing problem-solving. "Scanning" involves the identification and prioritization of potential problems that may be causing crime within a jurisdiction. "Analysis" involves and in-depth evaluation of problems using a variety of data sources so the most appropriate response can be developed. This is not just about problem outcomes like traditional policing but concerned with the underlying processes that lead to problems. "Response" is the development and implementation of an intervention tailored to the nature of the problem distilled in the analysis phase. Response searches should be broad, involving law enforcement and non-law enforcement methods, other agencies, community groups and members. "Assessment" is the ongoing monitoring and evaluation of the response effect on targeted problem(s). This process is intended lead to continual improvements and refinement in further iterations of the response.<sup>121</sup>

When not answering calls for service, officers should visit the locations on their beat, on a random basis, and patrol (including foot patrol) for 15-20 minutes. A minimum of 10 minutes must be spent in each hot spot to have any deterrent effect.<sup>122</sup> This should be repeated periodically and unpredictably. This will likely require a reorganization or reorientation of patrol, to enable them to spend 15 minutes every several hours (but randomly – for example not every three hours on the dot just several times a shift) in each hot spot. If problems are inside a store or business, walk inside of that location in addition to outside patrol.<sup>123</sup> While patrolling hot spots, officers should record anything notable that facilitates crime, from the same individuals to substantial debris to a deserted lot used as a loitering area. These notes should be used in the future to alter these spaces in ways where crime control is long lasting.

<sup>&</sup>lt;sup>123</sup> *High-Crime Areas ("Hot spots").* (n.d.). https://www.evidence-basedpolicing.org/hot-spot-patrols/#:~:text=The%20Koper%20Principle%20states%20that,in%20conjunction%20with%20other%20strategies.



<sup>&</sup>lt;sup>120</sup> How many hot spots are addressed at one time depends on the capabilities of the police force. If they can treat multiple locations with enough dosage that may make sense from a public safety perspective. But if they are experimenting to see which approach works best they might want to begin with a small number of places.

<sup>&</sup>lt;sup>121</sup> Chief Eliot Isaac, Lt. Matthew Hammer M.S., Blake Christenson M.A., & Dr. Tamara D. Madensen. (2017). *P.I.V.O.T. Place Based Investigations of Violent Offender Territories* (Herman Goldstein Award Submission). Cincinnati Police Department.

<sup>&</sup>lt;sup>122</sup> Koper, C. S. (1995). Just enough police presence: Reducing crime and disorderly behavior by optimizing patrol time in crime hot spots. *Justice Quarterly*, *12*(4), 649–672. https://doi.org/10.1080/07418829500096231

It is well within the capacity of the Berkeley Police Department to undertake POP, especially because they have some degree of a head start. Some police officers already use a POP approach to their beats. To do POP at hot spots, they would need evolving data analysis, personnel to devote to, at minimum, two hot spots for a limited amount of time, and administrative personnel to liaise with other departments and CBOs regarding non-police interventions. BPD says that both POP and hot spots policing could both be accomplished with "staff time," with officers incorporating POP approaches along their regular beats. Additionally, there already are some staff that could liaise with other city departments without increasing costs. POP at hot spots will require a training for all patrol officers and office staff who would be coordinating city or community services regarding problems cited by patrol.

#### Focused Deterrence/Custom Notifications

Focused deterrence will require a training for all officers that will be utilized for this specialized program as well as any CBO actors partnered with for this purpose. Other criminal justice agencies (e.g. parole, probation) need to be identified early on, and if they can also participate in the trainings that is ideal. The earlier who does what can be determined all the better. The CBO needs to be amenable to delivering the "soft" message while working in tandem with the police and others as they deliver the "hard" message. The officers involved in this intervention need to be selected extremely carefully. Not only do they need to believe in deterrence but they need to be able to deliver the message with great care. The Community Services Bureau (CSB) in tandem with the Personnel and Training Department's Subject Matter Experts (SMEs) on focused deterrence should coordinate internal training for these officers. CSB is dedicated to liaising with the public and should be responsible for all communications regarding training for this highly specialized team. Not only do they have experts on doing so but they have powerful data analysis personnel and tools (coding, GIS mapping, network analysis), allowing them to zero in on key people.

A best practices process to custom notifications is encouraged by COPS – Community Oriented Policing Services at the U.S. Department of Justice<sup>124</sup>. First, impact players are identified, using SNA if possible. Next, custom legal assessments are done for each impact player that law enforcement plans on notifying. Third, positive influentials in impact players' lives are identified and community, social services, and street outreach workers are mobilized. Lastly, written documents and support materials are created to aid with the notification.

Identifying impact players is straightforward. The first thing is to talk to frontline personnel – beat officers, special units, probation, parole, corrections staff, and/or confidential informants. They have the greatest knowledge of who is at the center of ongoing violence. If violence has just occurred, convene right away to determine the groups involved, key players, and instigating factors. Debrief all the same parties, review incident data, crosscheck lists of groups and their members, conduct criminal history reviews of active group members, perform social network analysis, and create a final list of impact players. Get input from street outreach workers and community members, and use social network analysis to focus resources strategically on those at highest risk of violence. Identify as many impact players as possible to notify.<sup>125</sup>

<sup>&</sup>lt;sup>125</sup> At this stage, it unnecessary for evidence to meet legal standards for arrest because arrests are not goal of custom notifications. Their purpose is to communicate to impact players that violence is unacceptable, let them know their custom legal exposure, and to offer them opportunities for help. As such, evidence can be based on broad range of information that officers and community members provide about impact players.



<sup>&</sup>lt;sup>124</sup> Kennedy, D. M., & Friedrich, M. A. (2014). *Custom Notifications: Individualized Communication in the Group Violence Intervention*. U.S. Department of Justice COPS Community Oriented Policing Services. https://nnscommunities.org/wp-content/uploads/2017/10/GVI\_Custom\_Notifications\_Guide.pdf

Page 112 of 151

# **APPENDIX N**

An influential is a person close to an impact player who has their respect and can help them make positive choices. This may be someone within their family or a person with moral standing and credibility within the community. Asking the impact player is the best way to identify an influential, followed by examining personal connections – family, friends, partners, coaches, barbers, school resource officers, or street outreach workers. A last resort is looking at people who have posted their bail or attended hearings. An influential is only relevant in this context if they are a positive influence on the individual and not committed to the street code – the set of norms that mandates violence as a response to disrespect, indifference to prison, and antagonism to the police. If an impact player cannot be directly reached, delivering the message both orally and in writing to the influential seems to be an effective substitute.<sup>126</sup>

It is important that custom legal assessments are made for each person to whom a notification is given. A meeting should be held with prosecutors to determine the individual's personal legal exposure from past violent crimes, especially those with a firearm, and compile the potential state and federal sanctions for further violent crimes. "Compiling custom legal assessments of this sort requires a close working partnership between police and prosecutors at local, state, and federal levels. After police perform an incident review to identify the impact players they want to notify, they pass their names to the [prosecutor]. The state prosecutor reviews the criminal records and determines potential sanctions for a range of violent offenses [sometimes] consulting with the federal prosecutor to establish whether grounds exist for a federal case."<sup>127</sup> The custom legal assessment should be finalized in writing that is plain and easily understood.

#### Street Outreach Workers

The first step required is identifying a CBO that is ready and willing to take on street outreach. It is smart to check with neighboring cities (Oakland, Richmond) that are already overseeing similar work. This will require approximately bimonthly meetings between the CBO and the Berkeley Police. This is so that the police can provide any intelligence that may help the CBO on the street and so that the police can monitor and get an idea of the effectiveness of the street outreach. While these meetings may not cost any money per se, it will take dedicated staff time and record keeping within the Community Services Bureau. During these meetings it is important to go over cost effectiveness and budget items of the CBO's program to create an accountability structure for the funding they are getting from the city. It is also important that the city apply for grants to fund this program, so it makes sense for there to be dedicated personnel specializing in grant research and applications at least at the city level. Champaign, IL found such positions essential for its CBO programs within their gun violence initiative.<sup>128</sup>

#### Social Services

This has the same steps as above – it first requires identifying a CBO that is ready and willing to take on social services case management and checking with neighboring cities is the logical first step. It is my understanding that many community members in Berkeley have case managers through many different CBOs. It is important that, once SNA identifies who should be targeted for social services based on risk, those people should all be managed through one CBO.

<sup>&</sup>lt;sup>126</sup> Ruderman, W. (2013, March 3). To Stem Juvenile Robbers, Police Trail Youth Before the Crime. New York Times.

<sup>&</sup>lt;sup>127</sup> Kennedy, D. M., & Friedrich, M. A. (2014). Custom Notifications: Individualized Communication in the Group Violence Intervention. U.S. Department of Justice COPS Community Oriented Policing Services. https://nnscommunities.org/wp-content/uploads/2017/10/GVI\_Custom\_Notifications\_Guide.pdf

<sup>&</sup>lt;sup>128</sup> Elvir, J. (2023, March 22). Community Relations Manager Champaign, Illinois Blueprint Program [Zoom].

This will also require a bimonthly meeting between the CBO and police. This is so that the police can monitor and get an idea of the effectiveness of the case management by the CBO. It may also help police to know what services people are taking up or which seem to be most needed. While these meetings may not cost any money per se, it will take dedicated staff time and record keeping, within the Community Services Bureau. During these meetings it is important to go over cost effectiveness and budget items of the CBO's program to create an accountability structure for the funding they are getting from the city. It is also important that the city apply for grants to fund this program, so it makes sense for there to be dedicated personnel specializing in grant research and applications at least at the city level. Champaign, IL found such positions essential for its CBO programs within their gun violence initiative.<sup>129</sup>

### Program Evaluation

#### Program Evaluation Recommendation

According to David Weisburd, Ph.D., "It is important to begin assessment when a program begins so that you can see how the intervention affected the street over time. As a rule, if the purpose is to assess the impacts of the program it is better to select sites and then randomize them to receive the intervention. If you have control conditions that have not been treated, that will provide the best comparison for assessing whether the intervention is having an impact. Those "control" sites can then receive the treatment later if it turns out that the intervention is effective. Sometimes such rigor is not possible in the everyday realities of policing, but it is still important to try to identify comparison places that are similar to those receiving the intervention if you want a valid assessment of the program's utility. It is a good idea of police agencies to team up with researchers if they are trying to assess outcomes."<sup>130</sup>

As previously stated, the client in this case should seek to sustain a continued decrease in gun violence incidents, year after year. The Center for Criminal Justice Violent Crime Working Group states that city leaders and criminal justice advocates should aim for an annual homicide and violent crime reduction of 10%.<sup>131</sup> The program should be monitored closely in its first year, following a very thorough annual evaluation. No randomized control trial is possible, due to this program operating in the real world. Not just because of legal and ethical constraints, but you could not leave a part of Berkeley without police services just to test a hypothesis. But, what would be possible is applying alternatives 2 and 3 differentially – applying social services in one part of the city and not in a different part. If the department really wants to know if an intervention is effective this is a good choice. The question then becomes, which parts of the city are comparable enough to give different treatments? Only police intelligence and data analysis of violence can answer this question.

Berkeley's trend should be regularly compared to the rest of Alameda County and the state to see where it sits contextually. In a **one-group pretest-posttest design**, the dependent variable is measured once before the treatment is implemented and once after it is implemented. This is a stronger evaluative measure than simply a posttest evaluation. This would mean comparing the number of shootings prior to the intervention to the number after the intervention begins. It might also make sense to compare shots fired pre-test to shots fired post-test, and likewise with firearm

<sup>&</sup>lt;sup>129</sup> Elvir, J. (2023, March 22). Community Relations Manager Champaign, Illinois Blueprint Program [Zoom].

<sup>&</sup>lt;sup>130</sup> Weisburd, D. (2023, April 11). Distinguished Professor at George Mason University [Email].

<sup>&</sup>lt;sup>131</sup> "Saving Lives: Ten Essential Actions Can Take to Reduce Violence Now." *Council on Criminal Justice*, 12 Jan. 2022, https://counciloncj.org/10-essential-actions/.

Page 114 of 151

## **APPENDIX N**

injuries and firearm fatalities. This would be informative by allowing practitioners and researchers to see from which category the most change is coming from.

### Conclusion

The value of law enforcement partnerships with academic researchers is a cornerstone of data-driven, smart policing. Especially in this turbulent time, where policing is under strict scrutiny by the public, it is imperative that the foundations of policing be navigated and calculated with scientific precision. I selected this Advanced Policy Analysis with an optimistic eye toward these foundations as we move forward in our search for stronger policies around policing. "Police chiefs benefit immensely from having a respected academic representative standing next to them affirming that the choices and decisions made by the police follow best practices developed by research, study, and assessment."<sup>132</sup>

Gun violence takes human lives, and we should pilot as many prongs of a program as can be sustained budgetarily and practically. It is my hope that these recommendations are undertaken with as much aspiration as they are intended, and that the consistency of the science underpinning policing remains in place. "Promising partnerships are developing between American police agencies and universities as well as abroad. If carefully cultivated and nurtured, these relationships may well be the third police research tradition that is essential for enhancing police practices."<sup>133</sup>

The past lack of "real-world" value of academic police research mainly was reflected in the absence of implementation recommendations. "It would be naïve to suggest that the working relationship is always smooth."<sup>134</sup> "Academics are very good at detecting, describing, and documenting the problems in police practices. Academics are also very good at theorizing and providing innovative ways to enhance policing practices...however, academics have not traditionally been good at providing the necessary guidance regarding implementation."<sup>135</sup> This is why I have included a relatively detailed implementation process for each prong of the program that I am recommending. However, much of implementation changes as programs go along, incorporating real-time data and experience.

Ultimately, we cannot solve the crime problems of today, including the rise in gun violence, without smart and evidencebased solutions. It is well documented "why police administrators should strongly consider the work generated by the academic community...and why academics need to better listen to and understand police".<sup>136, 137</sup> This research has carefully considered the policies, procedures, and politics underlying professional policing and sought to overcome past

<sup>&</sup>lt;sup>137</sup> There are four primary reasons for police administrators to strongly consider the research and viewpoints of the academic world when making important decisions about the leadership of a police department: (1) operational effectiveness and efficiency, (2) external validity, (3) cooperative transparency, and (4) the information technology revolution. (Engel & Whalen, 2010)



<sup>&</sup>lt;sup>132</sup> Engel, R. S., & Whalen, J. L. (2010). Police–academic partnerships: Ending the dialogue of the deaf, the Cincinnati experience. *Police Practice and Research*, *11*(2), 105–116. https://doi.org/10.1080/15614261003590803

<sup>&</sup>lt;sup>133</sup> Id.

<sup>&</sup>lt;sup>134</sup> Fleming, J. (2010). Learning to work together: Police and academics. *Policing*, 4(2), 139–145. https://doi.org/10.1093/police/paq002

<sup>&</sup>lt;sup>135</sup> Engel, R. S., & Whalen, J. L. (2010). Police–academic partnerships: Ending the dialogue of the deaf, the Cincinnati experience. *Police Practice and Research*, *11*(2), 105–116. https://doi.org/10.1080/15614261003590803

<sup>136</sup> Id.



barriers of "the ivory tower versus the real world".<sup>138</sup> I hope that this research and any that follows can continue the new trend in police-academic partnerships that is grounded in practical, applicable methods that practitioners can use.



<sup>&</sup>lt;sup>138</sup> Original quotation

### Appendices

### Appendix A: Research Approach and Methodology

I employ a mixed methods approach in this report, focusing on a review of the scholarly literature, an examination of interventions that could or could not apply to the City of Berkeley's gun violence, qualitative interviews, and Berkeley Police Department shooting data. Quantitatively, I performed point density analysis to identify geospatial points of convergence or gun violence "hot spots", and Social Network Analysis to identify individuals at risk of gun violence perpetration and victimization.

#### Overview of Research Sources

Source Category	Source
Legal	California Penal Code
	Berkeley Municipal Code
Scholarly	UC Berkeley Library
Departmental – Police	2018-2022 Shooting Data on Location, Type, Date and Time
	2017-2022 Data on All Persons Involved in Shootings and Their
	Race, Gender, and Age
Public	Berkeley Police Department Transparency Hub

#### Interview Protocol

I developed a step-by-step approach to guide requests for interviews, the interview process, and the follow-up. After initially developing this approach, I integrated feedback from a GSPP Faculty Advisor, and refined the final approach:

- Step 1: Send email to request interview using email template
- Step 2: Set up time to schedule interview

Interviews completed by the end of March / early April

Step 3: Find category of interview and look at question bank

Log all interviews and notes in Interview Running Notes document

- Step 4: Send thank you and any other follow-up message(s) to interviewee
- Step 5: Consolidate takeaways

#### Interview Practices Employed

I am experienced with policy work related to public safety more generally, but much research was done in order to target the right subjects. I contacted the subjects and scheduled the interviews. In all but one case I recorded the sessions with permission so that notes could be taken later. This made space for follow-up questions and comments.

#### Interview Subjects

David Weisburd Ph.D., Distinguished Professor at George Mason University



Page 117 of 151



Andrew Papachristos Ph.D., Professor of Sociology and Faculty Fellow at Northwestern's Institute for Policy Research, and the Faculty Director of Corners: The Center for Neighborhood Engaged Research & Science.

**Cody Telep Ph.D.**, Associate Professor & Associate Director of the School of Criminology & Criminal Justice at Arizona State University

John Eck Ph.D., Professor of Criminal Justice at University of Cincinnati

Rebecca Plevin, M.D., FACS, Co-Director of the San Francisco Wraparound Project

Jorge Elvir, Champagne, IL Blueprint Community Relations Manager, Equity and Engagement Department



#### Appendix B Literature Review

#### Crime Concentration/Place-Based Policing

It is a well-known in criminology that crime in general is concentrated in a very small amount of micro-geographic units. Or, more scientifically the "Law of Crime Concentration" says that "for a defined measure of crime at a specific micro-geographic unit, the concentration of crime will fall within a narrow bandwidth of percentages for a defined cumulative proportion of crime."<sup>139</sup> Specifically, gun violence is concentrated in small portions of the country and within even smaller geographic portions of cities, particularly in under resourced and disadvantaged neighborhoods. This results in an "uneven distribution of race and place," further complicating how police address it and what issues fall out of those interventions.<sup>140</sup>

Weisburd's "law of crime concentration" says that crime at a specific micro-geographic unit, the concentration of crime will fall within a narrow bandwidth of percentages (eg. 25% or 50%) for a defined proportion of crime, even when there is extreme volatility in the total number of crime incidents.<sup>141</sup> Weisburd (2004, 2015) and Braga (2010), among others, find strong support for the law of crime concentration.<sup>142</sup> For example, in Seattle it was found that 50% of crime incidents occurred at only 4.5% of street segments.<sup>143</sup>

For example, over the course of 30 years in Boston, 89% of street segments and intersections had zero ABDW (Assault and Battery with a Dangerous Weapon) firearm incidents and another 6% experienced just one. The remainder was responsible for the overwhelming majority of ABDW firearm incidents.<sup>144</sup> This trend was stable over the course of the 30-year period. Due to this crime concentration, it has been productive and impactful for police to focus on the small proportion of cities that generates the most crime. In his study of crime concentration in different sized cities, Weisburd looks at small cities: Brooklyn Park, MN, Redlands, CA, and Ventura, CA. He finds that 50% of crime is concentrated in between 2.1 and 3.5% of the cities. This is remarkable because he finds that it is *even more concentrated* than his sample of large cities (New York, NY, Cincinnati, OH etc.).<sup>145</sup>

Braga (2013) finds that 89% of Boston's street segments and intersections had zero firearm assaults with a deadly weapon. 6% experienced 1. The remaining 5% was responsible for virtually *all* of Boston's gun violence. The epidemic

<sup>&</sup>lt;sup>145</sup> Weisburd, D. (2015). The law of crime concentration and the criminology of place\*: The law of crime concentration. *Criminology*, *53*(2), 133–157. https://doi.org/10.1111/1745-9125.12070



<sup>&</sup>lt;sup>139</sup> Weisburd, D. (2015). The law of crime concentration and the criminology of place\*: The law of crime concentration. *Criminology*, *53*(2), 133–157. https://doi.org/10.1111/1745-9125.12070

<sup>&</sup>lt;sup>140</sup> Papachristos, A. V., Wildeman, C., & Roberto, E. (2015). Tragic, but not random: The social contagion of nonfatal gunshot injuries. *Social Science & Medicine*, *125*, 139–150. https://doi.org/10.1016/j.socscimed.2014.01.056

<sup>&</sup>lt;sup>141</sup> Weisburd, D. (2015). The law of crime concentration and the criminology of place\*: The law of crime concentration. *Criminology*, *53*(2), 133–157. https://doi.org/10.1111/1745-9125.12070

<sup>&</sup>lt;sup>142</sup> Braga, A. A., & Weisburd, D. (2010). Policing problem places: Crime hot spots and effective prevention. Oxford University Press.

<sup>&</sup>lt;sup>143</sup> Weisburd, D., Bushway, S., Lum, C., & Yang, S.-M. (2004). Trajectories of crime at places: A longitudinal study of street segments in the city of Seattle\*. *Criminology*, *42*(2), 283–322. https://doi.org/10.1111/j.1745-9125.2004.tb00521.x

<sup>&</sup>lt;sup>144</sup> Braga, A. A., Papachristos, A. V., & Hureau, D. M. (2010). The concentration and stability of gun violence at micro places in Boston, 1980–2008. *Journal of Quantitative Criminology*, 26(1), 33–53. https://doi.org/10.1007/s10940-009-9082-x

and later downturn of gun violence is credited to trends at 3% of micro-places that experienced volatility in gun violence through that time.<sup>146</sup>

So far as it has been studied, smaller cities have higher levels of crime concentration. Scholars caution applying big city trends and solutions to less dense cities, suburbs, and rural areas. Weisburd (2015) looked at three small cities, including Ventura, CA which is comparable to Berkeley's size. The data suggest that crime concentration can be different in smaller cities, like simply being on a few specific high-density streets. They have fewer overall crime incidents and their street segments are generally much longer. Small city phenomena are just beginning to be studied.<sup>147</sup>

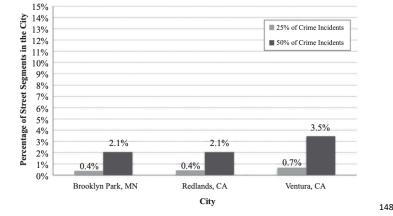




<sup>&</sup>lt;sup>146</sup> Braga, A. A., & Schnell, C. (2013). Evaluating place-based policing strategies: Lessons learned from the smart policing initiative in Boston. *Police Quarterly*, *16*(3), 339–357. https://doi.org/10.1177/1098611113497046

<sup>&</sup>lt;sup>147</sup> Weisburd, D. (2015). The law of crime concentration and the criminology of place\*: The law of crime concentration. *Criminology*, 53(2), 133–157. https://doi.org/10.1111/1745-9125.12070





#### Figure 4. The Law of Crime Concentration in Small Cities

The street segment has been identified as a useful division of a city because it is a sort of "micro-community," in that a block has certain culture, closeness, norms, activities, boundaries, and historical evolution. These qualities make it "an important theoretical unit in the studying of crime at place".<sup>149</sup> The "street segment" is two block faces on both sides of a street between two intersections.<sup>150</sup> It is a better micro-unit choice than smaller units, such as addresses, and makes for less complicated data gathering and analysis. Intersections have, on occasion, been used in addition to street segments. "City level gun violence trends are understood best by the analyses of trends at a very small number of micro places, such as street segments and intersections, rather than analyses of trends at larger areal units such as neighborhoods, arbitrarily-defined policing districts, or Census tracts."<sup>151</sup> Knowing this has positively impacted gun violence policing and public policy. The more we learn about the concentration of gun violence, the more we are able to concentrate treatments for gun violence (policing, social services etc.) in those specific areas.<sup>152</sup> What are now referred to generally as "Place-Based Policing" and "Hot Spots Policing" originate from these studies and conclusions.

The natural conclusion from this, with the caveat of having only few small city studies, is that if crime is indeed so concentrated, policing and prevention resources should be similarly geospatially concentrated.<sup>153</sup> Interventions should

<sup>&</sup>lt;sup>153</sup> Weisburd, D. (2015). The law of crime concentration and the criminology of place\*: The law of crime concentration. *Criminology*, *53*(2), 133–157. https://doi.org/10.1111/1745-9125.12070



<sup>&</sup>lt;sup>148</sup> Weisburd, D. (2015). The law of crime concentration and the criminology of place\*: The law of crime concentration. *Criminology*, *53*(2), 133–157. https://doi.org/10.1111/1745-9125.12070

<sup>&</sup>lt;sup>149</sup> Id.

<sup>&</sup>lt;sup>150</sup> Weisburd, D., Bushway, S., Lum, C., & Yang, S.-M. (2004). Trajectories of crime at places: A longitudinal study of street segments in the city of Seattle\*. *Criminology*, *42*(2), 283–322. https://doi.org/10.1111/j.1745-9125.2004.tb00521.x

<sup>&</sup>lt;sup>151</sup> Braga, A. A., Papachristos, A. V., & Hureau, D. M. (2010). The concentration and stability of gun violence at micro places in Boston, 1980–2008. *Journal of Quantitative Criminology*, 26(1), 33–53. https://doi.org/10.1007/s10940-009-9082-x

<sup>&</sup>lt;sup>152</sup> Weisburd, D., Groff, E. R., & Yang, S.-M. (2014). The importance of both opportunity and social disorganization theory in a future research agenda to advance criminological theory and crime prevention at places. *Journal of Research in Crime and Delinquency*, *51*(4), 499–508. https://doi.org/10.1177/0022427814530404

focus on very specific location and not larger neighborhoods or "beats".<sup>154</sup> This conclusion extends beyond criminal justice intervention and applies as well to social interventions that may ameliorate gun violence. The concept of treating city "hot spots" in prevention efforts grows out of the now established fact of crime concentration.

#### Gun Buyback Programs

Gun buyback programs theoretically decrease the supply of guns in a community. Buyback programs encourage participation by offering cash or gift cards in exchange for weapons voluntarily surrendered and by using a "no questions asked" policy. Several studies have been done on who participates in a gun buyback program once it exists, but less studies have illuminated their effect on overall gun violence. "Additional research is needed to determine effective methods to target individuals who would have the greatest impact on gun violence if they relinquished their weapons."<sup>155</sup> Less ambiguously, these individuals are *not* relinquishing their guns during gun buybacks, which is why research is needed on *how* to get high-risk individuals to participate.

For example, some characteristics of participants in a Worcester, Massachusetts buyback program from 2009 to 2015 are that 68% had gun safety training and a majority were white males over 55 years old who did not themselves buy the gun. Most commonly, those surveyed inherited the gun they turned in, and there was a strong positive relationship between inheriting a gun and turning it in.<sup>156</sup> This is significantly different than the population of individuals involved in gun violence. In fact, 98% of gun buyback participants were white when just 65% of Worcester's population is white.<sup>157,158</sup> This study illustrates that guns are a public health risk and that buybacks take in guns, but it fails to illustrate how buybacks increase public safety by removing guns accessible to individuals at risk of violence. Even they state, "Our program has so far failed to attract significant numbers of young minority community members. Improving upon this is particularly important, given the higher burden of gun violence experienced among minority communities. A recent New York Times review article explored 358 national armed encounters occurring in 2015 where four or more people were killed or wounded. They found that 73% of the victims were black, 72% were males, and the average age was 27."<sup>159</sup>

A study that looks at three cities' programs (Worcester, MA included) found that more than half of participants (55%) did not purchase the firearm, but acquired it through inheritance, gift, or random find.<sup>160</sup> "The primary goal of gun

<sup>157</sup> Id.

<sup>158</sup> U. S. Census bureau quickfacts: Worcester city, Massachusetts. (n.d.). Retrieved April 19, 2023, from https://www.census.gov/quickfacts/worcestercitymassachusetts

<sup>&</sup>lt;sup>160</sup> Violano, P., Driscoll, C., Chaudhary, N. K., Schuster, K. M., Davis, K. A., Borer, E., Winters, J. K., & Hirsh, M. P. (2014). Gun buyback programs: A venue to eliminate unwanted guns in the community. *Journal of Trauma and Acute Care Surgery*, 77(3), S46–S50. https://doi.org/10.1097/TA.00000000000319



<sup>&</sup>lt;sup>154</sup> Braga, A. A., & Schnell, C. (2013). Evaluating place-based policing strategies: Lessons learned from the smart policing initiative in Boston. *Police Quarterly*, *16*(3), 339–357. https://doi.org/10.1177/1098611113497046

<sup>&</sup>lt;sup>155</sup> Violano, P., Driscoll, C., Chaudhary, N. K., Schuster, K. M., Davis, K. A., Borer, E., Winters, J. K., & Hirsh, M. P. (2014). Gun buyback programs: A venue to eliminate unwanted guns in the community. *Journal of Trauma and Acute Care Surgery*, 77(3), S46–S50. https://doi.org/10.1097/TA.00000000000319

<sup>&</sup>lt;sup>156</sup> Kasper, R. E., Green, J., Damle, R. N., Aidlen, J., Nazarey, P., Manno, M., Borer, E., & Hirsh, M. P. (2017). And the survey said.... Evaluating rationale for participation in gun buybacks as a tool to encourage higher yields. *Journal of Pediatric Surgery*, *52*(2), 354–359. https://doi.org/10.1016/j.jpedsurg.2016.08.009

<sup>&</sup>lt;sup>159</sup> Kasper, R. E., Green, J., Damle, R. N., Aidlen, J., Nazarey, P., Manno, M., Borer, E., & Hirsh, M. P. (2017). And the survey said.... Evaluating rationale for participation in gun buybacks as a tool to encourage higher yields. *Journal of Pediatric Surgery*, *52*(2), 354–359. https://doi.org/10.1016/j.jpedsurg.2016.08.009

buyback programs is the removal of unwanted firearms from the community," not necessarily the increase of safety and decrease of gun violence. "To improve the effectiveness of gun buyback programs, it is necessary to understand the demographic that is likely to participate. The majority of participants in our gun buyback program study were white males. Most have additional weapons at home. Participants are more likely to reside in suburban affluent communities than in urban locations, which is similar to other reports."<sup>161</sup> As there has not yet been innovation in how to attract likely perpetrators and likely victims of gun violence to these gun buybacks, and as we know the demography of said population, gun buybacks are not linked causally to less gun violence.

<sup>&</sup>lt;sup>161</sup> Violano, P., Driscoll, C., Chaudhary, N. K., Schuster, K. M., Davis, K. A., Borer, E., Winters, J. K., & Hirsh, M. P. (2014). Gun buyback programs: A venue to eliminate unwanted guns in the community. *Journal of Trauma and Acute Care Surgery*, 77(3), S46–S50. https://doi.org/10.1097/TA.00000000000319



#### Table 3

Reasons cited for turning in gun(s), 2009–2015.

	Ν	%
Don't need it	131	48.0
Afraid kids would get it	37	13.55
Safety	21	7.69
Need gift cards	19	6.96
Family member asked	15	5.49
Other	15	5.49
Can't store it	14	5.13
Afraid of guns	9	3.30
Don't know how to use it	6	2.20
Afraid used against me	4	1.47
Bad experience	2	0.73
Total	382	100

TABLE 2. Reasons Cited for Turning in Firearm: Worcester Gun	
Buyback Program	

	Ν	%*
Reason*		
Didn't need the firearm	51	47%
Miscellaneous reason**	17	16%
A family member asked you to	15	14%
Concerned that children had access	14	13%
Wanted gift certificates	10	9.2%
Cannot store it properly	7	6.4%
Afraid of the firearm	7	6.4%
Did not answer	7	6.4%
Concerned might be used against you	4	3.7%
No longer being used	3	2.8%
Old gun	2	1.8%

\*Participants were able to choose more than one answer, percent adds up to more than 100%.

\*\*Miscellaneous reasons cited for turning in gun: didn't want it, turning in for a friend, too many guns, it would be stolen, gun not accurate, inherited, owner passed.

163

162

#### Hot Spots Policing

It is a generally known fact that hot spots policing is effective at reducing crime. The effectiveness of hot spots policing bears out in the extensive body of research that includes numerous experimental and quasi-experimental studies.<sup>164</sup>

<sup>162</sup> Kasper, R. E., Green, J., Damle, R. N., Aidlen, J., Nazarey, P., Manno, M., Borer, E., & Hirsh, M. P. (2017). And the survey said.... Evaluating rationale for participation in gun buybacks as a tool to encourage higher yields. *Journal of Pediatric Surgery*, *52*(2), 354–359. https://doi.org/10.1016/j.jpedsurg.2016.08.009

<sup>163</sup> Violano, P., Driscoll, C., Chaudhary, N. K., Schuster, K. M., Davis, K. A., Borer, E., Winters, J. K., & Hirsh, M. P. (2014). Gun buyback programs: A venue to eliminate unwanted guns in the community. *Journal of Trauma and Acute Care Surgery*, 77(3), S46–S50. https://doi.org/10.1097/TA.00000000000319

<sup>164</sup> Weisburd, D., & Telep, C. W. (2014). Hot spots policing: What we know and what we need to know. *Journal of Contemporary Criminal Justice*, *30*(2), 200–220. https://doi.org/10.1177/1043986214525083



Page 124 of 151

### **APPENDIX N**

Braga (2007) stated, "extant evaluation research seems to provide fairly robust evidence that hot spots policing is an effective crime prevention strategy".<sup>165</sup>

Hot spots policing originated out of the widespread acknowledgement that crime, including gun violence, is clustered heavily around very small geospatial units within a city. It is a strategy that focuses prevention resources on specific locations where crime is highly concentrated.<sup>166</sup> It is widely accepted that a very small percentage of units of analysis of place is responsible for a majority of crime incidents.<sup>167</sup> Simply stated, when focused on small units of geography with high rates of crime, police can effectively tackle crime and disorder.<sup>168</sup>

Instead of larger units, hot spots policing can adopt a range of responses focused on street segments and intersections. This contrasts with the traditional policing strategy which focuses on individuals.<sup>169</sup> Police records can be analyzed to identify gun violence concentration in such places and how that concentration changes – or is stable – over time.

There is the question of what activities officers should undertake while in these hot spots. Just increasing officer presence at a hot spot has a deterrent effect on crime.<sup>170</sup> In the Minneapolis Hot Spots Patrol Experiment, police were not given specific instructions other than to increase patrol at hot spots. Increased police presence alone had a statistically significant effect on deterring crime.<sup>171</sup> The theory of change here is that criminals will note the police presence and be deterred due to the increased cost of offending. Analysis by Koper (1995) concluded that the ideal time spent at each hot spot is 15 minutes. After that interval, police presence has diminished marginal returns. This phenomenon is known as the "Koper curve".<sup>172</sup> "Survival time" is the amount of time it takes for crime or disorder to happen after an officer has departed. When officers are just present for 15 minutes, survival time increased by 23%.<sup>173</sup>

<sup>&</sup>lt;sup>173</sup> Weisburd, D., & Telep, C. W. (2014). Hot spots policing: What we know and what we need to know. *Journal of Contemporary Criminal Justice*, *30*(2), 200–220. https://doi.org/10.1177/1043986214525083



<sup>&</sup>lt;sup>165</sup> Braga, A. A., Turchan, B. S., Papachristos, A. V., & Hureau, D. M. (2019). Hot spots policing and crime reduction: An update of an ongoing systematic review and meta-analysis. *Journal of Experimental Criminology*, *15*(3), 289–311. https://doi.org/10.1007/s11292-019-09372-3

<sup>&</sup>lt;sup>166</sup> Weisburd, D., & Telep, C. W. (2014). Hot spots policing: What we know and what we need to know. *Journal of Contemporary Criminal Justice*, *30*(2), 200–220. https://doi.org/10.1177/1043986214525083

<sup>&</sup>lt;sup>167</sup> Weisburd, D. (2015). The law of crime concentration and the criminology of place\*: The law of crime concentration. *Criminology*, *53*(2), 133–157. https://doi.org/10.1111/1745-9125.12070

<sup>&</sup>lt;sup>168</sup> Papachristos, A. V., Braga, A. A., & Hureau, D. M. (2012). Social networks and the risk of gunshot injury. *Journal of Urban Health*, 89(6), 992–1003. https://doi.org/10.1007/s11524-012-9703-9

<sup>&</sup>lt;sup>169</sup> Weisburd, D., & Telep, C. W. (2014). Hot spots policing: What we know and what we need to know. *Journal of Contemporary Criminal Justice*, *30*(2), 200–220. https://doi.org/10.1177/1043986214525083

<sup>&</sup>lt;sup>170</sup> Braga, A. A., Turchan, B. S., Papachristos, A. V., & Hureau, D. M. (2019). Hot spots policing and crime reduction: An update of an ongoing systematic review and meta-analysis. *Journal of Experimental Criminology*, *15*(3), 289–311. https://doi.org/10.1007/s11292-019-09372-3

<sup>&</sup>lt;sup>171</sup> Sherman, L. W., & Weisburd, D. (1995). General deterrent effects of police patrol in crime "hot spots": A randomized, controlled trial. *Justice Quarterly*, *12*(4), 625–648. https://doi.org/10.1080/07418829500096221

<sup>&</sup>lt;sup>172</sup> Koper, C. S. (1995). Just enough police presence: Reducing crime and disorderly behavior by optimizing patrol time in crime hot spots. *Justice Quarterly*, *12*(4), 649–672. https://doi.org/10.1080/07418829500096231

Page 125 of 151

# **APPENDIX N**

Although mere presence produces crime control benefits, when police undertake tailored and specific interventions at each hot spot, the more effective the program at reducing crime after police depart and in the long-run.<sup>174</sup> The more diverse the intervention strategy at place, the greater deterrence it is shown to have in hot spots. This strategy is known as Problem-Oriented Policing and is described later in this report. Problem-Oriented Policing programs that incorporate these tailored responses produce effect sizes that are more than double those produced by hot spots studies focused only on police presence.

The "question of displacement versus deterrence is crucial to evaluation costs and benefits of the policies but also has implications for understanding criminal incentives and behavior."<sup>175</sup> The larger body of literature on hot spots policing and displacement concludes that violent crime simply does not displace geospatially to neighboring areas. Displacement is the idea that interventions at a place will cause crime to shift spatially to a neighboring or new area as offenders evaluate risks related to certain areas and relocate. If anything, hot spots policing actually sees a diffusion of crime control *benefits* to neighboring areas.

A large, city-wide study conducted in Bogotá, Colombia is an outlier. It did find displacement of property crimes but found no evidence of displacement for violent crimes. This is significant because, there is something specific about violent crimes ("crimes of passion") that does not spill over into neighboring areas or other parts of the city. This is consistent with the idea that offenders with sustained motives (like theft) respond strategically to targeted police presence and choose to relocate. Crimes of passion might be easier to deter, given that they target a specific person in a specific place. This suggests that policymakers should consider carefully if the crime patterns in their city can be deterred by place-based hot spots policing.<sup>176</sup> Gun violence is usually a "crime of passion," not one of convenience, and therefore it is likely that the hot spots policing model would effectively address such crimes.

Displacement that is not nearby or geospatial in nature, however, is understudied and not fully understood. Perhaps there is displacement of the crime type – the specific crime of gun violence does not occur but another type of crime is committed instead.<sup>177</sup> Or, displacement could occur but much farther away, although they did not find this for violent crime in Bogotá.<sup>178</sup>

There are three possible counter-effective outcomes of hot spots policing. First, increasing police presence in an area may lead residents to believe crime has increased, thereby producing fear. Out of fear, residents can retreat from the community and the social controls that deter crime can break down.<sup>179</sup> Second, if hot spots policing decreases collective efficacy, it could increase crime over the long run and any short-term crime control gains would be offset. "Collective

<sup>&</sup>lt;sup>179</sup> Wilson, G. L. K., James Q. (1982, March 1). *Broken windows*. The Atlantic. https://www.theatlantic.com/magazine/archive/1982/03/broken-windows/304465/



<sup>&</sup>lt;sup>174</sup> Braga, A. A., Turchan, B. S., Papachristos, A. V., & Hureau, D. M. (2019). Hot spots policing and crime reduction: An update of an ongoing systematic review and meta-analysis. *Journal of Experimental Criminology*, *15*(3), 289–311. https://doi.org/10.1007/s11292-019-09372-3

<sup>&</sup>lt;sup>175</sup> Blattman, C., Green, D. P., Ortega, D., & Tobón, S. (2021). Place-based interventions at scale: The direct and spillover effects of policing and city services on crime. *Journal of the European Economic Association*, *19*(4), 2022–2051. https://doi.org/10.1093/jeea/jvab002

<sup>&</sup>lt;sup>176</sup> Id.

<sup>&</sup>lt;sup>177</sup> Weisburd, D., & Telep, C. W. (2014). Hot spots policing: What we know and what we need to know. *Journal of Contemporary Criminal Justice*, *30*(2), 200–220. https://doi.org/10.1177/1043986214525083

<sup>&</sup>lt;sup>178</sup> Blattman, C., Green, D. P., Ortega, D., & Tobón, S. (2021). Place-based interventions at scale: The direct and spillover effects of policing and city services on crime. *Journal of the European Economic Association*, *19*(4), 2022–2051. https://doi.org/10.1093/jeea/jvab002

Page 126 of 151

# **APPENDIX N**

efficacy" means the ability of a community to operate with common values and regulate behavior within it through strong relationships and mutual trust.<sup>180</sup> Weisburd et al. (2004) found that the "hotter" the spot, the lower the rates of collective efficacy.<sup>181</sup> Lastly, a concern of hot spots policing is that it may decrease police legitimacy. To do their job, police need support and cooperation from the public, and their willingness to defer to their authority. If this breaks down, long term, a community could become lawless and even attract crime from elsewhere.<sup>182</sup> Essentially, can simple everyday police methods produce long-term crime reductions at hot spots without deeper structural change to address inequities at the heart of crime?<sup>183</sup> Each of the above counter-effects could in the long-term offset the short-term gains made from hot spots policing.

While the theories underpinning the potential downsides of hot spots policing are valid, none have been studied to the degree where experts feel confident expressing that they ring true. In particular, there are conflicting studies regarding the impact of hot spots policing on police legitimacy. There is not enough research to make a judgment call on these concerns.<sup>184</sup> The police and criminal justice practitioners must monitor and evaluate their own community's fear of crime, collective efficacy, and police legitimacy to understand the possible or likely impacts of a hot spots policing program in their city.

In addition to not knowing the full range of hot spots policing effects, we also do not fully understand the impacts of hot spots policing on rural areas or smaller cities.<sup>185</sup> Larger cities are almost always the focus of the literature with few exceptions. One study of San Bernardino County looked at hot spots in a suburban sprawl environment. While lower-activity places may still be "crime hot spots" in smaller jurisdictions, the ability of the police to influence crime at such places may be different. The number of events at each hot spot in San Bernardino County was too small to allow for statistically powerful outcomes. This is likely to be a serious barrier to evaluation in many smaller cities or in rural areas.

One study of Manhattan, Kansas evaluated their Operation Laser Point.<sup>186</sup> In it, the police targeted micro-hot spot locations and instituted regular, daily directed patrol visits, community engagement, and problem solving techniques. Crime decreased after the program began and held fairly steady throughout the program and afterward. Crime also declined in areas outside the hot spots, supporting prior research showing diffusion of crime control benefits. This study

<sup>185</sup> Id.

<sup>&</sup>lt;sup>186</sup> Koper, C. S., Lum, C., Wu, X., & Hegarty, T. (2021). The long-term and system-level impacts of institutionalizing hot spot policing in a small city. *Policing: A Journal of Policy and Practice*, *15*(2), 1110–1128. https://doi.org/10.1093/police/paaa096



<sup>&</sup>lt;sup>180</sup> Weisburd, D., Hinkle, J. C., Famega, C., & Ready, J. (2011). The possible "backfire" effects of hot spots policing: An experimental assessment of impacts on legitimacy, fear and collective efficacy. *Journal of Experimental Criminology*, 7(4), 297–320. https://doi.org/10.1007/s11292-011-9130-z

<sup>&</sup>lt;sup>181</sup> Weisburd, D., Bushway, S., Lum, C., & Yang, S.-M. (2004). Trajectories of crime at places: A longitudinal study of street segments in the city of Seattle\*. *Criminology*, *42*(2), 283–322. https://doi.org/10.1111/j.1745-9125.2004.tb00521.x

<sup>&</sup>lt;sup>182</sup> Weisburd, D., Hinkle, J. C., Famega, C., & Ready, J. (2011). The possible "backfire" effects of hot spots policing: An experimental assessment of impacts on legitimacy, fear and collective efficacy. *Journal of Experimental Criminology*, 7(4), 297–320. https://doi.org/10.1007/s11292-011-9130-z

<sup>&</sup>lt;sup>183</sup> Koper, C. S., Lum, C., Wu, X., & Hegarty, T. (2021). The long-term and system-level impacts of institutionalizing hot spot policing in a small city. *Policing: A Journal of Policy and Practice*, *15*(2), 1110–1128. https://doi.org/10.1093/police/paaa096

<sup>&</sup>lt;sup>184</sup> Weisburd, D., & Telep, C. W. (2014). Hot spots policing: What we know and what we need to know. *Journal of Contemporary Criminal Justice*, *30*(2), 200–220. https://doi.org/10.1177/1043986214525083

shows that hot spots policing can be effective as a long-term crime control strategy in small cities – positive evidence for suburban areas and in lower crime areas of large cities.<sup>187</sup>

#### Problem Oriented Policing

"Problem-Oriented Policing" or POP was developed by Herman Goldstein as an alternative method to traditional reactive efforts to address chronic problems.<sup>188</sup> It was his view that American policing had fallen ill with "means over ends" syndrome, placing more emphasis in their improvement efforts on organization and operating methods (number of arrests, average response time) than on the substantive outcome of their work".<sup>189</sup> Essentially, they became so focused on means of policing, like staffing and management, that they were ignoring the things they were meant to solve. POP, he suggested, would refocus police on crime and disorder. This, he believed, would be a paradigm shift that would replace incident-driven, reactive "standard" policing with a model that required police to be proactive.<sup>190</sup>

POP emphasizes the analysis of crime trends and root causes of crime in a community. It can be applied in neighborhoods, non-residential areas, or whole cities. This approach requires police to take a proactive stance by closely examining violence trends and customizing interventions for specific issues. While law enforcement plays a significant role in overseeing and participating in POP, non-law enforcement entities such as community organizations, healthcare services, other city departments and municipal actors may also have a part to play in addressing some problems. These non-law enforcement partnerships were key to ameliorating crime and disorder, in Goldstein's vision of POP. Additionally, POP demands that law enforcement evaluate their strategies and determine whether they have achieved their goals.<sup>191</sup> Because of this systematic method, Goldstein emphasized the importance of having personnel trained in research and assessment.<sup>192</sup>

Most traditionally, the S.A.R.A. method (Scanning-Analysis-Response-Assessment) is used when applying POP. Eck and Spelman developed the method in 1987 as a "framework for uncovering complex mechanisms at play in crime problems and for developing tailor-made interventions to address the underlying conditions that cause crime problems".<sup>193</sup> "Scanning" involves the identification and prioritization of potential problems that may be causing crime within a jurisdiction. "Analysis" involves and in-depth evaluation of problems using a variety of data sources so the most appropriate response can be developed. This is not just about problem outcomes like traditional policing but concerned with the underlying processes that lead to problems. "Response" is the development and implementation of an intervention tailored to the nature of the problem distilled in the analysis phase. Response searches should be broad,

<sup>189</sup> Id.

<sup>190</sup> Id.

<sup>&</sup>lt;sup>193</sup> Eck, J. E., & Spelman, W. (1987). *Problem-solving: Problem-oriented policing in Newport News*. U.S. Dept. of Justice, National Institute of Justice.



<sup>&</sup>lt;sup>187</sup> Koper, C. S., Lum, C., Wu, X., & Hegarty, T. (2021). The long-term and system-level impacts of institutionalizing hot spot policing in a small city. *Policing: A Journal of Policy and Practice*, *15*(2), 1110–1128. https://doi.org/10.1093/police/paaa096

<sup>&</sup>lt;sup>188</sup> Goldstein, H. (1979). Improving policing: A problem-oriented approach. *Crime & Delinquency*, 25(2), 236–258. https://doi.org/10.1177/001112877902500207

<sup>&</sup>lt;sup>191</sup> Eck, J. E., & Spelman, W. (1987). Who ya gonna call? The police as problem-busters. *Crime & Delinquency*, *33*(1), 31–52. https://doi.org/10.1177/0011128787033001003

<sup>&</sup>lt;sup>192</sup> Hinkle, Joshua C., et al. "Problem-Oriented Policing for Reducing Crime and Disorder: An Updated Systematic Review and Meta-Analysis." *CrimRxiv*, July 2021. *DOI.org (Crossref)*, https://doi.org/10.21428/cb6ab371.5277ad69.

Page 128 of 151

# **APPENDIX N**

involving law enforcement and non-law enforcement methods, other agencies, community groups and members. "Assessment" is the ongoing monitoring and evaluation of the response effect on targeted problem(s). This process is intended lead to continual improvements and refinement in further iterations of the response.<sup>194</sup>

The three musts in conducting POP are that problems must be defined specifically, information must be collected from sources outside the department, and agencies must engage in a broad search for solutions. The best solutions tend to involve public and private entities that have a stake in solving the problem. Officers tend to get a more satisfying experience doing POP than traditional police work because they directly observe the results of their work, although it does require additional training and management.<sup>195</sup>

Recently, it has been theorized that there are four "types" of crime-involved places that problem solving would benefit – crime sites, convergent settings, comfort spaces, and corrupting spots. Crime sites are those which analysts can identify on a map, through hot spot analysis or observation alone. Convergent settings are public places where people come together. For example, there is a bus depot in Cincinnati, Ohio where buses converge, and this space is a meeting spot for delinquent teenagers. Depending on the circumstances, there may or may not be crime occurring at a convergent setting. Third, comfort spaces are those which are private locations that offenders use for a variety of reasons, from hanging out to storing supplies to surveilling for the presence of law enforcement. Offenders prefer that crimes are not committed in comfort spaces.<sup>196</sup> Lastly, corrupting spots are those that are often businesses that allow for the facilitation of crime. An example is an auto repair shop that takes stolen car parts. Identifying these locations can, according to John Eck, Ph.D. and Lt. Matt Hammer, Ph.D., go a long way in dismantling place systems underlying crime.<sup>197</sup>

A meta-analysis of POP suggests a statistically significant average decline (-33.8%) in general crime and disorder in treatment areas as opposed to controls. The analysis did not find significant spatial displacement of crime to other areas, but it did find evidence of some diffusion of crime control *benefits* to neighboring areas.<sup>198</sup> In terms of cost-effectiveness, crime "crackdowns", or person-based programs where services have to be continually delivered, are less effective at lasting crime decline than programs where lasting change is instituted. The former sees deterrent effects erode when a program ends.<sup>199</sup>

The greatest deterrence results are found when police combine hot spots policing with POP (situational prevention strategies). Disrupting situational dynamics that are catalysts to gun violence increases the necessary risk or effort in offending, or reduces attractiveness of possible victims. These interventions can range from an officer patrolling the block or city services creating green space or installing better street lighting. Razing abandoned buildings and cleaning

<sup>&</sup>lt;sup>198</sup> Hinkle, Joshua C., et al. "Problem-Oriented Policing for Reducing Crime and Disorder: An Updated Systematic Review and Meta-Analysis." *CrimRxiv*, July 2021. *DOI.org (Crossref)*, https://doi.org/10.21428/cb6ab371.5277ad69.



199 Id.

<sup>&</sup>lt;sup>194</sup> Chief Eliot Isaac, Lt. Matthew Hammer M.S., Blake Christenson M.A., & Dr. Tamara D. Madensen. (2017). *P.I.V.O.T. Place Based Investigations of Violent Offender Territories* (Herman Goldstein Award Submission). Cincinnati Police Department.

<sup>&</sup>lt;sup>195</sup> Eck, J. E., & Spelman, W. (1987). Who ya gonna call? The police as problem-busters. *Crime & Delinquency*, *33*(1), 31–52. https://doi.org/10.1177/0011128787033001003

<sup>&</sup>lt;sup>196</sup> Eck, J. (2023, March 24). Professor of Criminal Justice at the University of Cincinnati [Zoom].

<sup>&</sup>lt;sup>197</sup> Chief Eliot Isaac, Lt. Matthew Hammer M.S., Blake Christenson M.A., & Dr. Tamara D. Madensen. (2017). *P.I.V.O.T. Place Based Investigations of Violent Offender Territories* (Herman Goldstein Award Submission). Cincinnati Police Department.

up graffiti are also common implementations of POP in hot spots. Despite this, POP often addresses non-geographic crime concentration – repeat offenders, repeat victims, hot products etc. While POP can be a type of Hot Spots Policing, many hot spots programs do not use the systematic approach of POP, which itself does not favor any particular intervention.<sup>200</sup>

Potential pitfalls to POP implementation are similar to those for hot spot policing: increased fear of crime, and decreased collective efficacy and police legitimacy.

#### Social Network Analysis as it Relates to Gun Violence

The epidemiological approach to behavior promises community leaders a better way to prevent gun violence – through Social Network Analysis (SNA) and identification of individuals vulnerable to perpetration and victimization.<sup>201</sup> A social network is a bounded number of social actors connected by various relationships ("ties") – family, friendship, schooling, neighborhood, sexual relationships, etc.<sup>202</sup>. Theoretically, SNA refers to the statistical analysis of how actors, usually people, are connected and influence each other's thoughts, feelings, and actions.<sup>203,204</sup> "As with other important health problems, most cases of firearm violence arise from large but low-risk subsets of the population".<sup>205</sup>

Like many health phenomena, gun violence has been widely studied as a social contagion, in that it has been shown repeatedly to diffuse in a population, transmitted from person to person through social interaction.<sup>206</sup> This means that individuals that have been exposed to gun violence, or exposed to individuals that have been perpetrators or victims of gun violence, have greater risk of victimization or perpetration when compared to those that have not.<sup>207</sup> A study of homicides in Newark, NJ found that homicides were "not random but...moved [by a] similar process to an infectious disease, with firearms and gangs operating as infectious agents".<sup>208</sup> Direct exposure has a larger positive relationship to involvement with gun violence, although even small amounts of exposure can increase the likelihood of future victimization.<sup>209</sup> One study of nonfatal gunshot victim social networks determined that a 1% increase in exposure to

<sup>202</sup> Wasserman, Stanley, and Katherine Faust. Social Network Analysis: Methods and Applications. Cambridge University Press, 1994.

<sup>203</sup> Id.

<sup>204</sup> Papachristos, Andrew V., et al. "Social Networks and the Risk of Gunshot Injury." *Journal of Urban Health*, vol. 89, no. 6, Dec. 2012, pp. 992–1003. *DOI.org (Crossref)*, https://doi.org/10.1007/s11524-012-9703-9.

<sup>205</sup> Wintemute, Garen J. "The Epidemiology of Firearm Violence in the Twenty-First Century United States." *Annual Review of Public Health*, vol. 36, no. 1, Mar. 2015, pp. 5–19. *DOI.org (Crossref)*, https://doi.org/10.1146/annurev-publhealth-031914-122535.

<sup>206</sup> Kadushin, Charles. Understanding Social Networks: Theories, Concepts, and Findings. Oxford University Press, 2012.

<sup>207</sup> Tracy, Melissa, et al. "The Transmission of Gun and Other Weapon-Involved Violence Within Social Networks." *Epidemiologic Reviews*, Jan. 2016, p. mxv009. *DOI.org (Crossref)*, https://doi.org/10.1093/epirev/mxv009.

<sup>208</sup> Zeoli, April M., et al. "Homicide as Infectious Disease: Using Public Health Methods to Investigate the Diffusion of Homicide." *Justice Quarterly*, vol. 31, no. 3, May 2014, pp. 609–32. *DOI.org (Crossref)*, https://doi.org/10.1080/07418825.2012.732100.

<sup>&</sup>lt;sup>209</sup> McGee, Zina T., et al. "A Multivariate Analysis of Gun Violence among Urban Youth: The Impact of Direct Victimization, Indirect Victimization, and Victimization among Peers." *Cogent Social Sciences*, edited by Jamie Halsall, vol. 3, no. 1, Jan. 2017, p. 1328772. *DOI.org* (*Crossref*), https://doi.org/10.1080/23311886.2017.1328772.



<sup>&</sup>lt;sup>200</sup> Hinkle, Joshua C., et al. "Problem-Oriented Policing for Reducing Crime and Disorder: An Updated Systematic Review and Meta-Analysis." *CrimRxiv*, July 2021. *DOI.org (Crossref)*, https://doi.org/10.21428/cb6ab371.5277ad69.

<sup>&</sup>lt;sup>201</sup> McGee, Zina T., et al. "A Multivariate Analysis of Gun Violence among Urban Youth: The Impact of Direct Victimization, Indirect Victimization, and Victimization among Peers." *Cogent Social Sciences*, edited by Jamie Halsall, vol. 3, no. 1, Jan. 2017, p. 1328772. *DOI.org* (*Crossref*), https://doi.org/10.1080/23311886.2017.1328772.



gunshot victims in one's immediate network increases the odds of becoming a victim by 1.1%. It also found that 10 percent exposure to victims at distances  $\leq 2$  ties increases the odds of gunshot victimization by 27.0 percent, and 25 percent exposure to victims increases the odds by 81.6 percent.<sup>210</sup>

While gun violence may seem random, studying the social network underlying it can shed light on just how connected exposure is to future perpetration or future victimization. For example, we know from empirical and anecdotal data that young minority males are the most likely victims of gunshot injuries. Homicide risk is concentrated to a remarkable degree among Black males over the life course. At ages 20 to 29 in 2012, the firearm homicide rate for Black males was at least five times higher than that for Hispanic males and at least 20 times that for White males.<sup>211</sup>

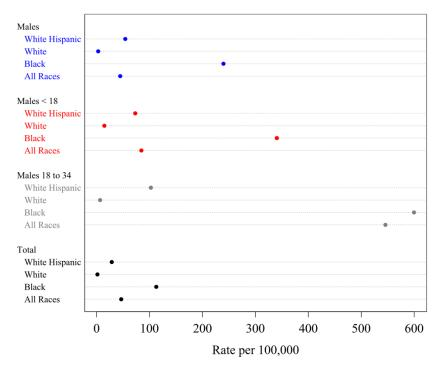


Fig. 2. Rates of nonfatal gunshot victimization in Chicago, 2006–2012.

212

But, we cannot know why, between two young men with identical risk factors, one ends up victimized and one does not. "Defining the at-risk population as including young, minority males living in disadvantaged neighborhoods is not refined enough to capture the extreme concentration of gun violence in urban environments. Urban gun violence trends may be best understood as generated by a very small number of high-risk individuals who participate in high-risk social networks

<sup>&</sup>lt;sup>212</sup> Papachristos, Andrew V., et al. "Tragic, but Not Random: The Social Contagion of Nonfatal Gunshot Injuries." *Social Science & Medicine*, vol. 125, Jan. 2015, pp. 139–50. *DOI.org (Crossref)*, https://doi.org/10.1016/j.socscimed.2014.01.056.



<sup>&</sup>lt;sup>210</sup> Papachristos, Andrew V., et al. "Tragic, but Not Random: The Social Contagion of Nonfatal Gunshot Injuries." *Social Science & Medicine*, vol. 125, Jan. 2015, pp. 139–50. *DOI.org (Crossref)*, https://doi.org/10.1016/j.socscimed.2014.01.056.

<sup>&</sup>lt;sup>211</sup> Wintemute, G. J. (2015). The epidemiology of firearm violence in the twenty-first century United States. *Annual Review of Public Health*, *36*(1), 5–19. https://doi.org/10.1146/annurev-publhealth-031914-122535

and perpetrate their shootings at a very small number of high-risk micro places".<sup>213</sup> This is where social network analysis, rather than examining neighborhoods or census tracts, can be useful in identifying at-risk individuals. SNA theorists claim that violence prevention efforts accounting for social contagion, in addition to demographics, have the potential to prevent more shootings than efforts that focus only on demographics.<sup>214</sup>

Many studies on gun violence networks show that while all victims are in one very large and possibly additional smaller networks, gun violence is even more concentrated *within* networks. Only with SNA can we more precisely predict an individual's risk within a certain network. One study of Boston shootings found that 85% of all gunshot injuries in a sample occurred within just one social network and that the closer one is to a gunshot victim (in number of ties), the greater the probability of one's own victimization.<sup>215</sup> In the Newark, NJ study mentioned above, one third of all fatal and nonfatal shootings occurred in a network of less than 4% of the city's population. This phenomenon has tremendous implications for public policy interventions aimed at reducing gun violence. If gun violence is affecting one very small subset of a larger network, police, along with city departments and social service organizations can most efficiently target those individuals for maximum violence prevention.

#### Gangs and Gang Membership

It has been widely studied and concluded that membership in a gang is highly associated with violent victimization.<sup>216</sup> Social Network Analysis (SNA) can provide mathematical understanding of gang-related networks and violent involvement in crime. Violence, specifically gun violence, can spread within co-offending networks from gang members to non-gang members.<sup>217</sup> A co-offending network is a network of individuals who have committed crimes together in the past, regardless of gang status. Some offenders in these networks are gang members and some are not, as not all criminal associates of gang members are necessarily in gangs.<sup>218</sup> Co-offending networks have been well documented in criminology as a base for the sociological processes underpinning crime and violence.<sup>219</sup> Co-offending as a mechanism to study gunshot violence has been used several times to understand the effect of past history of violent crime (or gang membership) on future risk of violent crime.

<sup>218</sup> Id.

<sup>&</sup>lt;sup>219</sup> Warr, M. (2002). Companions in crime: The social aspects of criminal conduct. Cambridge University Press.



<sup>&</sup>lt;sup>213</sup> Braga, Anthony A., et al. "The Concentration and Stability of Gun Violence at Micro Places in Boston, 1980–2008." *Journal of Quantitative Criminology*, vol. 26, no. 1, Mar. 2010, pp. 33–53. *DOI.org (Crossref)*, https://doi.org/10.1007/s10940-009-9082-x.

<sup>&</sup>lt;sup>214</sup> Green, B., Horel, T., & Papachristos, A. V. (2017). Modeling contagion through social networks to explain and predict gunshot violence in Chicago, 2006 to 2014. *JAMA Internal Medicine*, *177*(3), 326. https://doi.org/10.1001/jamainternmed.2016.8245

<sup>&</sup>lt;sup>215</sup> Papachristos, Andrew V., et al. "Social Networks and the Risk of Gunshot Injury." *Journal of Urban Health*, vol. 89, no. 6, Dec. 2012, pp. 992–1003. *DOI.org (Crossref)*, https://doi.org/10.1007/s11524-012-9703-9.

<sup>&</sup>lt;sup>216</sup> Decker, S. H., Pyrooz, D. C., & Moule, R. K. (2014). Disengagement from gangs as role transitions. *Journal of Research on Adolescence*, 24(2), 268–283. https://doi.org/10.1111/jora.12074

<sup>&</sup>lt;sup>217</sup> Papachristos, A. V., Braga, A. A., Piza, E., & Grossman, L. S. (2015). The company you keep? The spillover effects of gang membership on individual gunshot victimization in a co-offending network: gang membership, networks, & victimization. *Criminology*, *53*(4), 624–649. https://doi.org/10.1111/1745-9125.12091

Page 132 of 151

# **APPENDIX N**

One co-offender network study of gang members in Newark, NJ found that gang membership increases the odds of gunshot victimization by 344%.<sup>220</sup> That study also concluded that one or more ties to a gang member, or the closer in proximity to a gang member (even when not direct) within the co-offending network significantly increases the probability that one will experience fatal or non-fatal gunshot victimization.<sup>221</sup> Almost one third of all fatal or non-fatal shootings occurred in a network comprised of less than 4% of the city's population. If a subset of a city's gun violence is gang related, it is clear that performing SNA and locating individuals most at risk for intervention would be an effective and logical step toward reducing gun violence.

#### Domestic Violence and Firearm Accessibility

Nicholas Kristoff with the New York Times writes that we already bar felons from owning guns, and we should go a step further and bar violent misdemeanor offenders from possessing guns.<sup>222</sup> California has taken this step. In California, there is a domestic violence misdemeanor firearm prohibition, required firearm relinquishment for domestic violence misdemeanors, and required reporting of domestic violence misdemeanors to national databases.

Stalking, domestic violence, and alcohol abuse are particular warning signs of future violence. A study on femicide in intimate partner relationships states that "an abusive partner's access to a firearm is a serious threat to victims of domestic violence, making it five times more likely that [they] will be killed".<sup>223</sup> States that bar those subject to active domestic violence restraining orders from accessing guns have seen a 13% reduction in intimate partner homicides involving firearms.<sup>224</sup> Removal of guns from domestic violence offenders is one of the most frequently used and effective strategies *as rated by local police* throughout the country.<sup>225</sup>

Those who have been an abuse victim of an intimate partner need intervention to "prevent further escalation of violence. Healthcare practitioners should question individuals not only about domestic violence but also about abusers' access to a gun and should provide appropriate referrals to services and information regarding serious risk in such

<sup>&</sup>lt;sup>220</sup> Papachristos, A. V., Braga, A. A., Piza, E., & Grossman, L. S. (2015). The company you keep? The spillover effects of gang membership on individual gunshot victimization in a co-offending network: gang membership, networks, & victimization. *Criminology*, *53*(4), 624–649. https://doi.org/10.1111/1745-9125.12091

<sup>&</sup>lt;sup>221</sup> Id.

<sup>&</sup>lt;sup>222</sup> Kristof, N. (2023, January 24). Opinion | a smarter way to reduce gun deaths. *The New York Times*. https://www.nytimes.com/2023/01/24/opinion/gun-death-health.html

<sup>&</sup>lt;sup>223</sup> Campbell, J. C., Webster, D., Koziol-McLain, J., Block, C., Campbell, D., Curry, M. A., Gary, F., Glass, N., McFarlane, J., Sachs, C., Sharps, P., Ulrich, Y., Wilt, S. A., Manganello, J., Xu, X., Schollenberger, J., Frye, V., & Laughon, K. (2003). Risk factors for femicide in abusive relationships: Results from a multisite case control study. *American Journal of Public Health*, *93*(7), 1089–1097. https://doi.org/10.2105/AJPH.93.7.1089

<sup>&</sup>lt;sup>224</sup> Zeoli, A. M., McCourt, A., Buggs, S., Frattaroli, S., Lilley, D., & Webster, D. W. (2018). Retracted: Analysis of the strength of legal firearms restrictions for perpetrators of domestic violence and their associations with intimate partner homicide. *American Journal of Epidemiology*, *187*(7), 1449–1455. https://doi.org/10.1093/aje/kwx362

<sup>&</sup>lt;sup>225</sup>Koper, C. S., Woods, D. J., & Kubu, B. E. (2013). Gun violence prevention practices among local police in the United States. *Policing: An International Journal of Police Strategies & Management*, *36*(3), 577–603. https://doi.org/10.1108/PIJPSM-06-2012-0052

Page 133 of 151

### **APPENDIX N**

situations."<sup>226, 227</sup> The most important thing clinicians can do is inform a victim of domestic violence that Extreme Risk Protection Orders exist.

Police can only act on active restraining orders and Extreme Risk Protection Orders, so direction should be given to victims on how to obtain one. An Extreme Risk Protection Order (ERPO) is a civil order that temporarily prohibits individuals who pose a danger to themselves or others from purchasing and possessing firearms. In California, law enforcement or clinicians, a family or household member, employers, co-workers, and employees and teachers at secondary and post-secondary schools can petition for an individual to be under an ERPO.<sup>228</sup> In California, these laws can also apply to dating partners (not true in every state).

There is both objective and anecdotal evidence that these actions work when they happen and do reduce violence.

#### Hospital Based Violence Intervention Programs (HVIPs)

The rationale for a Hospital-Based Violence Intervention Program is a public health one. Their goal is to improve the preexisting social determinants of health (such as poverty, a low level of education, and substance abuse) that may have led to violent victimization and, in doing so, prevent reinjury.<sup>229</sup> One of the strongest predictors of future injury is past injury, and victims of violent injury are more than twice as likely to die a violent death compared to matched control subjects.<sup>79,230</sup> Gunshot victims or victims of violent assault are almost always taken to trauma I hospitals. The window after an injury is considered a valuable time for intervention, while that patient is still being treated in the hospital. It has really been just over the last 20 years that these programs have emerged to take advantage of that time to break the cycle of violence.<sup>231</sup>

Hospital-Based Violence Intervention Programs identify violently injured patients and intervene at their bedside immediately following a violent victimization injury. Typically, the hospital assigns patients a case manager or social worker who evaluates patients based on the patient's perception of their own psychosocial, emotional, or financial needs and connects them with providers in the community that are capable of addressing those needs. Various models tend to emphasize that case workers need to be culturally competent and it is beneficial if they come from similar environments as patients.

<sup>&</sup>lt;sup>230</sup> Juillard, C., Cooperman, L., Allen, I., Pirracchio, R., Henderson, T., Marquez, R., Orellana, J., Texada, M., & Dicker, R. A. (2016). A decade of hospital-based violence intervention: Benefits and shortcomings. *Journal of Trauma and Acute Care Surgery*, *81*(6), 1156–1161. https://doi.org/10.1097/TA.000000000001261



<sup>&</sup>lt;sup>226</sup> Tracy, M., Braga, A. A., & Papachristos, A. V. (2016). The transmission of gun and other weapon-involved violence within social networks. *Epidemiologic Reviews*, mxv009. https://doi.org/10.1093/epirev/mxv009

<sup>&</sup>lt;sup>227</sup> Campbell, J. C., Webster, D., Koziol-McLain, J., Block, C., Campbell, D., Curry, M. A., Gary, F., Glass, N., McFarlane, J., Sachs, C., Sharps, P., Ulrich, Y., Wilt, S. A., Manganello, J., Xu, X., Schollenberger, J., Frye, V., & Laughon, K. (2003). Risk factors for femicide in abusive relationships: Results from a multisite case control study. *American Journal of Public Health*, *93*(7), 1089–1097. https://doi.org/10.2105/AJPH.93.7.1089

<sup>&</sup>lt;sup>228</sup> California code, penal code—Pen § 18100. (n.d.). Findlaw. Retrieved March 27, 2023, from https://codes.findlaw.com/ca/penal-code/pen-sect-18100/

<sup>&</sup>lt;sup>229</sup> Gorman, E., Coles, Z., Baker, N., Tufariello, A., Edemba, D., Ordonez, M., Walling, P., Livingston, D. H., & Bonne, S. (2022). Beyond recidivism: Hospital-based violence intervention and early health and social outcomes. *Journal of the American College of Surgeons*, 235(6), 927–939. https://doi.org/10.1097/XCS.00000000000409

Zuckerberg San Francisco General Hospital is the only Trauma I facility serving the whole city and county of San Francisco. Since 2005 the Wraparound Program has been implemented as its HVIP. They offer enrollment in the program to all victims of intentional injuries that are between 10-35 years old that they determine via a screening process to be at high-risk of reinjury. The victim must also be injured or live in San Francisco. Notably, patients excluded are those whose injuries are a result of domestic violence or child abuse, or if self-inflicted. Patients must consent to participation and then an initial intake and needs assessment is done. The program provides up to one year of intensive case management including mentorship, advocacy, and services from community providers. There are challenges in evaluating this program because bias is introduced by self-selection (which would likely decrease the rate of reinjury) and the fact that only patients screened to be high-risk are selected (which would likely increase the rate of reinjury). However, the injury recidivism rate decreased from 8.4% to 4.9% after its institution at Zuckerberg in 2006. A study of the Violence Intervention Advocacy Program at Boston Medical Center similarly finds that it effectively serves the population choosing the program.<sup>232</sup> The HVIP at University Hospital in Newark, New Jersey has also been studied and found achieve patient-stated short-term health and social goals in half of its enrollees during 2020.<sup>233</sup>

"Recidivism has been used as an outcome measure of HVIPs for several years. Although it adds a layer of complexity, its measurement has been linked to the cost–benefit ratio for hospitals and communities to use in obtaining grant funding and convincing administrators of the utility of HVIPs."<sup>234</sup>

In Alameda County, a CBO program called Caught in the Crossfire does hospital bed interventions similar to the Wraparound Program but, it is not directly managed by hospitals; they rely on hospital buy-in.<sup>235</sup> Their stated goals are to convince the victims, their friends, and their family not to retaliate, to reduce hostilities, and provide victims pathways to a safer life.<sup>236</sup>

#### Focused Deterrence (Custom Notifications)

The theory of change in focused deterrence is that violence can be prevented if individuals believe that the costs of violence outweigh its potential benefits.<sup>237</sup> The strategy identifies those most at risk of becoming a perpetrator of gun violence and delivers a "hard" message – that violence will not be tolerated and any of it will be met with swift arrests and criminal justice consequences. There is also the "soft" message delivery, that the police and (usually a CBO) are here to help connect the individual with resources that they can then leverage to transition away from violence.

Historically, custom notifications were delivered as part of a larger "call-in", where group members are all called to the same place and a message is communicated that "affected communities want the violence to stop, there is help available to group members who want it, and meaningful legal consequences will follow if the violence does not stop."

<sup>234</sup> Id.

<sup>236</sup> Id.

<sup>&</sup>lt;sup>237</sup> Braga, A. A. (2008). Pulling levers focused deterrence strategies and the prevention of gun homicide. *Journal of Criminal Justice*, *36*(4), 332–343. https://doi.org/10.1016/j.jcrimjus.2008.06.009



<sup>&</sup>lt;sup>232</sup> Pino, E. C., Fontin, F., James, T. L., & Dugan, E. (2021). Boston violence intervention advocacy program: Challenges and opportunities for client engagement and goal achievement. *Academic Emergency Medicine*, *28*(3), 281–291. https://doi.org/10.1111/acem.14162

<sup>&</sup>lt;sup>233</sup> Gorman, E., Coles, Z., Baker, N., Tufariello, A., Edemba, D., Ordonez, M., Walling, P., Livingston, D. H., & Bonne, S. (2022). Beyond recidivism: Hospital-based violence intervention and early health and social outcomes. *Journal of the American College of Surgeons*, 235(6), 927– 939. https://doi.org/10.1097/XCS.000000000000409

<sup>&</sup>lt;sup>235</sup> Intervention. (n.d.). Youth ALIVE! Retrieved March 28, 2023, from https://www.youthalive.org/caught-in-the-crossfire/

Page 135 of 151

# **APPENDIX N**

These, however, assume group violence is at a certain height and also require a large amount of pre-work to be done to gather the right people and communicate the messages tailored to the full group as well as to the individuals. Therefore, they are not tactical because it is not possible to get one together to prevent violence likely to occur within a day or two.

Instead, it has been valuable instead to focus just on individuals in their homes with appropriate personnel, such as probation, parole, and police officers, as well as community voices and positive "influentials" such as family members. Custom notifications have many advantages on their own. They can be delivered to anyone, regardless of whether they are on parole, probation, or in a larger group. They can be delivered to a smaller number of impact players, who often are not under court supervision and cannot be mandated to attend a call-in. They are flexible and implemented with short notice and can be delivered by law enforcement alone, community figures alone, or a combination. They can incorporate an "influential", someone close to the individual who represents a consistent, positive influence.

Incorporating influentials as partners with community members, law enforcement, and social service providers gives a strong message about making good choices and the consequences of violence. They are powerful tools for interrupting gang "beefs", heading off retaliation after a violent event, calming down outbreaks of violence and bolstering the core gun violence program. They can incorporate highly specific information meaningful to the person being notified, such as the help they personally may need or particular legal vulnerabilities they face if they continue offending. These messages can be delivered to parolees or probationers as they prepare to reenter society.<sup>238</sup> Lastly, custom notifications can create spillover violence reduction effects on group members who are socially tied to others engaged in violence, so you reach more than just those individuals that were selected for direct contact. This is especially true if Social Network Analysis is used to identify them.

It is emphasized in the literature that partnering with a CBO, such as California Partnership for Safe Communities, is ideal. A social service provider, community group, faith-based organization, or street outreach worker can increase the credibility of law enforcement and connect more genuinely with the individual. Mobilizing such organizations is critical so that the "soft" message is extended, and the individual feels cared about, related to, and that someone wants to help them. They can deliver antiviolence messages on their own or alongside law enforcement. In Cincinnati, community representatives take the lead in the notification process, speaking to impact players on their own before police, social services, and street outreach workers visit. Street outreach workers often have history of being group-involved or incarcerated and can be able to reach impact players not easily located by law enforcement. Their personal histories better able them to relate to impact players on the falsehood of the street code and what the street code has cost them.

#### Street Outreach Teams/Violence Interrupters

"Street Outreach organizations do a lot more for public safety than just trying to stop gun violence: they are anchoring institutions for neighborhood safety and well-being, dealing with issues related to housing, mental health, education, and justice."<sup>239</sup> Street Outreach Workers are credible messengers, often formerly incarcerated or have been involved in or affected by violence in the past, that help identify violence and interrupt or mediate it in real time. They have inroads

<sup>&</sup>lt;sup>239</sup> *Op-ed: What we know (And don't know) about street outreach and gun violence prevention.* (2021, October 25). Chicago Tribune. https://www.chicagotribune.com/opinion/commentary/ct-opinion-chicago-gun-violence-street-outreach-20211025-6pylamxs5jazhhyya3x3nb3eya-story.html



<sup>&</sup>lt;sup>238</sup> A New York initiative replicates the work of Chicago's Project Safe Neighborhoods (PSN), which achieved large violence reductions selecting districts through delivery of individualized messages to parolees about legal exposure and services available. Chicago districts participating in PSN communication saw a 37% reduction in homicide and a 30% decrease in recidivism among notified offenders.

Page 136 of 151

### **APPENDIX N**

to vulnerable groups that police do not, act as a conduit between group members and other participants in a city's violence reduction program, and help people make the transition away from street violence.

The overall theory of change is a public health one – that violence is like a contagious disease and its spread can be interrupted.<sup>240</sup> Operating beneath this strategy is the aim to increasing informal social controls – or fortifying a community's collective norms and standards of conduct and encouraging community members to uphold them. When done well it "marries the goal of strengthening a community's moral voice against violence with the imperative to offer help to its highest risk population. It also lends itself to concrete violence interventions, such as controlling rumors during moments of conflict, calming people down to defuse potential retaliation, and mentoring people at high risk of hurting someone or being hurt".<sup>241</sup>

"Safe Streets" in Baltimore, Maryland, and "Ceasefire" in Chicago, Illinois both used the same model and showed statistically significant decreases in the overall level of violence in treatment areas. Unfortunately, this is not a consistent outcome. While many programs do reflect the essential nature of credible messengers and violence interruption, others have either null or negative results. Often, those that have negative effects are programs that stand alone, not within broader violence reduction programs. It is also not useful to work with gangs *as gangs* – as that gives them recognition and can even increase gang cohesion. Also, programs that prioritize job or educational outcomes but don't focus primarily on street violence do not achieve their stated goal to reduce it. Even where street work has been successful and demonstrated positive effects, it has been too limited in scope and impact to reduce overall levels of violence in a city.<sup>242</sup>

Many street outreach programs do not work or communicate with law enforcement or other entities with the same goals. While they may have principled reasons for this, it undermines the interagency partnership that has been the "hallmark of effective violence interventions". Understandably, Street Outreach workers can be wary of police – it could threaten their credibility with the population they serve and need access to. Cities have ameliorated much of this by working with street workers to establish clear boundaries and clear times when they do work in tandem. Both police and street workers establish protocols in advance of their work, about how and under what conditions they will collaborate, what information they will share, and how they will address the public concern about their working together. Street workers protect the names of people they work with and do not share information with police or help them build and solve cases. Both sides need training on these protocols to maintain accountability and partnership.<sup>243</sup> The "triangle protocol" in Los Angeles establishes the city violence reduction initiative as a partner to the LAPD and their streetwork agencies, linking victims with services, brokering peace, and communicating with police about incidents. New York City has a similar organization with the Mayor's Office to Prevent Gun Violence, working in tandem with streetworkers and the NYPD. Recent Evaluation has shown this structure to be highly effective in preventing retaliatory shootings.<sup>244</sup>

<sup>243</sup> Id.

<sup>244</sup> Id.



<sup>&</sup>lt;sup>240</sup> Butts, J. A., Roman, C. G., Bostwick, L., & Porter, J. R. (2015). Cure violence: A public health model to reduce gun violence. *Annual Review of Public Health*, *36*(1), 39–53. https://doi.org/10.1146/annurev-publhealth-031914-122509

<sup>&</sup>lt;sup>241</sup> Considering the place of streetwork in violence interventions. (n.d.). *National Network for Safe Communities (NNSC)*. Retrieved March 31, 2023, from https://nnscommunities.org/guides/considering-the-place-of-streetwork-in-violence-interventions/

<sup>&</sup>lt;sup>242</sup> Id.

Andrew Papachristos, Ph.D. describes a pilot project where twice a week he and partners sit down and do network analysis *with* the outreach staff. He says that data is starting to be brought to outreach. "We do know," he says, "that when police and outreach are doing their jobs right they're actually working with the same people." Including street outreach in shooting reviews where mapping is done has shown to be beneficial in Boston and Oakland.

Operation Peacekeeper in Stockton, California exemplifies these best practices when it comes to streetwork. At one time, they used to walk a neighborhood with the police after a shooting to offer care and services. They observed that this compromised their capital with the community and the Peacekeepers ended that with support from the police. Nevertheless, the two organizations still successfully navigate violence prevention in partnership and produce public safety. The Stockton Police Department does not expect or want information from Peacekeepers' and believes that their clients need to be protected to preserve Peacekeepers' legitimacy. After gun violence, Peacekeepers' priority is stopping further violence or retaliation. They offer services and support but do not enter active crime scenes. Peacekeepers and police collaborate on "shooting reviews" to track recent violence and prevent new violence. Information is unidirectional, flowing only and carefully from police to deliver in-person messages known as "custom notifications" to people with the highest risk of gun violence involvement. The process has been developed to warn high-risk individuals that violence will not be tolerated and to offer community resources to support them and keep them safe. Oakland, California also does this as part of their gun violence reduction work.<sup>245</sup>

Chicago CRED is a Street Outreach initiative that incorporates life skills training, as well as educational and employment programming.<sup>246</sup> Early evidence suggests that street outreach reduces gun violence or at least saves the lives of participants. 18 months after beginning the program, participants in the Chicago CRED and similar programs have victimization rates 50% lower than non-participants. 63% of CRED participants that did not have a high school diploma prior to the program received one while in the program. Participants were 79% less likely to be arrested for shootings and homicides.<sup>247</sup>

Chicago CRED, despite its success and more than 250 active employees on the street, hasn't decreased the overall level of gun violence. At its scale in Chicago, for every participant in the program there are 20 more in the same neighborhood lacking equal services. Also, violence is entrenched in societies beyond the individual and their ties to others and violent situations. Although not a panacea, Dr. Papachristos of Northwestern University says that Street Outreach is a necessary component for any city looking to adopt a multi-pronged violence prevention program, but any program that doesn't consider the full neighborhood context will fall short.<sup>248</sup>

In Oakland, YouthALIVE!, the same CBO that does Hospital-Based Violence Prevention, does violence interruption.<sup>249</sup>

<sup>&</sup>lt;sup>249</sup> Intervention. (n.d.). Youth ALIVE! Retrieved March 28, 2023, from https://www.youthalive.org/caught-in-the-crossfire/



<sup>&</sup>lt;sup>245</sup> Considering the place of streetwork in violence interventions. (n.d.). *National Network for Safe Communities (NNSC)*. Retrieved March 31, 2023, from https://nnscommunities.org/guides/considering-the-place-of-streetwork-in-violence-interventions/

<sup>&</sup>lt;sup>246</sup> A nonprofit for reducing gun violence in chicago. (n.d.). Chicago CRED. Retrieved May 7, 2023, from https://www.chicagocred.org/

<sup>&</sup>lt;sup>247</sup> A nonprofit for reducing gun violence in chicago. (n.d.). Chicago CRED. Retrieved May 7, 2023, from https://www.chicagocred.org/

<sup>&</sup>lt;sup>248</sup> Op-ed: What we know (And don't know) about street outreach and gun violence prevention. (2021, October 25). Chicago Tribune. https://www.chicagotribune.com/opinion/commentary/ct-opinion-chicago-gun-violence-street-outreach-20211025-6pylamxs5jazhhyya3x3nb3eya-story.html

# Berkeley Public Policy

The Goldman School

#### Root Causes of Gun Violence

Contrary to popular thought, mental illness is not a primary contributor to interpersonal firearm violence.<sup>250,251</sup> Access to firearms and firearm ownership remain the most potent determinants of an individual's likelihood to engage in any type of gun violence.<sup>252</sup> Other predictors for future gun violence involvement are prior history of violence (especially domestic violence<sup>253</sup>) and substance abuse. The leading cause of death for teenagers and young adults is firearm violence, and homicide risk is extremely concentrated among Black males regardless of age, although it does diminish in later years.<sup>254</sup> The next most at-risk subset is Hispanic males, but the rate for Black men remains five times higher than for Hispanic men and 20 times higher than for white men.<sup>255</sup> The most common environment for gun violence is minority and economically disadvantaged neighborhoods. However, SNA reveals that the vast majority of Black and Hispanic men in these neighborhoods do *not* become victims or perpetrators, but rather the phenomenon is highly concentrated among people within a much larger network that includes, but is not limited to, that neighborhood.<sup>256</sup>

The Educational Fund to Stop Gun Violence (EFSGV) released a report in 2020 citing seven central root causes to gun violence – income inequality, poverty, underfunded public housing, under-resourced public services, underperforming schools, lack of opportunity and perception of hopelessness, and easy access to firearms by high-risk people.<sup>257</sup> Notably, only the last of these is something that police have any direct power over, and that power has been expressly curved by the Fifth U.S. Circuit Court of Appeals in three states.<sup>258</sup> However, California officials remain able to confiscate firearms from domestic abusers unless that ruling is appealed and upheld by the U.S. Supreme Court. The remainder of these root causes must be the jurisdiction of community-based organizations and a long term partnership with their municipalities or counties. A police department could, however, lead the way for these partnerships.

<sup>252</sup> Id.

<sup>255</sup> Id.

<sup>&</sup>lt;sup>258</sup> Sneed, Tierney. "Latest Supreme Court-Related Ruling Overturning Gun Regulations Worries Domestic Violence Survivor Advocates | CNN Politics." *CNN*, 12 Feb. 2023, https://www.cnn.com/2023/02/12/politics/domestic-abuse-guns-5th-circuit-supreme-court/index.html.



<sup>&</sup>lt;sup>250</sup> Swanson, Jeffrey W., et al. "Mental Illness and Reduction of Gun Violence and Suicide: Bringing Epidemiologic Research to Policy." *Annals of Epidemiology*, vol. 25, no. 5, May 2015, pp. 366–76. *DOI.org (Crossref)*, https://doi.org/10.1016/j.annepidem.2014.03.004.

<sup>&</sup>lt;sup>251</sup> Wintemute, Garen J. "The Epidemiology of Firearm Violence in the Twenty-First Century United States." *Annual Review of Public Health*, vol. 36, no. 1, Mar. 2015, pp. 5–19. *DOI.org (Crossref)*, https://doi.org/10.1146/annurev-publhealth-031914-122535.

<sup>&</sup>lt;sup>253</sup> The presence of a gun in a domestic violence situation increases the risk of homicide by 500%. A study of women in 67 California domestic violence shelters found that abusive intimate partners used handguns to harm, threaten, or scare 32.1% of study participants; long guns were used to harm, threaten, or scare 15.9% of participants. 39.1% reported that the abusive intimate partner owned a firearm during the relationship, almost twice the rate of gun ownership in California. Of participants in gun-owning households, 64.5% said a gun had been used against them. (National Coalition Against Domestic Violence)

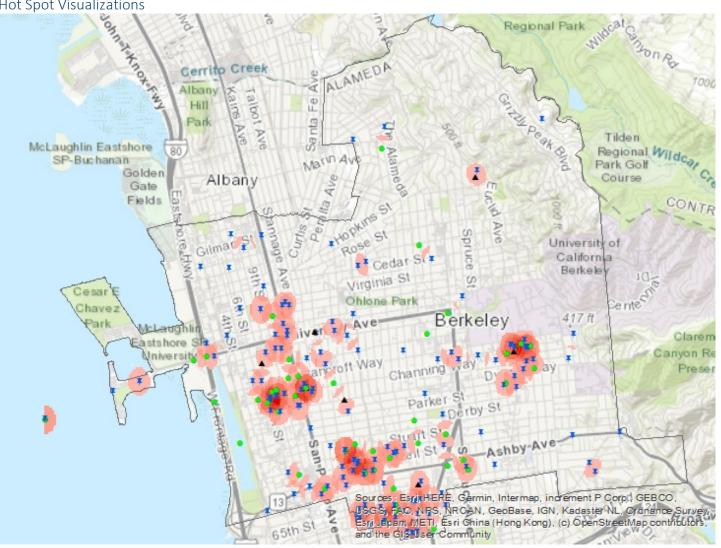
 <sup>&</sup>lt;sup>254</sup> Wintemute, Garen J. "The Epidemiology of Firearm Violence in the Twenty-First Century United States." *Annual Review of Public Health*, vol. 36, no. 1, Mar. 2015, pp. 5–19. *DOI.org (Crossref)*, https://doi.org/10.1146/annurev-publhealth-031914-122535.

<sup>&</sup>lt;sup>256</sup> Braga, A. A., Papachristos, A. V., & Hureau, D. M. (2010). The concentration and stability of gun violence at micro places in Boston, 1980–2008. *Journal of Quantitative Criminology*, 26(1), 33–53. https://doi.org/10.1007/s10940-009-9082-x

<sup>&</sup>lt;sup>257</sup> "EFSGV." Root Causes of Gun Violence, The Educational Fund to Stop Gun Violence, https://efsgv.org/. Accessed 12 Feb. 2023.

### Appendix C Visualizations

#### Hot Spot Visualizations

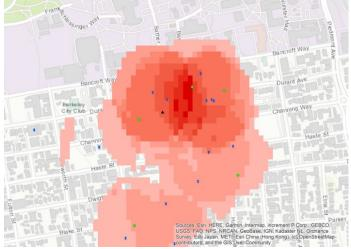




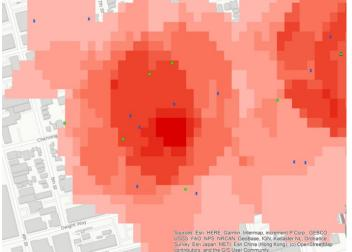
### Berkeley Public Policy The Goldman School



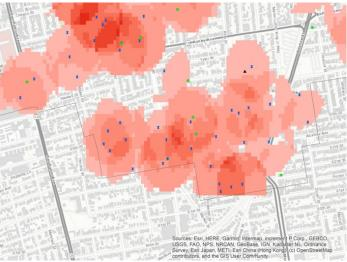
Acton Street & Russell Street



Durant Street & Sather Street



Channing Street & 8<sup>th</sup> Street



Harmon Street & Sacramento Street



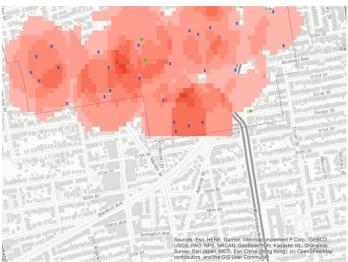
Channing Street & San Pablo Avenue



Oregon Street & Park Street (San Pablo Park)

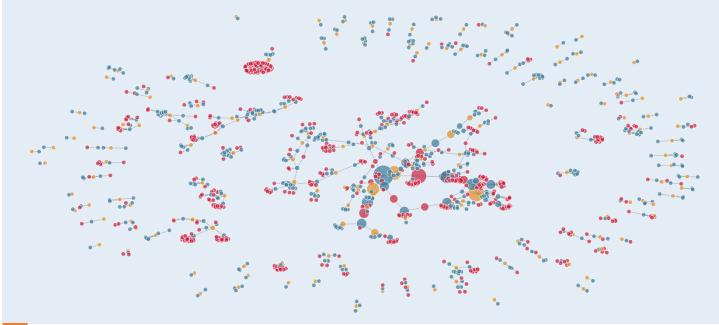


### Berkeley Public Policy The Goldman School



#### 63<sup>rd</sup> Street & King Street

#### Social Network Analysis Visualizations



#### People of Interest/Incidents

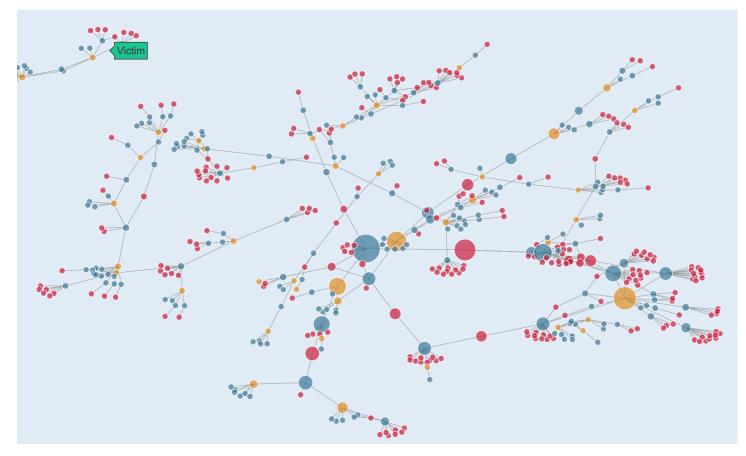
People (Suspects, victims, involved parties)

Shooting Events (shots fired, firearm assault/injury, firearm fatality)



Pag	e 1	42	of	151
i ug	<u> </u>		<b>•</b> ••	

# Berkeley Public Policy The Goldman School



Denser, More Concentrated Network within Larger Network



#### Appendix D Criteria Matrix

	Criteria						
Alternatives	Cost Effectiveness: Stays under \$1M	Effectiveness: Reduces shootings by 10% annually Weight = *3	Political Feasibility (DCM will accept change)	Likelihood of long- lasting effects	Preserves police legitimacy	Keeps fear of crime from rising	Preserves neighborhood cohesion and collective efficacy
Hot Spots Policing 7.5 + 2(4) +3 18.5/24 .77 ✓	Very confident in assessment N/A	Some confidence in assessment HIGH first year MEDIUM ongoing 2.5(3) 7.5	Some confidence in assessment MEDIUM 2	Some confidence in assessment MEDIUM 2	Some confidence in assessment MEDIUM 2	Very confident in assessment MEDIUM 2	Very confident in assessment HIGH 3
Problem-oriented Policing 6+2(2)+3(3) 19/24 .79 $\checkmark$	Very confident in assessment N/A	Some confidence in assessment MEDIUM 2 2(3) 6	Some confidence in assessment MEDIUM 2	Some confidence in this assessment HIGH 3	Some confidence in assessment HIGH 3	Some confidence in assessment MEDIUM 2	Some confidence in assessment HIGH 3
SNA and Focused Deterrence/Custom Notifications 9 + 2(5) 19/24 .79 ✓	Very confident in assessment N/A	Some confidence in assessment HIGH 3 3(3) 9	Very confident in assessment MEDIUM 2	Some confidence in assessment MEDIUM 2	Some confidence in assessment MEDIUM 2	Some confidence in assessment MEDIUM 2	Some confidence in assessment MEDIUM 2
SNA and Social Services 1(2) +3(4) 14/27 .52 Notably low, but goes with focused deterrence	Not confident in assessment LOW 1	Some confidence in assessment LOW 1 1(3) 3	Very confident in assessment HIGH 3	Some confidence in assessment LOW 1	Very confident in assessment HIGH 3	Very confident in assessment HIGH 3	Very confident in assessment HIGH 3
Removing Firearms from	Very confident in assessment	Very confident in assessment	Very confident	Very confident in assessment	Very confident	Very confident	Very confident in assessment

# Berkeley Public Policy The Goldman School

Homes of Domestic			in		in	in	
Abusers	HIGH 3	LOW	assessment	LOW	assessment	assessment	HIGH 3
3(6) + 1	3	1(3)	HIGH	1	HIGH	HIGH	5
19/27		3	3		3	3	
.70							
Street Outreach Teams	Some confidence in assessment	Some confidence in assessment	Very confident in	Some confidence in	Very confident in	Very confident in	Very confident in assessment
1+2+3(4)+6			assessment	assessment	assessment	assessment	
21/27	LOW	MEDIUM					HIGH
.78	1	2	HIGH	MEDIUM	HIGH	HIGH	3
.10		2(3)	3	2	3	3	
$\checkmark$		6					
Hospital-based	Very	Very	Very	Some	Very	Very	Very
Violence	confident in	confident in	confident	confidence	confident	confident	confident in
Intervention	assessment	assessment	in	in	in	in	assessment
	LOW		assessment	assessment	assessment	assessment	man
3(5) + 1(2)	LOW	LOW					HIGH
17/27	1	l	HIGH	LOW	HIGH	HIGH	3
.63		$\frac{1(3)}{3}$	3	1	3	3	
X already happening							



### References

- *A nonprofit for reducing gun violence in chicago*. (n.d.). Chicago CRED. Retrieved May 7, 2023, from https://www.chicagocred.org/
- AFRO, S. to the. (2021, September 8). *Op-ed: Tackling gun violence together*. AFRO American Newspapers. http://afro.com/op-ed-tackling-gun-violence-together/
- Blattman, C., Green, D. P., Ortega, D., & Tobón, S. (2021). Place-based interventions at scale: The direct and spillover effects of policing and city services on crime. *Journal of the European Economic Association*, 19(4), 2022–2051. https://doi.org/10.1093/jeea/jvab002
- Bowers, K. J. (2004). Prospective hot-spotting: The future of crime mapping? *British Journal of Criminology*, 44(5), 641–658. https://doi.org/10.1093/bjc/azh036
- Braga, A. A. (2008a). Problem-oriented policing and crime prevention (2nd ed). Willow Tree Press.
- Braga, A. A. (2008b). Pulling levers focused deterrence strategies and the prevention of gun homicide. *Journal of Criminal Justice*, *36*(4), 332–343. https://doi.org/10.1016/j.jcrimjus.2008.06.009
- Braga, A. A., & Cook, P. J. (2023). Policing gun violence: Strategic reforms for controlling our most pressing crime problem. Oxford University Press.
- Braga, A. A., Papachristos, A. V., & Hureau, D. M. (2010). The concentration and stability of gun violence at micro places in Boston, 1980–2008. *Journal of Quantitative Criminology*, 26(1), 33–53. https://doi.org/10.1007/s10940-009-9082-x
- Braga, A. A., Turchan, B. S., Papachristos, A. V., & Hureau, D. M. (2019). Hot spots policing and crime reduction: An update of an ongoing systematic review and meta-analysis. *Journal of Experimental Criminology*, 15(3), 289–311. https://doi.org/10.1007/s11292-019-09372-3
- Braga, A. A., & Weisburd, D. (2010). *Policing problem places: Crime hot spots and effective prevention*. Oxford University Press.
- Bureau, U. C. (n.d.). *County population totals and components of change: 2020-2022*. Census.Gov. Retrieved May 5, 2023, from https://www.census.gov/data/datasets/time-series/demo/popest/2020s-counties-total.html
- Butts, J. A., Roman, C. G., Bostwick, L., & Porter, J. R. (2015). Cure violence: A public health model to reduce gun violence. *Annual Review of Public Health*, 36(1), 39–53. https://doi.org/10.1146/annurev-publhealth-031914-122509
- *California*. (n.d.). Everytown Research & Policy. Retrieved April 8, 2023, from https://research.www.everytown.org/rankings/state/california/
- *California code, penal code—Pen § 18100.* (n.d.). Findlaw. Retrieved March 27, 2023, from https://codes.findlaw.com/ca/penal-code/pen-sect-18100/



Page 146 of 151

- Campbell, J. C., Webster, D., Koziol-McLain, J., Block, C., Campbell, D., Curry, M. A., Gary, F., Glass, N., McFarlane, J., Sachs, C., Sharps, P., Ulrich, Y., Wilt, S. A., Manganello, J., Xu, X., Schollenberger, J., Frye, V., & Laughon, K. (2003). Risk factors for femicide in abusive relationships: Results from a multisite case control study. *American Journal of Public Health*, *93*(7), 1089–1097. https://doi.org/10.2105/AJPH.93.7.1089
- *Ch. 13.72 Discharge of Firearms.* (n.d.). Berkeley Municipal Code. Retrieved April 8, 2023, from https://berkeley.municipal.codes/BMC/13.72
- Ch. 13.73.010 Non-Serialized Firearms . (n.d.). Berkeley Municipal Code: PROHIBITION OF POSSESSION OR SALE OF NON-SERIALIZED, UNFINISHED FIREARM FRAMES OR RECEIVERS AND NON-SERIALIZED FIREARMS. Retrieved April 17, 2023, from https://berkeley.municipal.codes/BMC/13.73.010
- Chief Eliot Isaac, Lt. Matthew Hammer M.S., Blake Christenson M.A., & Dr. Tamara D. Madensen. (2017). *P.I.V.O.T. Place Based Investigations of Violent Offender Territories* (Herman Goldstein Award Submission). Cincinnatti Police Department.
- CNN, T. S. (n.d.). Latest Supreme Court-related ruling overturning gun regulations worries domestic violence survivor advocates. CNN. Retrieved March 7, 2023, from https://www.cnn.com/2023/02/12/politics/domestic-abuse-guns-5th-circuit-supreme-court/index.html
- Considering the place of streetwork in violence interventions. (n.d.). *National Network for Safe Communities* (*NNSC*). Retrieved March 31, 2023, from https://nnscommunities.org/guides/considering-the-place-of-streetwork-in-violence-interventions/
- *Current trends*. (n.d.). Retrieved March 7, 2023, from https://bpd-transparency-initiative-berkeleypd.hub.arcgis.com/pages/current-trends
- Decker, H. C., Hubner, G., Nwabuo, A., Johnson, L., Texada, M., Marquez, R., Orellana, J., Henderson, T., Dicker, R., Plevin, R. E., & Juillard, C. (2020). "You don't want anyone who hasn't been through anything telling you what to do, because how do they know?": Qualitative analysis of case managers in a hospitalbased violence intervention program. *PLOS ONE*, 15(6), e0234608. https://doi.org/10.1371/journal.pone.0234608
- Decker, S. H., Pyrooz, D. C., & Moule, R. K. (2014). Disengagement from gangs as role transitions. *Journal of Research on Adolescence*, 24(2), 268–283. https://doi.org/10.1111/jora.12074
- Domestic violence & firearms in California. (n.d.). *Giffords*. Retrieved April 9, 2023, from https://giffords.org/lawcenter/state-laws/domestic-violence-and-firearms-in-california/
- Domestic violence restraining orders and gun violence restraining orders. (2022a, September 20). State of California Department of Justice Office of the Attorney General. https://oag.ca.gov/ogvp/gvro-dvro
- *Domestic violence restraining orders and gun violence restraining orders*. (2022b, September 20). State of California Department of Justice Office of the Attorney General. https://oag.ca.gov/ogvp/gvro-dvro
- Eck, J. (1993). Criminal Justice Abstracts. Problem Solving Quarterly: A Police Executive Research Forum Publication Reporting on Innovative Approaches to Policing, 6(3), 1–2.
- Eck, J. (2023, March 24). Professor of Criminal Justice at the University of Cincinnati [Zoom].



Page 147 of 151

- Eck, J. E., & Spelman, W. (1987a). *Problem-solving: Problem-oriented policing in Newport News*. U.S. Dept. of Justice, National Institute of Justice.
- Eck, J. E., & Spelman, W. (1987b). Who ya gonna call? The police as problem-busters. *Crime & Delinquency*, *33*(1), 31–52. https://doi.org/10.1177/0011128787033001003
- EFSGV. (n.d.). Root causes of gun violence [Nonprofit]. Root Causes of Gun Violence. https://efsgv.org/
- Elvir, J. (2023, March 22). Community Relations Manager Champaign, Illinois Blueprint Program [Zoom].
- Engel, R. S., & Whalen, J. L. (2010). Police–academic partnerships: Ending the dialogue of the deaf, the Cincinnati experience. *Police Practice and Research*, 11(2), 105–116. https://doi.org/10.1080/15614261003590803
- Fleming, J. (2010). Learning to work together: Police and academics. *Policing*, 4(2), 139–145. https://doi.org/10.1093/police/paq002
- Goldstein, H. (1979). Improving policing: A problem-oriented approach. *Crime & Delinquency*, 25(2), 236–258. https://doi.org/10.1177/001112877902500207
- Gorman, E., Coles, Z., Baker, N., Tufariello, A., Edemba, D., Ordonez, M., Walling, P., Livingston, D. H., & Bonne, S. (2022). Beyond recidivism: Hospital-based violence intervention and early health and social outcomes. *Journal of the American College of Surgeons*, 235(6), 927–939. https://doi.org/10.1097/XCS.00000000000000409
- Green, B., Horel, T., & Papachristos, A. V. (2017). Modeling contagion through social networks to explain and predict gunshot violence in Chicago, 2006 to 2014. *JAMA Internal Medicine*, *177*(3), 326. https://doi.org/10.1001/jamainternmed.2016.8245
- *Gun violence prevention and response*. (n.d.). City of Champaign. Retrieved May 4, 2023, from https://champaignil.gov/police/resources/gun-violence-prevention-and-response/
- *High-Crime Areas ("Hot spots").* (n.d.). https://www.evidence-basedpolicing.org/hot-spotpatrols/#:~:text=The%20Koper%20Principle%20states%20that,in%20conjunction%20with%20other%20st rategies.
- Hinkle, J. C., Weisburd, D., Telep, C. W., & Petersen, K. (2021). Problem-oriented policing for reducing crime and disorder: An updated systematic review and meta-analysis. *CrimRxiv*. https://doi.org/10.21428/cb6ab371.5277ad69
- Hovell, M. F., Seid, A. G., & Liles, S. (2006). Evaluation of a police and social services domestic violence program: Empirical evidence needed to inform public health policies. *Violence Against Women*, 12(2), 137–159. https://doi.org/10.1177/1077801205277723
- Intervention. (n.d.). Youth ALIVE! Retrieved March 28, 2023, from https://www.youthalive.org/caught-in-thecrossfire/
- Juillard, C., Cooperman, L., Allen, I., Pirracchio, R., Henderson, T., Marquez, R., Orellana, J., Texada, M., & Dicker, R. A. (2016). A decade of hospital-based violence intervention: Benefits and shortcomings. *Journal of Trauma and Acute Care Surgery*, 81(6), 1156–1161. https://doi.org/10.1097/TA.00000000001261



Page 148 of 151

- Kadushin, C. (2012). Understanding social networks: Theories, concepts, and findings. Oxford University Press.
- Kasper, R. E., Green, J., Damle, R. N., Aidlen, J., Nazarey, P., Manno, M., Borer, E., & Hirsh, M. P. (2017). And the survey said.... Evaluating rationale for participation in gun buybacks as a tool to encourage higher yields. *Journal of Pediatric Surgery*, 52(2), 354–359. https://doi.org/10.1016/j.jpedsurg.2016.08.009
- Kennedy, D. M., & Friedrich, M. A. (2014). Custom Notifications: Individualized Communication in the Group Violence Intervention. U.S. Department of Justice COPS Community Oriented Policing Services. https://nnscommunities.org/wp-content/uploads/2017/10/GVI\_Custom\_Notifications\_Guide.pdf
- Kennedy, David M., Braga, Anthony A., & Piehl, Anne M. (2004). *Reducing gun violence the boston gun project's operation ceasefire*. Diane Pub Co.
- Koper, C. S. (1995). Just enough police presence: Reducing crime and disorderly behavior by optimizing patrol time in crime hot spots. *Justice Quarterly*, *12*(4), 649–672. https://doi.org/10.1080/07418829500096231
- Koper, C. S., Egge, S. J., & Lum, C. (2015). Institutionalizing place-based approaches: Opening 'cases' on gun crime hot spots. *Policing*, *9*(3), 242–254. https://doi.org/10.1093/police/pav023
- Koper, C. S., Lum, C., Wu, X., & Hegarty, T. (2021). The long-term and system-level impacts of institutionalizing hot spot policing in a small city. *Policing: A Journal of Policy and Practice*, 15(2), 1110– 1128. https://doi.org/10.1093/police/paaa096
- Koper, C. S., & Mayo-Wilson, E. (2012). Police strategies to reduce illegal possession and carrying of firearms: Effects on gun crime. *Campbell Systematic Reviews*, 8(1), 1–53. https://doi.org/10.4073/csr.2012.11
- Koper, C. S., Woods, D. J., & Kubu, B. E. (2013). Gun violence prevention practices among local police in the United States. *Policing: An International Journal of Police Strategies & Management*, 36(3), 577–603. https://doi.org/10.1108/PIJPSM-06-2012-0052
- Kristof, N. (2023, January 24). Opinion | a smarter way to reduce gun deaths. *The New York Times*. https://www.nytimes.com/2023/01/24/opinion/gun-death-health.html
- Levin, A. (2016). Public health approach said to be best way to reduce gun violence. *Psychiatric News*, 51(1), 1–1. https://doi.org/10.1176/appi.pn.2016.1a10
- McGee, Z. T., Logan, K., Samuel, J., & Nunn, T. (2017). A multivariate analysis of gun violence among urban youth: The impact of direct victimization, indirect victimization, and victimization among peers. *Cogent Social Sciences*, *3*(1), 1328772. https://doi.org/10.1080/23311886.2017.1328772
- Metcalfe, C., & Pickett, J. T. (2018). The extent and correlates of public support for deterrence reforms and hot spots policing: Deterrence reforms and hot spots policing. *Law & Society Review*, *52*(2), 471–502. https://doi.org/10.1111/lasr.12327
- *Monitoring offenders on conditional release*. (2016, January 1). ASU Center for Problem-Oriented Policing. https://popcenter.asu.edu/content/monitoring-offenders-conditional-release
- Nagin, D. S., & Sampson, R. J. (2019). The real gold standard: Measuring counterfactual worlds that matter most to social science and policy. *Annual Review of Criminology*, 2(1), 123–145. https://doi.org/10.1146/annurev-criminol-011518-024838



- Nunn, S., Quinet, K., Rowe, K., & Christ, D. (2006). Interdiction day: Covert surveillance operations, drugs, and serious crime in an inner-city neighborhood. *Police Quarterly*, 9(1), 73–99. https://doi.org/10.1177/1098611105274467
- O'Brien, J. (2019, June 20). Dinner honors clients, highland social workers. *Youth ALIVE!* https://www.youthalive.org/dinner-honors-clients-highland-social-workers/
- *Op-ed: What we know (And don't know) about street outreach and gun violence prevention.* (2021, October 25). Chicago Tribune. https://www.chicagotribune.com/opinion/commentary/ct-opinion-chicago-gun-violence-street-outreach-20211025-6pylamxs5jazhhyya3x3nb3eya-story.html
- Papachristos, A. (2023, March 9). Professor of Sociology and Faculty Fellow at Northwestern's Institute for Policy Research [Zoom].
- Papachristos, A. V., Braga, A. A., & Hureau, D. M. (2012). Social networks and the risk of gunshot injury. *Journal of Urban Health*, 89(6), 992–1003. https://doi.org/10.1007/s11524-012-9703-9
- Papachristos, A. V., Braga, A. A., Piza, E., & Grossman, L. S. (2015). The company you keep? The spillover effects of gang membership on individual gunshot victimization in a co-offending network: gang membership, networks, & victimization. *Criminology*, 53(4), 624–649. https://doi.org/10.1111/1745-9125.12091
- Papachristos, A. V., Wildeman, C., & Roberto, E. (2015). Tragic, but not random: The social contagion of nonfatal gunshot injuries. *Social Science & Medicine*, 125, 139–150. https://doi.org/10.1016/j.socscimed.2014.01.056
- Pino, E. C., Fontin, F., James, T. L., & Dugan, E. (2021). Boston violence intervention advocacy program: Challenges and opportunities for client engagement and goal achievement. *Academic Emergency Medicine*, 28(3), 281–291. https://doi.org/10.1111/acem.14162
- *Project safe neighborhoods (Lowell, Massachusetts).* (n.d.). National Gang Center. Retrieved May 5, 2023, from https://nationalgangcenter.ojp.gov/spt/Programs/3588
- Ruderman, W. (2013, March 3). To Stem Juvenile Robbers, Police Trail Youth Before the Crime. *New York Times*.
- Saving lives: Ten essential actions can take to reduce violence now. (2022, January 12). *Council on Criminal Justice*. https://counciloncj.org/10-essential-actions/
- Sherman, L. W., & Weisburd, D. (1995). General deterrent effects of police patrol in crime "hot spots": A randomized, controlled trial. *Justice Quarterly*, *12*(4), 625–648. https://doi.org/10.1080/07418829500096221
- Skogan, W. G., & Frydl, K. (2004). *Fairness and effectiveness in policing: The evidence*. National Academies Press.
- Smith, E. (2023, January 25). *California has some of the strictest gun laws in the country. Here's what we know about the guns used in this week's deadly attacks*. CNN. https://www.cnn.com/2023/01/25/us/california-shootings-guns-wwk/index.html
- Step 14: Use the CHEERS test when defining problems. (2016, September 27). ASU Center for Problem-Oriented Policing. https://popcenter.asu.edu/content/step-14-use-cheers-test-when-defining-problems



Page 150 of 151



- Swanson, J. W., McGinty, E. E., Fazel, S., & Mays, V. M. (2015). Mental illness and reduction of gun violence and suicide: Bringing epidemiologic research to policy. *Annals of Epidemiology*, 25(5), 366–376. https://doi.org/10.1016/j.annepidem.2014.03.004
- Telep, C. (2023, April 11). Associate Professor & Associate Director of the School of Criminology & Criminal Justice at Arizona State University [Email].
- These Bay Area metro areas saw thousands of households move away from 2018 to 2022, data shows. (2023, February 17). ABC7 San Francisco. https://abc7news.com/california-population-drop-ca-exodus-san-francisco-oakland/12827172/
- Tracy, M., Braga, A. A., & Papachristos, A. V. (2016). The transmission of gun and other weapon-involved violence within social networks. *Epidemiologic Reviews*, mxv009. https://doi.org/10.1093/epirev/mxv009
- *U. S. Census bureau quickfacts: Berkeley city, california.* (n.d.-a). Retrieved May 4, 2023, from https://www.census.gov/quickfacts/berkeleycitycalifornia
- *U. S. Census bureau quickfacts: Worcester city, massachusetts.* (n.d.-b). Retrieved April 19, 2023, from https://www.census.gov/quickfacts/worcestercitymassachusetts
- Violano, P., Driscoll, C., Chaudhary, N. K., Schuster, K. M., Davis, K. A., Borer, E., Winters, J. K., & Hirsh, M. P. (2014). Gun buyback programs: A venue to eliminate unwanted guns in the community. *Journal of Trauma and Acute Care Surgery*, 77(3), S46–S50. https://doi.org/10.1097/TA.00000000000319
- Warr, M. (2002). Companions in crime: The social aspects of criminal conduct. Cambridge University Press.
- Wasserman, S., & Faust, K. (1994). Social network analysis: Methods and applications. Cambridge University Press.
- Weisburd, D. (2015). The law of crime concentration and the criminology of place\*: The law of crime concentration. *Criminology*, *53*(2), 133–157. https://doi.org/10.1111/1745-9125.12070
- Weisburd, D. (2023, April 11). Distinguished Professor at George Mason University [Email].
- Weisburd, D., Bushway, S., Lum, C., & Yang, S.-M. (2004). Trajectories of crime at places: A longitudinal study of street segments in the city of Seattle\*. *Criminology*, 42(2), 283–322. https://doi.org/10.1111/j.1745-9125.2004.tb00521.x
- Weisburd, D., Groff, E. R., & Yang, S.-M. (2014). The importance of both opportunity and social disorganization theory in a future research agenda to advance criminological theory and crime prevention at places. *Journal of Research in Crime and Delinquency*, 51(4), 499–508. https://doi.org/10.1177/0022427814530404
- Weisburd, D., Hinkle, J. C., Famega, C., & Ready, J. (2011). The possible "backfire" effects of hot spots policing: An experimental assessment of impacts on legitimacy, fear and collective efficacy. *Journal of Experimental Criminology*, 7(4), 297–320. https://doi.org/10.1007/s11292-011-9130-z
- Weisburd, D., & Telep, C. W. (2014). Hot spots policing: What we know and what we need to know. *Journal of Contemporary Criminal Justice*, *30*(2), 200–220. https://doi.org/10.1177/1043986214525083
- Weisburd, D., Wyckoff, L. A., Ready, J., Eck, J. E., Hinkle, J. C., & Gajewski, F. (2006). Does crime just move around the corner? A controlled study of spatial displacement and diffusion of crime control benefits. *Criminology*, 44(3), 549–592. https://doi.org/10.1111/j.1745-9125.2006.00057.x



- Wilson, G. L. K., James Q. (1982, March 1). *Broken windows*. The Atlantic. https://www.theatlantic.com/magazine/archive/1982/03/broken-windows/304465/
- Wintemute, G. J. (2015). The epidemiology of firearm violence in the twenty-first century united states. *Annual Review of Public Health*, *36*(1), 5–19. https://doi.org/10.1146/annurev-publhealth-031914-122535
- Wraparound project. (n.d.). Retrieved May 5, 2023, from https://wraparound.ucsf.edu/
- Zeoli, A. M., McCourt, A., Buggs, S., Frattaroli, S., Lilley, D., & Webster, D. W. (2018). Retracted: Analysis of the strength of legal firearms restrictions for perpetrators of domestic violence and their associations with intimate partner homicide. *American Journal of Epidemiology*, 187(7), 1449–1455. https://doi.org/10.1093/aje/kwx362
- Zeoli, A. M., Pizarro, J. M., Grady, S. C., & Melde, C. (2014). Homicide as infectious disease: Using public health methods to investigate the diffusion of homicide. *Justice Quarterly*, 31(3), 609–632. https://doi.org/10.1080/07418825.2012.732100

