
Berkeley Health Status Update

Anju Goel, MD, MPH

February 27, 2024



Interim Health Officer

September 2023 – March 2025

Previous experience:

- City, County & Federal
- Assistant, Deputy & Health Officer



Overview

In the summer of 2023, the City of Berkeley Health, Housing and Community Services (HHCS) Division engaged JSI Research and Training Institute (JSI) to conduct a Community Health Assessment (CHA) and create a Community Health Improvement Plan (CHIP) over the course of two years.

Our first step in this process was to conduct a Landscape Scan to develop a baseline understanding across four key areas.

1

Health status of residents of Berkeley including health condition, social determinants of health, and demographic & geographic patterns.

2

Staff capacity of organizations and agencies inside and outside government to work independently and collectively to address priority health and safety concerns.

3

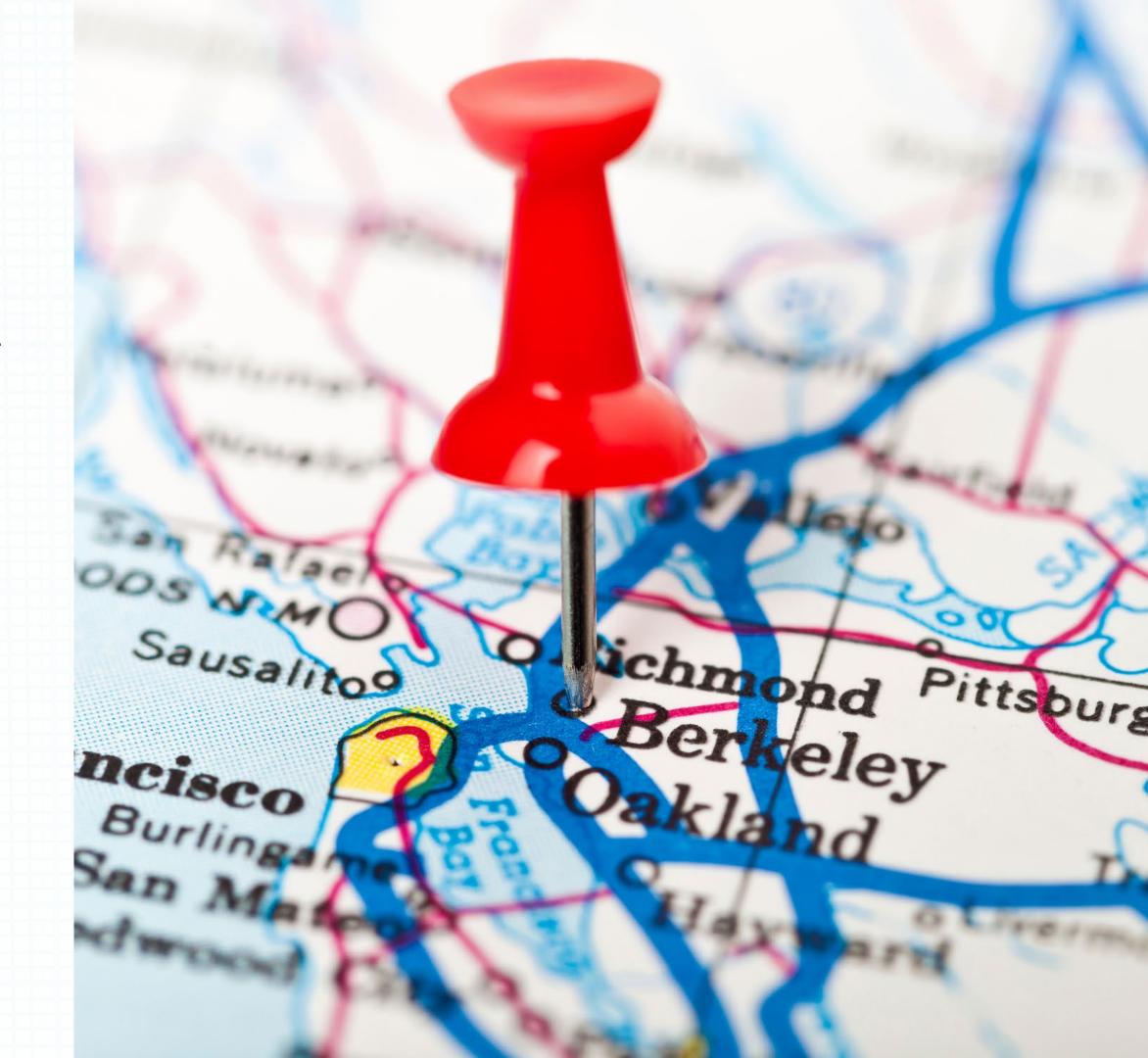
Resources available to address priority health and safety concerns.

4

Community leaders, both those with organizational standing and those with lived experience.

Our Process

- Key informant interviews (n=15)*
- Document review (n=20)*
- Quantitative data review and synthesis



Overview

Taken as a whole, Berkeley is doing well in terms of health and wellness. But inequities and disparities exist and have intensified as a result of the pandemic.

downstream upstream

Framework

Health Outcomes

Disease & mortality

 Berkeley presents geographic and racial & ethnic disparities

Living Conditions

Physical & economic environments

Living
environments are
key drivers of
disparities and
inequities

Institutional Factors

Government & non-profits

 Organizations and staff that serve marginalized populations need more support

Initial Findings

Key Achievements

- Measure O (2018): \$135M for affordable housing
- Measure P (2018): \$10M for homeless services
- Project Homekey Awards (2020 and 2022): 80 permanent affordable housing units
- Affordable housing preference policy (2023)
- Heart to Heart Program in South Berkeley
- Food pantries in South & West Berkeley

Health Outcomes

Disease & Mortality



Life Expectancy & Overall Health

*	Geography		2020 Fair or Poor General Health Among Adults	•			
	Berkeley, CA	82.8	10.1%				
	Alameda County, CA	80.9	12%				
	California	80.3	15.4%				
	United States of America	78.8	14.5%				
Sources: CDC BRFSS PLACES 2020; CDC NCHS USALEEP 2010-2015							

Berkeley is doing quite well in overall health outcomes, especially compared to Alameda County, California, and the United States.

Chronic Disease

•	Geography	2019 High Blood Pressure Among Adults		2019 Diagnosed Diabetes Among Adults	\$	
	Berkeley, CA	22.1%		6.3%		
	Alameda County, CA	25.7%		9.3%		
	California	26.7%		9.8%		
	United States of America	32.6%		11%		
Sources: CDC BRFSS PLACES 2019						

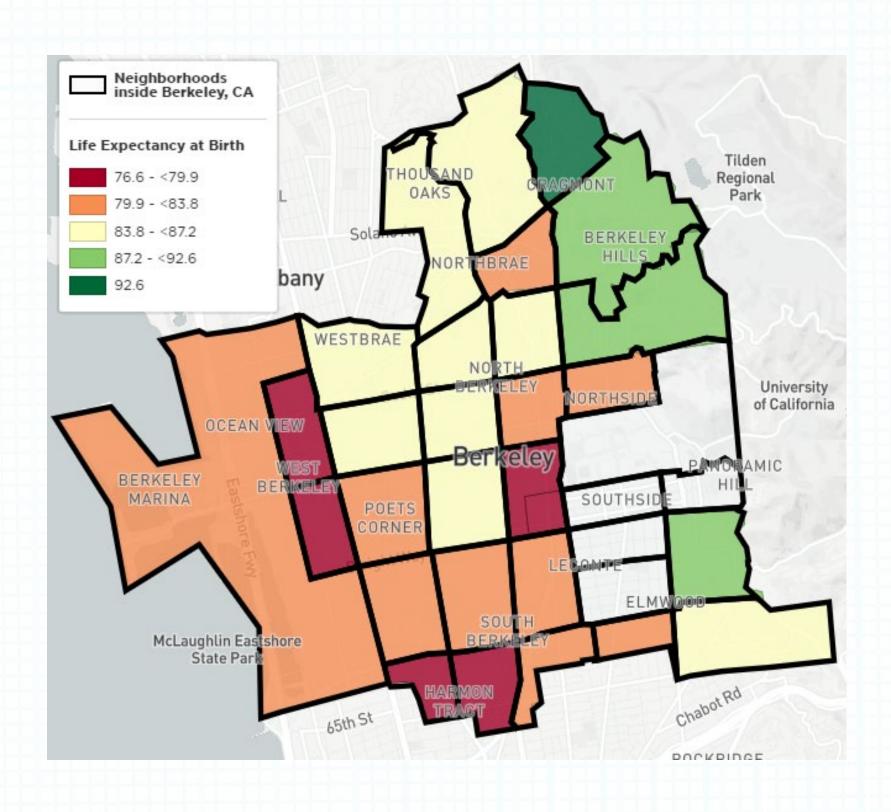
Rates of chronic disease are lower compared with the county, state, and country.

Health Outcomes

Inequities & Disparities



Life Expectancy



Life expectancy in Berkeley varies dramatically by place.

There is a **16** year difference in life expectancy between the northern most census tract in the Berkeley Hills-Cragmont neighborhood (93 years), and the southern most census tract in the South Berkeley-Lorin neighborhood (77 years).

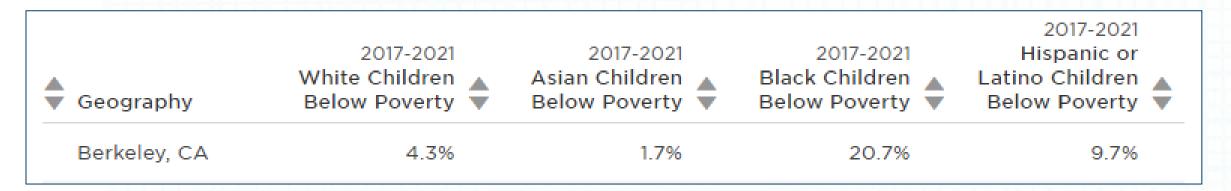
Living Conditions

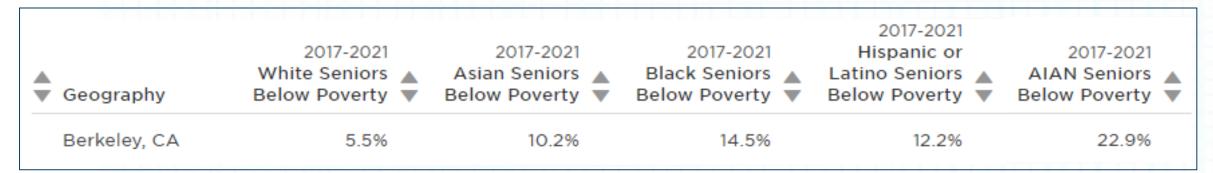
Economic & Physical Environments



Economic Environment

Poverty





^{**}the AIAN senior community is fewer than 10 individuals.

Source: US Census Bureau ACS 5-year 2017-2021

The poverty rate for **children** (<18 years) and **seniors** (65+ years) varies significantly by race.

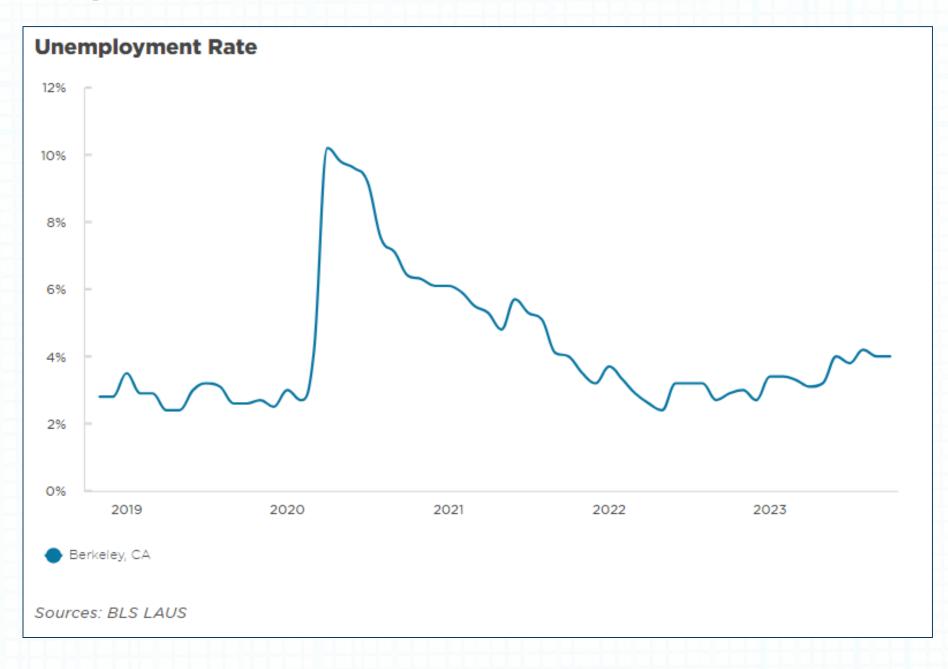
Other marginalized groups (i.e. trans-identified individuals) have been cited by interviewees as experiencing high rates of poverty as well.

"67% of our participants are below the poverty line; 49-48% are trans identified or under the trans umbrella, which is a huge change from a decade ago."

-Nonprofit leader

Economic Environment - Unemployment

Impact of COVID-19 Pandemic



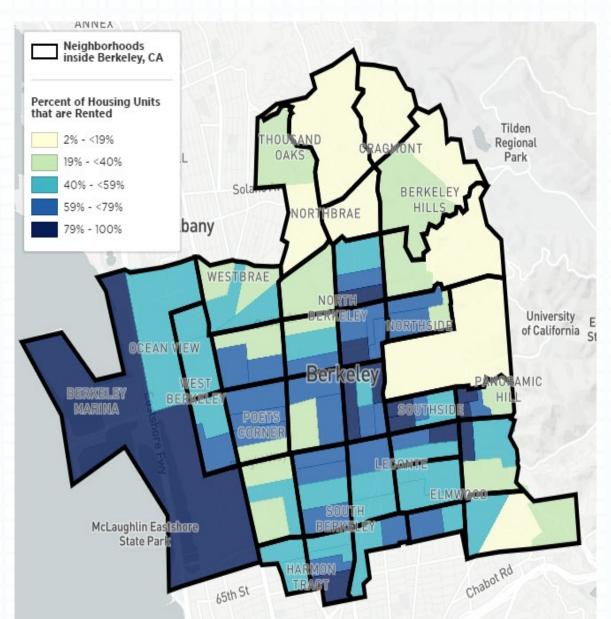
COVID had a dramatic impact on the city's economic wellbeing, a fact most plainly demonstrated by the sharp rise in unemployment. Recovery from this on-going and system-wide shock has been slow, and the city's unemployment rate remains above prepandemic level.

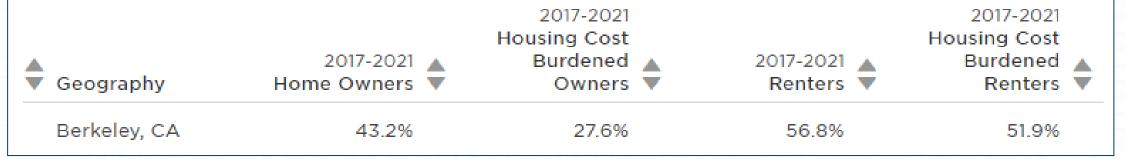
Physical & Economic Environments

Housing Access and Affordability

Homelessness and housing affordability were at the forefront of many interviewee's minds. There is a multi-faceted impact of one's housing situation on overall health. Interviewees referenced a lack of affordable, ADA compliant housing options. Berkeley has also seen an alarming 50% decline in its

population of Black residents since 1990.





Source: US Census Bureau ACS 5-year 2017-2021

"The housing thing is huge... We know people who definitely were houseless during the pandemic... just struggling... We lost a lot of really wonderful artists during that time."

-Nonprofit leader

Institutional Factors

Government & Non-profits



Resources: Staff, Funding & Infrastructure

- There is broad consensus across leaders inside and outside of government that existing capacity of CBOs and city agencies is insufficient.
- City leaders cited struggles of being a small LHJ with relatively little funding compared to county public health departments; staff shortages; and siloing of departments.
- CBOs cited low funding levels, lack of staff, and infrastructure challenges.

"We don't have capacity for so much because we have to struggle so hard for our funding."

- Nonprofit leader

"We have a very vast reporting responsibility, because we're funded by about 15 different grants and contracts. So we have a very vast reporting structure that is necessitated by this very complex budget that we work with."

-Nonprofit leader

Berkeley Wellness Blueprint

Next Steps

Community Health Assessment (CHA) | February - September 2024

- Community Steering Committee
 - 10 people with diversity in geography, race/identity, gender, age, lived experience, and skills/expertise
 - Meet 1-2x/month, kick off meeting February 29

Community Health Improvement Plan (CHIP) | September 2024 - May 2025

Develop and implement strategies to address high priority health issues

Appendix A: Key Informant Interviewees

- Amy Davidson, Deputy Director, HHCS
- Lisa Warhuus, Director, HHCS
- Janice Chin, Division Manager, Public Health Division, HHCS
- Karen Klatt, Mental Health Services Act Coordinator, Berkeley Mental Health
- Jeff Buell, Mental Health Division Manager, Berkeley Mental Health
- Tanya Bustamante, Aging Services Manager, HHCS
- Coco Auerswald, Professor of Community Health Sciences, UC Berkeley
- Lasara Firefox Allen, Executive Director, The Pacific Center
- Natalia Neira, Executive Director, La Peña Cultural Center
- Brenda Goldstein, Chief of Integrated Services, Lifelong Medical (FQHC)
- Tse-Sung Wu, President, Berkeley PTA Council
- Wilhelmenia Wilson, Executive Director, Healthy Black Families
- Rich Woolbert, Deputy Executive Director, Easy Does It
- Mirna Cervantes, Executive Director, Multicultural Institute
- Kimi Watkins-Tartt, Director, Alameda County Public Health Department

Appendix B: Document Review

- Berkeley 2018 Health Status Summary Report
- HHCS website
- Berkeley MHSA FY24-26 Three Year Plan
- City of Berkeley Adopted Budget FY 2023 & 2024
- 2023-2031 Berkeley Housing Element
- Alameda County CHA 2022-25
- Staff Shortages: City Services Constrained by Staff Retention Challenges and Delayed Hiring
- Budget Referral: Funds to Study Berkeley's Affordable and Social Housing Needs and Programmatic and Funding Opportunities
- Fulfilling the Promise of Berkeley's Reimagining Public Safety Initiative: Recommendations for a Comprehensive, Phased Approach
- Kaiser Oakland 2019 Community Health Needs Assessment
- Kaiser Oakland 2022 Community Health Needs Assessment
- Alta Bates 2022 Community Health Needs Assessment
- Policy & Funding, Alameda County CoC
- 2022 Alameda County PIT Count
- Direct Services | City of Berkeley
- The City of Berkeley Employer of Choice Initiative
- Berkeley 2022 Point In Time Count
- Age Friendly Executive Summary
- Homeless Solutions in AC Plans and Reports